
LET ALBUQUERQUE

CHANGE YOUR PERSPECTIVE





THE SOUTHWEST'S PREMIER MEETING FACILITY

Planning an event at the Albuquerque Convention Center is a decision to embolden attendees with a panoramic view that inspires fresh perspectives and new ideas – the Albuquerque Convention Center is uniquely unconventional.

The Albuquerque Convention Center is a flexible, multipurpose event center located in the heart of a vibrant downtown between the Sandia Mountains and the Rio Grande.

With over 270,000 sq. ft. of meeting and exhibit space, the convention center comprises two complexes housed under one roof– making it the ideal facility to host your next meeting, tradeshow, convention, banquet or concert. The professional event staff is at your service to ensure that your event runs smoothly.

SMG, the world leader of public facility management, proudly provides food and beverage services exclusively for the Albuquerque Convention Center and its Kiva Auditorium. SMG's food and beverage expertise extends from elegantly catered events for up to 6,000 guests to thematic portable food carts and permanent concession stands designed to create a memorable experience for visitors.

Alliance Audio Visual is the preferred in-house audio visual provider at the convention center and has received rave reviews from local and national hotel management groups, corporations and professional organizations.

Just minutes away from the Albuquerque International Sunport and within steps of many hotels and restaurants, the Albuquerque Convention Center is the Southwest's premier meeting facility.





ALBUQUERQUE

CONTACT: Meet@VisitABQ.org 800.733.9918

ALBUQUERQUE CONVENTION CENTER



>>> MEET THE NEW ALBUQUERQUE CONVENTION CENTER

A major destination hospitality investment boasting a \$25 million update to the SMG-managed Albuquerque Convention Center where you'll find state-of-the-art facilities, equipment and top-of-the-line service. This beautifully designed complex represents the unique splendor and architecture of the region.

Upgrades Include:

- New territorial-style portal façade
- Massive windows with panoramic views
- Impressive three-story fireplace in the West Building Lower Level atrium
- New ballroom outdoor entertainment balcony
- A complete renovation of West Building Upper Level ballrooms
- Installation of a new service corridor and service elevator for the ballrooms
- West Building Lower Level kitchen renovation including food service equipment
- Exhibit hall refresh with new airwalls







VISITABQ.ORG/MEET

(f) (9) (10) (10)

@MeetABQ

ALBUQUERQUE

. VISIT.

CONTACT: Meet@VisitABQ.org 800.733.9918

ALBUQUERQUE CONVENTION CENTER FLOOR PLAN

UPPER LEVEL

WEST BUILDING

Kiva Auditorium

- » Box Office 🔊
- » Concessions M
- » Kiva Boardroom

Ballroom A, B, C

» Buena Vista Balcony Overlooks Civic Plaza

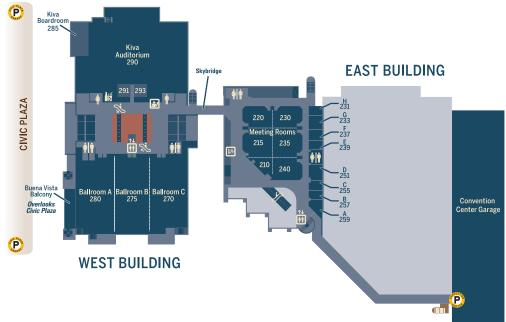
Skybridge to East Building

EAST BUILDING

Meeting Room 210-240

Suite A-H

Convention Center Parking (P)



MAIN LEVEL

WEST BUILDING

Hall 3 & 4

Guest Services (1)

Civic Plaza Outdoor Event Space

2nd Street Entrance

EAST BUILDING

Hall 1 & 2

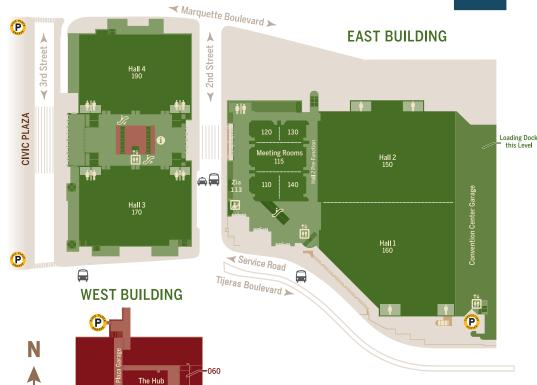
Meeting Room 110-140

Zia Lounge 113

Box Office 🔊

2nd Street Entrance

Tijeras Boulevard Entrance



LOWER LEVEL

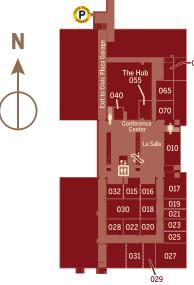
WEST BUILDING

Conference Center The Hub 055

La Sala (Lounge)

Civic Plaza Parking (P)





WEST BUILDING

LEGEND

■ Box Office

Parking

Concessions

A Pick-up & Drop-off

Ť

Elevator

Restroom

Six Escalator

Vending

Guest Services

👆 All areas of the Albuquerque Convention Center are accessible to people with mobility impairments.

MEETING ROOM INFORMATION AND FEATURES

Convertible									
## A miles from the carpoot Section Sectio	ROOM # AND ROOM NAME								
Section Property		SQUARE FEET	SIZE(FT)				10'X10' BOOTHS		Downtown Albuquerque
The property	LIBBER LEVEL MEETING BOOM	C CURRORT DO	OMC DALLDOOM						
1972 Size May 2,740 47 50 242 16	•				1				e hotel rooms located within
20 The Processor 20 1									trained professionals
220 Brozos								 An on-site preferred audi 	o-visual provider
2.30 Mexila									
235 Medical - 9,240 42 × 60 243 109 100 100 100 100 100 100 100 100 100		,							
Combined = 10,192									services
Vertable public areas Vert									
### 13 Falson Offices ### 14 Falson Offices			70 X 104	774	400	400			es adjacent to ACC
Fig. 12 Fig. 2	EAST SUPPORT ROOMS Ceiling Heigh	nt 9'10"							of exhibit space
State Company Compan		F. (0	00 00	40	20	20		(including 106,200 clear-s	
Sale Dec 600 20 x 23 30 20 40 40 60 50 50 40 60 50 50 40 60 50 50 40 60 50 50 60 60 50 50 60 6									
Solute D		300	20 X 13	20	10	20			om and balcony
Initial mediang room subup at no charge since Hifters Exertion 24 Triongle	Suite D								
### ### ### ### ### ### ### ### ### ##									
WEST BALLROOMS Calling (right 1571*) UPPRS WEST LOBBY 3,400 50, FT BURIA VISTA BALCONY: 1,774 50, FT, 21794				30	20	40			
Saltoom APalacony			-					Booking and management	nt of Civic Plaza events
Balloroom B Balloroom C 12,346 84 x 147 300 300 302 320 Combined Balloroom S 31,164 211x147 2,400 1,360 1,910 WEST KNA MDIROBINIM Aley depens seeing for 2300 285 Kna Boardroom (Crodertz, LCI) 297 Pima Pres Broom 30 19 x 20 40 24 30 293 Maya Conference Room 532 19 x 28 40 32 40 MANN LEVEL Mettined Room 532 19 x 28 40 32 40 MANN LEVEL Mettined Room 532 19 x 28 40 32 40 MANN LEVEL Mettined Room 5 532 19 x 28 40 32 40 MANN LEVEL Mettined Room 5 532 19 x 28 40 32 40 MANN LEVEL Mettined Room 5 532 19 x 28 40 32 40 MANN LEVEL Mettined Room 5 543 19 x 28 40 32 40 MANN LEVEL Mettined Room 5 543 19 x 28 40 40 32 40 MANN LEVEL Mettined Room 5 543 19 x 28 40 40 32 40 MANN LEVEL Mettined Room 5 543 19 x 28 40 MANN LEVEL Mettined Room 5 543 19 x 28 40 MANN LEVEL Mettined Room 5 543 19 x 28 40 MANN LEVEL Mettined Room 5 543 19 x 28 40 MANN LEVEL Mettined Room 5 543 19 x 28 40 MANN LEVEL Mettined Room 5 544 19 x 28 40 MANN LEVEL Mettined Room 5 544 19 x 28 40 MANN LEVEL Mettined Room 5 544 19 x 28 40 MANN LEVEL Methined Room 5 544 19 x 28 40 MANN LEVEL Methined Room 5 544 19 x 28 40 MANN LEVEL Methined Room 5 544 19 x 28 40 Methid 13 x 28 40 Methid 14 x 30 x 32 Methid 14 x 30 x 32 Methid 18 x 28 40 M	WEST BALLROOMS Ceiling Height 15		WEST LOBBY - 3,4	100 SQ. FT.	BUENA VIS		1,974 SQ. FT. 21X94	HIGH-QUALITY FOOD SERVI	CE
Combined Ballroom		,							oeverage provider
Paraquet space for up to 6.000									
Personalized service									
282 KN a Boardroom (Credenta, LCD)	WEST KINA AUDITORIUM Angle Oper		200					 Personalized service 	
291 Pims Press Room			500	FIVED C		10 050015		 Themed events available 	
## Audio/visual services by Alliance Audio Visual - Audio/visual services by Alliance Audio Visual - Conference recording/epiplication - Event planning - Ext METING ROOMS Celling Height 13** Figh Speed Worders Fight Speed Worders Fig			19 x 20					VENDOR SERVICES AVAILAB	BLE
Conference recording/duplication Every Earl MERING ROOMS, Exhibit Halls Conference recording/duplication								 Audio/visual services by A 	Alliance Audio Visual
Eshibit and booth decorators	,								plication
Security companies Securit	MAIN LEVEL MEETING ROOMS.	EXHIBIT HALLS	LOBBY - 4.	600 SQ. F	г.				torc
11 Galisteo	•								tors
118 Brazos 5,880 60 x 98 462 234 380 120				400		1/0		 Sound/lighting 	
120 Dona Ana								 High speed/wireless inter 	net connectivity
Total Combined 14,210 98 x 145 1.15 5		,						TECHNICAL SPECIFICATIONS	S
140 Artec	130 Cimarron	1,715						East Exhibit Halls	West Exhibit Halls
Water (hot/cold)									
Drains Params P				1,155	648	910			
Fall 1	_								
East Hall				3 Cailing Hair	ht 20' Hall	A Cailing Hair	aht 16'_20'	• Gas	
East Hall 3								OVERHEAD	
Hall 1 & 2 Combined 106,200 270 x 420 9,048 4,566 7,178 503 503 5 Compressed air West Hall 3 30,173 143 x 211 5									(
West Hall 3 30,173 143 x 211 - 144 ELECTRICITY • 120v, 20-60 amps 200v,								 Compressed air 	
WEST LOWER LEVEL MERTING ROOMS LOBBY - 3,400 SQ. FT. 144 • 120v, 20-60 amps, single phase • 208v, 20-60 amps, single phase • 208v, 20-60 amps, single phase • 208v, 20-60 amps, three phase • 16'-20' IS A Davis (MIS) 40	West Hall 3			-			144	ELECTRICITY	
La Sala Lobby 7,600 La Sala Lounge 1200 METING ROOMS Celling Height 10' 10 Anasazi 1,600 32 x 50 101 72 80 15 Zuni 875 35 x 25 58 32 50 16 Acoma 1,064 28 x 38 71 40 60 60 1,000 watts 1,520 38 x 40 101 72 80 1,000 watts 1,520 38 x 40 101 72 80 1,000 watts 1,520 38 x 40 101 72 80 1,000 watts 1,520 38 x 40 101 72 80 1,000 watts 1,520 38 x 40 101 72 80 1,000 watts 1,0	West Hall 4	30,173	143 x 211	-	-	-	144		
La Sala Lobby 7,600 La Sala Lounge 1200 METING ROMS Celling Height 10' 10 Anasazi 1,600 32 x 50 101 72 80 15 Zuni 875 35 x 25 58 32 50 16 Acoma 1,064 28 x 38 71 40 60 17 Apache 980 35 x 28 49 48 32 18 Cochiti 1,520 38 x 40 101 72 80 18 Cochiti 1,520 38 x 40 101 72 80 19 Isleta 700 35 x 20 47 32 40 20 Laguna 972 27 x 36 65 48 60 21 Jemez 665 35 x 19 44 32 40 21 Jemez 665 35 x 19 44 32 40 22 San Juan 567 31 x 27 63 43 40 23 Nambé 630 35 x 18 42 32 40 25 Navajo 630 35 x 18 42 32 40 25 Navajo 630 35 x 18 42 32 40 27 Picuris 2,000 40 x 50 133 100 120 28 Santo Domingo 837 27 x 31 56 40 50 29 Sandia 880 40 x 22 58 40 50 30 Taos 2,128 38 x 56 142 120 120 30 Taos 2,128 38 x 56 142 120 120 60 Chaco 680 20 x 34 56 32 30 60 Chaco 680 20 x 34 56 32 30 60 Chaco 680 20 x 34 56 32 30 60 Chaco 680 20 x 34 56 32 30 60 Chaco 680 20 x 34 56 50 70 Tewa 899 31 x 29 70 36 50 COMBINED COMBINED COMBINED 120 CHING HEIGHT • 480 CELLING HEIGHT • 16 Acoma 30' • Fluorescent	WEST LOWER LEVEL MEETIN	G POOMS I	ORRY - 3 400	SO FT					
La Sala Lounge 1200 METING ROOMS Celling Height 10' 10 Anasazi 1,600 32 x 50 101 72 80 15 Zuni 875 35 x 25 58 32 50 16 Acoma 1,064 28 x 38 71 40 60 17 Apache 980 35 x 28 49 48 32 18 Cochiti 1,520 38 x 40 101 72 80 19 Isleta 700 35 x 20 47 32 40 20 Laguna 972 27 x 36 65 48 60 21 Jemez 665 35 x 19 44 32 40 21 Jemez 665 35 x 19 44 32 40 22 San Juan 567 31 x 27 63 43 40 23 Nambé 630 35 x 18 42 32 40 25 Navajo 630 35 x 18 42 32 40 27 Picuris 2,000 40 x 50 30 Taos 2,128 38 x 56 142 120 120 20 Sandia 880 40 x 22 58 40 50 31 Santa Ana 1,280 40 x 32 85 60 80 32 Tesuque 924 28 x 33 62 40 60 65 Hopi 864 32 x 27 70 36 50	•		.0001 - 0,400	, 50.11.					three phase
## DEFING ROOMS Ceiling Height 10" 10 Anasazi									CEILING HEIGHT
10 Anasazi									
16 Acoma		,						•	
17 Apache 980 35 x 28 49 48 32 18 Cochiti 1,520 38 x 40 101 72 80 19 Isleta 700 35 x 20 47 32 40 20 Laguna 972 27 x 36 65 48 60 21 Jemez 665 35 x 19 44 32 40 22 San Juan 567 31 x 27 63 43 40 23 Nambé 630 35 x 18 42 32 40 25 Navajo 630 35 x 18 42 32 40 27 Ficuris 2,000 40 x 50 133 100 120 28 Santo Domingo 837 27 x 31 56 40 50 29 Sandia 880 40 x 22 58 40 50 30 Taos 2,128 38 x 56 142 120 120 30 Taos 2,128 38 x 56 142 120 120 31 Santa Ana 1,280 40 x 32 85 60 80 32 Tesuque 924 28 x 33 62 40 60 Chaco 680 20 x 34 56 32 30 60 Chaco 680 20 x 34 56 32 30 60 Chaco 680 20 x 34 56 50 70 Tewa 899 31 x 29 70 36 50 18 Cochiti & 30 Taos 3,648 38 x 96 243 216 230 27 Picuris 2,000 40 x 50 133 112 112 160 16 Acoma, 32 Tesuque, 15 Zuni 2,863 28 x 96 191 112 160 16 Acoma, 32 Tesuque, 15 Zuni 3,648 38 x 96 243 216 230 27 Picuris 29 Sandia, 31 Santa Ana 4,160 40 x 104 276 200 260 19 Isleta & 21 Jemez 1,365 35 x 39 91 64 90 LIGHTS LOUINIS LOUINIS LOADINS LOADING DOCK LOADING LOAD									
18 Cochiti								• 30'	Fluorescent
19 Isleta 700 35 x 20 47 32 40 1,000 watts 716 over concrete 20 Laguna 972 27 x 36 65 48 60 1,000 watts 1,000 watts 1,000 watts 1,000 watts 1,000 lbs/wheel or 1,000 watts 1,000 lbs/wheel or 10,000 lbs/wheel or 10,000 lbs/wheel or 10 tons/axle 25 Navajo 630 35 x 18 42 32 40								LIGHTS	FLOOR & COLUMNS
21 Jemez 665 35 x 19 44 32 40 10,000 lbs/wheel or 22 San Juan 567 31 x 27 63 43 40 52 Nambé 630 35 x 18 42 32 40 52 San Juan 630 35 x 18 42 32 40 52 San Juan 630 35 x 18 42 32 40 52 San Juan 630 35 x 18 42 32 40 52 San Juan 630 35 x 18 42 32 40 52 San Juan 630 35 x 18 42 32 40 52 San Juan 630 35 x 18 42 32 40 52 San Juan 630 35 x 18 42 32 40 52 San Juan 630 35 x 18 42 32 40 52 San Juan 630 35 x 18 42 32 40 52 San Juan 630 35 x 18 42 32 40 52 San Juan 630 35 x 18 42 32 40 52 San Juan 630 35 x 18 42 32 40 52 San Juan 630 35 x 18 42 32 40 52 San Juan 64 San Juan 64 San Juan 65 S									
22 San Juan 567 31 x 27 63 43 40 FLOOR & COLUMNS • Sealed concrete • Columns at 25′-30′ on center • Column Free •								1,000 watts	
23 Nambé 630 35 x 18 42 32 40								FLOOD & COLLINANC	.,
25 Navajo 630 35 x 18 42 32 40 Floor load-unlimited center 27 Picuris 2,000 40 x 50 133 100 120 28 Santo Domingo 837 27 x 31 56 40 50 29 Sandia 880 40 x 22 58 40 50 30 Taos 2,128 38 x 56 142 120 120 31 Santa Ana 1,280 40 x 32 85 60 80 32 Tesuque 924 28 x 33 62 40 60 60 Chaco 680 20 x 34 56 32 30 60 Chaco 680 20 x 34 56 32 30 65 Hopi 864 32 x 27 70 36 50 65 Hopi 864 32 x 27 70 66 Hopi 864 32 x 27 70 67 Hopi 864 32 x 27 68 Hopi 864 32 x 27 69 Hopi 864 32 x									
27 Picuris 2,000 40 x 50 133 100 120									
29 Sandia 880									
30 Taos								104001000 = 5500	
31 Santa Ana 1,280 40 x 32 85 60 80 • 24' w loading dock covered 60 Chaco 680 20 x 34 56 32 30 • (10) truck bays-one w/ dock leveler Maximum capacities 70 Tewa 899 31 x 29 70 36 50 • Two Dock Doors- shown. Capacities subject 16 Acoma, 32 Tesuque, 15 Zuni 2,863 28 x 96 191 112 160 16 Acoma, 32 Tesuque, 15 Zuni 2,863 28 x 96 191 112 160 16 Acoma, 32 Tesuque, 15 Zuni 3,648 38 x 96 243 216 230 14' w x 15' h Classroom set are (4) per 27 Picuris, 29 Sandia, 31 Santa Ana 4,160 40 x 104 276 200 260 19 Isleta & 21 Jemez 1,365 35 x 39 91 64 90 Isleta & 21 Jemez 1,365 35 x 39 91 64 90									
32 Tesuque 924 28 x 33 62 40 60 covered 60 Chaco 680 20 x 34 56 32 30 • (10) truck bays-one w/ dock leveler Maximum capacities subject 70 Tewa 899 31 x 29 70 36 50 • Two Dock Doors- shown. Capacities subject 16 Acoma, 32 Tesuque, 15 Zuni 2,863 28 x 96 191 112 160 18 Cochiti & 30 Taos 3,648 38 x 96 243 216 230 27 Picuris, 29 Sandia, 31 Santa Ana 4,160 40 x 104 276 200 260 19 Isleta & 21 Jemez 1,365 35 x 39 91 64 90			40 x 32						
65 Hopi 864 32 x 27 70 36 50		924	28 x 33						
70 Tewa 899 31 x 29 70 36 50 • Two Dock Doors- COMBINED 16 Acoma, 32 Tesuque, 15 Zuni 2,863 28 x 96 191 112 160 18 Cochiti & 30 Taos 3,648 38 x 96 243 216 230 27 Picuris, 29 Sandia, 31 Santa Ana 4,160 40 x 104 276 200 260 19 Isleta & 21 Jemez 1,365 35 x 39 91 64 90 • Two Dock Doors- 16 to change based on staging and audio visual. Classroom set are (4) per 8'x18" table. Banquet set are (10) per 72" round.									
COMBINED 16 Acoma, 32 Tesuque, 15 Zuni 2,863 28 x 96 191 112 160 • Five Dock Doors- staging and audio visual. 18 Cochiti & 30 Taos 3,648 38 x 96 243 216 230 14' w x 15' h Classroom set are (4) per 8'x18" table. Banquet set 27 Picuris, 29 Sandia, 31 Santa Ana 4,160 40 x 104 276 200 260 FREIGHT ELEVATOR/ are (10) per 72" round. 19 Isleta & 21 Jemez 1,365 35 x 39 91 64 90 MESTING DOOM ADDA									
16 Acoma, 32 Tesuque, 15 Zuni 2,863 28 x 96 191 112 160 • Five Dock Doors- 18 Cochiti & 30 Taos 3,648 38 x 96 243 216 230 14' w x 15' h Classroom set are (4) per 27 Picuris, 29 Sandia, 31 Santa Ana 4,160 40 x 104 276 200 260 19 Isleta & 21 Jemez 1,365 35 x 39 91 64 90 FREIGHT ELEVATOR/ **Five Dock Doors- 14' w x 15' h Classroom set are (4) per 8'x18" table. Banquet set are (10) per 72" round.		0/7	J 1 A Z 7	/ 0	50	50			
18 Cochiti & 30 Taos 3,648 38 x 96 243 216 230 14' w x 15' h Classroom set are (4) per 27 Picuris, 29 Sandia, 31 Santa Ana 4,160 40 x 104 276 200 260 8'x18" table. Banquet set 19 Isleta & 21 Jemez 1,365 35 x 39 91 64 90 FREIGHT ELEVATOR/ METTING POOM APP A		ni 2.843	28 x 94	191	112	160			
27 Picuris, 29 Sandia, 31 Santa Ana 4,160 40 x 104 276 200 260 FREIGHT ELEVATOR/ 8'x18" table. Banquet set 19 Isleta & 21 Jemez 1,365 35 x 39 91 64 90 FREIGHT ELEVATOR/ are (10) per 72" round.									Classroom set are (4) per
MEETING DOOM A DEA	27 Picuris, 29 Sandia, 31 Santa	Ana 4,160	40 x 104	276	200	260		EDEIGHT ELEVATOR	
									are (10) per 72 round.

110

110

65 Hopi & 70 Tewa

23 Nambé & 25 Navajo

1,260

1,728

35 x 36

64 x 27

• 8' w x 8' h x 16' d

• 10,000 lbs capacity