

### Massachusetts Lodging Association Outlook 2022

Milt Herbert, Executive Director of the Boston Convention Marketing Center July 29, 2021



# **Thank You to our Hotel Partners** We cannot accomplish Convention Center performance without this Partnership!



## 2020-CY BCEC & Hynes (COVID-19 Impact)



#### Room Night Sales - Sold

Room Night Sales – Actualized

|                        | BCEC | Hynes | Events | Room<br>Nights |                        | BCEC | Hynes | Events | Room<br>Nights |
|------------------------|------|-------|--------|----------------|------------------------|------|-------|--------|----------------|
| Bulls-Eye              | 32   | 20    | 52     | 561,947        | Bulls-Eye              | 5    | 4     | 9      | 64,833         |
| Non Bulls-Eye          | 6    | 24    | 30     | 61,947         | Non Bulls-Eye          | 0    | 3     | 3      | 3,987          |
| Event & Media<br>Sales | 53   | 60    | 113    | 27,364         | Event & Media<br>Sales | 10   | 16    | 26     | 6,797          |
| Totals                 | 91   | 104   | 195    | 651,258        | Totals                 | 15   | 23    | 38     | 75,617         |

Note: 2020 Cancelled Events and Room Nights Summary: 157 events with 575,641 corresponding room nights.



## 2021-CY BCEC & Hynes (COVID-19 Impact)



#### Room Night Sales - Sold

Room Night Sales – On The Books

|                        | BCEC | Hynes | Events | Room<br>Nights |                        | BCEC | Hynes | Events | Room<br>Nights |
|------------------------|------|-------|--------|----------------|------------------------|------|-------|--------|----------------|
| Bulls-Eye              | 25   | 21    | 46     | 491,492        | Bulls-Eye              | 9    | 5     | 14     | 189,542        |
| Non Bulls-Eye          | 7    | 24    | 31     | 69,374         | Non Bulls-Eye          | 2    | 7     | 9      | 22,860         |
| Event & Media<br>Sales | 28   | 30    | 58     | 11,388         | Event & Media<br>Sales | 16   | 14    | 30     | 6,127          |
| Totals                 | 60   | 75    | 135    | 572,254        | Totals                 | 27   | 26    | 53     | 218,529        |

Note: 2021 Cancelled Events and Room Nights Summary: 82 events with 353,725 corresponding room nights.



### We Still Have 2021 Business on the Books

- Customers are anxious about executing their physical events
- Generally, events will be smaller than "as booked"
- The causes of event reductions will be
  - Loss of international travel
  - Corporate restrictions on travel and budgets
  - Occupations
  - ◆ Fear
- Some 2021 events are the result of rebooking from 2020 or earlier in 2021





### 2021 3rd Quarter Key Room Night Events



| Event  | Building | Month                  | Room Nights |
|--|----------|------------------------|-------------|
| Heart Rhythm Society Annual Scientific Sessions 2021<br>(originally 7,000 rooms on peak; 29,750 total rooms for May 20-22) | BCEC     | July                   | 17,733      |
| American Probation and Parole Association Annual Training Institute 2021   | Hynes    | August                 | 3,335       |
| American Orthotic and Prosthetic Association National Assembly 2021  | Hynes    | September              | 5,142       |
| North American Spine Society Annual Meeting 2021<br>(originally 4,400 rooms on peak; 16,764 total rooms)                   | BCEC     | September -<br>October | 11,880      |
| Other Events   |          |                        | 10,556      |
|  | Тс       | otal Rooms 3rd Qtr.    | 48,646      |

### 2021 4th Quarter Key Room Night Events



| Event   | Building | Month                  | Room Nights |
|---|----------|------------------------|-------------|
| HLTH, LLC HLTH Conference 2021<br>(originally 3,500 rooms on peak; 12,075 total rooms)                                    | BCEC     | October                | 7,245       |
| American College of Emergency Physicians Scientific Assembly 2021<br>(originally 5,300 rooms on peak; 23,585 total rooms) | BCEC     | October                | 21,045      |
| American Academy of Optometry Academy Boston 2021   | BCEC     | November               | 12,550      |
| American Institute of Chemical Engineers Annual Meeting 2021<br>(originally 1,750 rooms on peak; 7,912 total rooms)       | Hynes    | November               | 6,322       |
| American Heart Association Annual Scientific Sessions 2021<br>(originally 7,000 rooms on peak; 24,920 total rooms)        | BCEC     | November               | 13,654      |
| Materials Research Society Fall Meeting 2021<br>(originally 2,600 rooms on peak; 12,225 total rooms)                      | Hynes    | November -<br>December | 6,258       |
| Other Events  |          |                        | 20,528      |
|   | Тс       | otal Rooms 4th Qtr.    | 87,602      |

### 2022-CY BCEC & Hynes (as of June 30, 2021)



#### Room Night Sales - Sold

Room Night Sales – On The Books

|                        | BCEC | Hynes | Events | Room<br>Nights |                        | BCEC | Hynes | Events | Room<br>Nights |
|------------------------|------|-------|--------|----------------|------------------------|------|-------|--------|----------------|
| Bulls-Eye              | 31   | 16    | 47     | 464,906        | Bulls-Eye              | 28   | 16    | 44     | 441,833        |
| Non Bulls-Eye          | 3    | 12    | 15     | 28,881         | Non Bulls-Eye          | 3    | 12    | 15     | 28,881         |
| Event & Media<br>Sales | 14   | 16    | 30     | 8,216          | Event & Media<br>Sales | 14   | 16    | 30     | 8,216          |
| Totals                 | 48   | 44    | 92     | 502,003        | Totals                 | 45   | 44    | 89     | 478,930        |

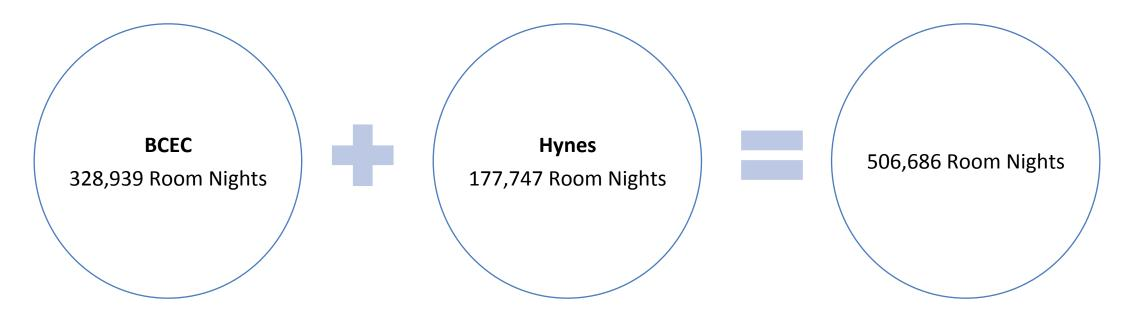
Note: 2022 Cancelled Events and Room Nights Summary: 3 events with 23,073 corresponding room nights.



### 2022-CY BCEC & Hynes Forecast



### **Hotel Room Contribution**



Note: As of June 30, 2021

\*Actively selling 2022 dates (have candidates for 2 of 3 cancelled events)

\*Assumes no additional business to be sold for 2022-CY (there will be additional business)

\*Forecast based upon historical averages sold into 2022

\*Lost approximately 20 months of sales time for 2022



- Report on July 12, 2021: Boston's hotel market among nation's most depressed
- Every city is going to be trying to recover rate and occupancy
- Let us collectively not lose this short-term window of recovery for the City of Boston



### CY-22 Booked Events- When were they sold?



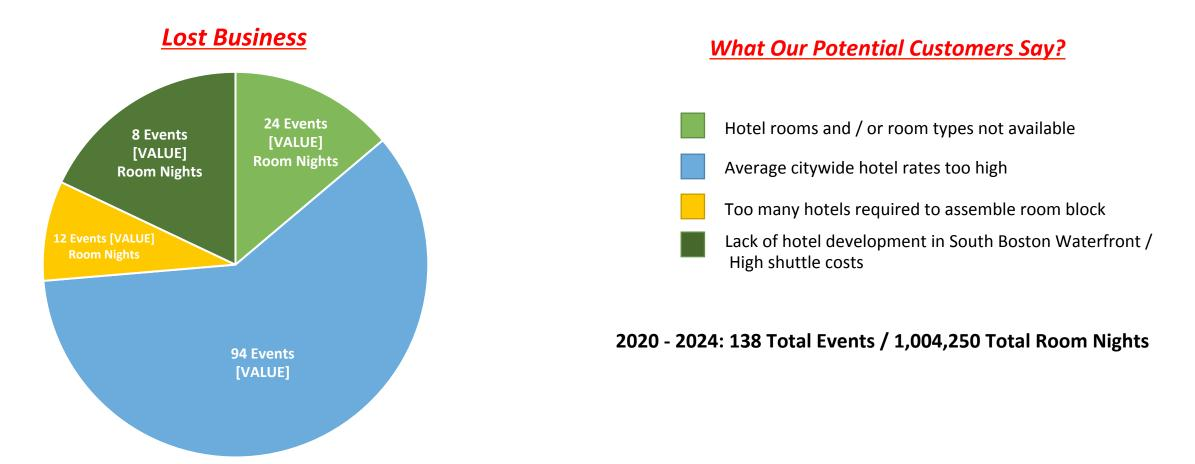
- 313,312 room nights booked at BCEC in CY-22:
  - 66.6% of room nights booked 6+ years ago
  - 12.6% of room nights booked 4-5 years ago
  - 20.8% of room nights booked 3 years or less
- 157,402 room nights booked at Hynes in CY-22:
  - 54.4% of room nights booked 6+ years ago
  - 22.0% of room nights booked 4-5 years ago
  - 23.6% of room nights booked 3 years or less
- Convention Center pacing is 7 to 9 years into the future

Note: Events with large room nights book many years in advance and require Boston to commit to those events when the opportunity arises, or they are lost to another city.

Signature BOSTON

### Lost Business 2020 - 2024 (Hotel Reasons

### **Citywide Convention Sales & Hotel Relations**



Note: All business that is qualified for a fit for Boston is recorded as lost business, if not contracted.

Signature BOSTON

### The cost of losing a piece of business

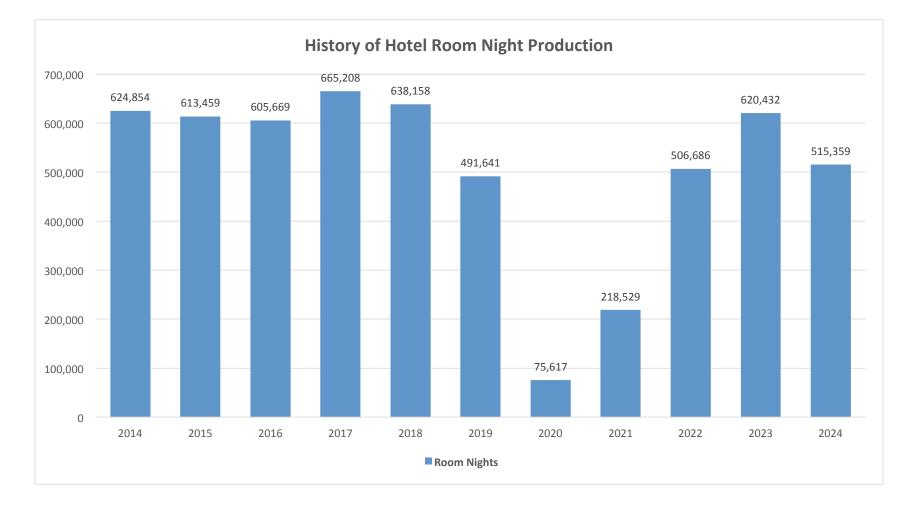
Signature BOSTON

- Business moves to another city
- Less than optimal business gets sold into those future dates
- Can't recover from most lost business, booking window disappears
- ... and they might fall in love with another destination



## History of Hotel Room Night Production





Note: As of June 30,2021

\*2020 – 2024 on pace to be strongest room night production in history

\*Some lost sales time in 2022 – 2024 due to COVID-19 impact on selling opportunities

\*2022 – 2024 does not include Event & Media room night sales



### (1st Quarter)

| Event   | Month    | Building | Room Nights |
|---|----------|----------|-------------|
| Allied Social Science Associations Annual Meeting 2022  | January  | Hynes    | 24,150      |
| Massachusetts Dental Society Yankee Dental Congress 2022  | January  | BCEC     | 13,657      |
| Society for Laboratory Automation and Screening Annual Meeting 2022                                     | February | BCEC     | 6,450       |
| National Association of School Psychologists Annual Convention 2022                                     | February | Hynes    | 6,198       |
| Joseph Volleyball Camps, Inc. Boston Volleyball Festival 2022   | February | BCEC     | 6,950       |
| Diversified Business Communications International Boston Seafood Show / Seafood Processing America 2022 | March    | BCEC     | 15,927      |
| American Academy of Dermatology Annual Meeting 2022   | March    | BCEC     | 34,575      |



### (2nd Quarter)

| Event  | Month | Building | Room Nights |
|--|-------|----------|-------------|
| Specialty Coffee Association of America Annual Exposition 2022         | April | BCEC     | 9,439       |
| Reed Exhibitions Penny Arcade Expo East 2022                           | April | BCEC     | 16,849      |
| Association for Behavior Analysis International Annual Convention 2022 | May   | BCEC     | 9,620       |
| American Transplant Congress 2022                                      | June  | Hynes    | 14,425      |
| National Fire Protection Association Conference & Expo 2022            | June  | BCEC     | 9,026       |
| Million Dollar Round Table Annual Meeting 2022                         | June  | BCEC     | 11,778      |
| Massachusetts Mutual Life Insurance Co. Leadership Conference 2022     | June  | Hynes    | 9,975       |



### (3rd Quarter)

| Event  | Month     | Building | Room Nights |
|--|-----------|----------|-------------|
| American Federation of Teachers, AFL-CIO Biennial Convention 2022                      | July      | BCEC     | 10,665      |
| National Institute for Governmental Purchasing, Inc. Annual Forum & Products Expo 2022 | August    | BCEC     | 5,550       |
| National Association of Chain Drug Stores, Inc. Total Store EXPO 2022                  | August    | BCEC     | 11,700      |
| HubSpot, Inc. Inbound 2022   | September | BCEC     | 12,295      |
| American Society for Healthcare Risk Management Annual Conference 2022                 | September | Hynes    | 7,725       |
| Cardiovascular Research Foundation Transcatheter Cardiovascular Therapeutics 2022      | September | BCEC     | 27,180      |
| American Society for Surgery of the Hand Annual Meeting 2022                           | September | Hynes    | 5,640       |



## (4th Quarter)

| Event   | Month    | Building | Room Nights |
|---|----------|----------|-------------|
| Medical Group Management Association Annual Conference 2022   | October  | BCEC     | 10,816      |
| American Association of Pharmaceutical Scientists Annual Meeting 2022                                 | October  | BCEC     | 14,350      |
| American Osteopathic Association Osteopathic Medical Education Conference (OMED) 2022                 | October  | Hynes    | 8,116       |
| American Society of Plastic Surgeons Plastic Surgery 2022   | October  | BCEC     | 13,184      |
| American Public Health Association Annual Meeting & Exposition 2022                                   | November | BCEC     | 19,200      |
| American Council on the Teaching of Foreign Languages Annual Convention & World Languages & EXPO 2022 | November | BCEC     | 9,450       |
| Materials Research Society Fall Meeting 2022  | November | Hynes    | 13,071      |

### MLA Outlook 2022





- We are still in the tunnel
- 2023 Already has over 620,000 convention center room nights under contract (this could be the biggest convention center room night year ... ever)!
- Thank you again ... Hotel Partners

## Thank you for your time!



### Remarkable Experiences. Imagination Realized.

