# Memo

To: HAAA

From: Evelyn Fine

Date: March 2, 2020

Subject: January 2020 Occupancy & Average Daily Rate Report

Overall Daytona Beach Area Occupancy increased about 5%, to 61% in January 2020 from 58% in January 2019.

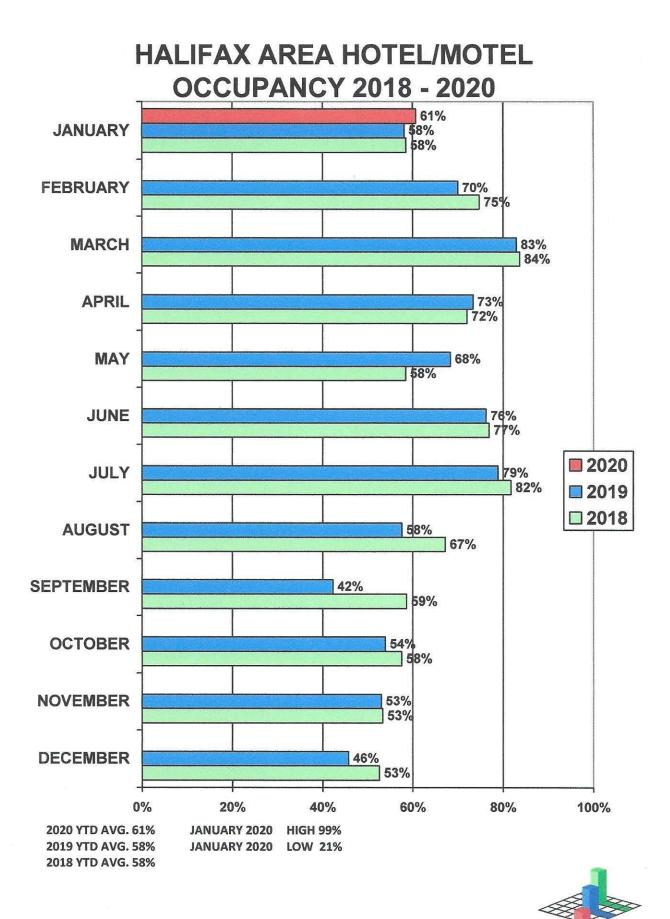
The Daytona Beach Area Average Daily Rate increased about 1%, to \$128.97 in January 2020 from \$127.92 in January 2019.

The Daytona Beach Area Revenue per Available Room increased about 6%, to \$78.71 in January 2020 from \$74.33 in January 2019.

The Rolex 24 Hours helped contributed to the overall Occupancy and ADR.

EF/LK

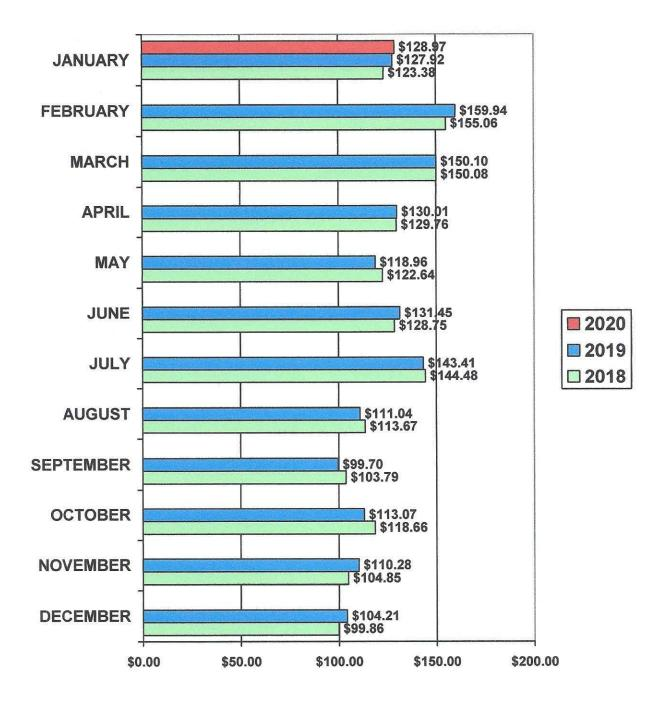




Mid-Florida Marketing & Research, Inc.

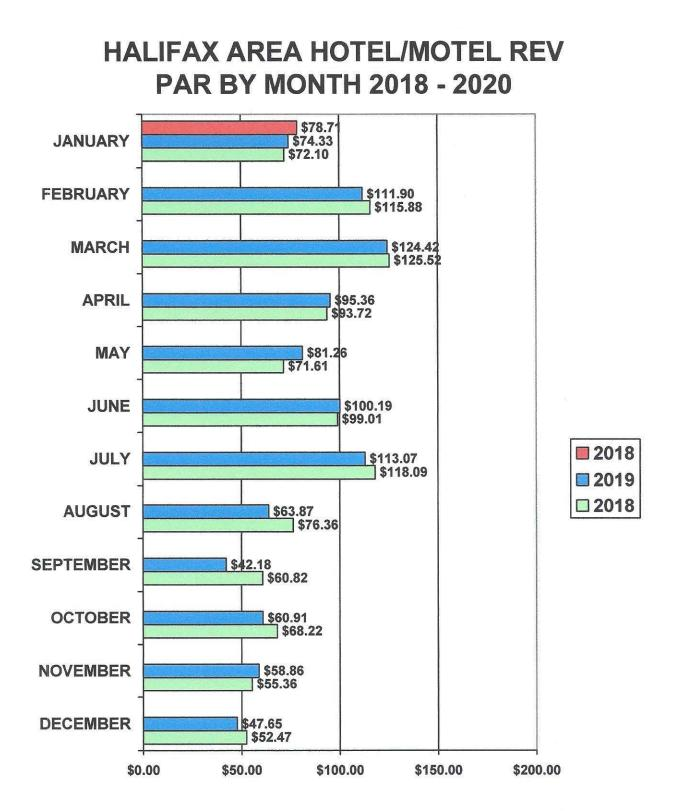
i

# HALIFAX AREA HOTEL/MOTEL AVERAGE DAILY RATE 2018 - 2020



2020 YTD AVG. \$128.97 JANUARY 2020 HIGH \$ 197.04 2019 YTD AVG. \$127.49 JANUARY 2020 LOW \$ 60.10 2018 YTD AVG. \$123.38

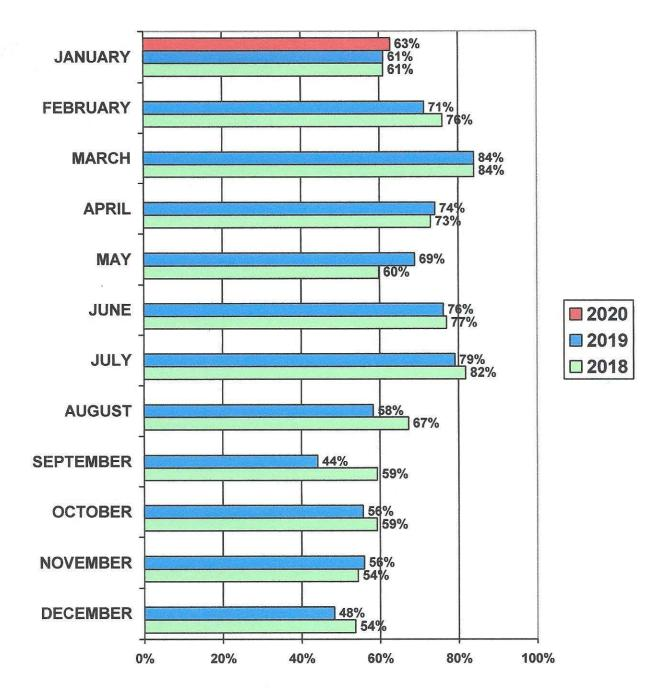




2020 YTD AVG. \$ 78.71 2019 YTD AVG. \$ 74.33 2018 YTD AVG. \$ 72.10



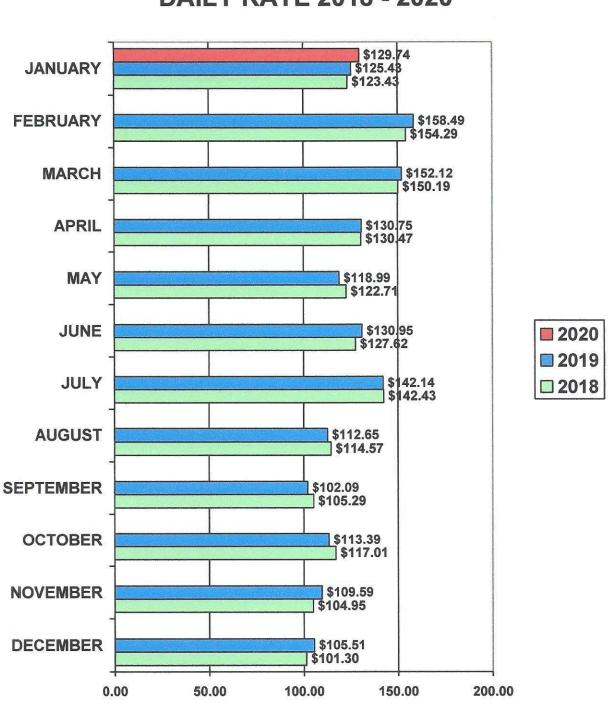
# **VOLUSIA HOTEL/MOTEL OCCUPANCY 2018 - 2020**



 2020 YTD AVG. 63%
 JANUARY HIGH 99%

 2019 YTD AVG. 61%
 JANUARY LOW 21%

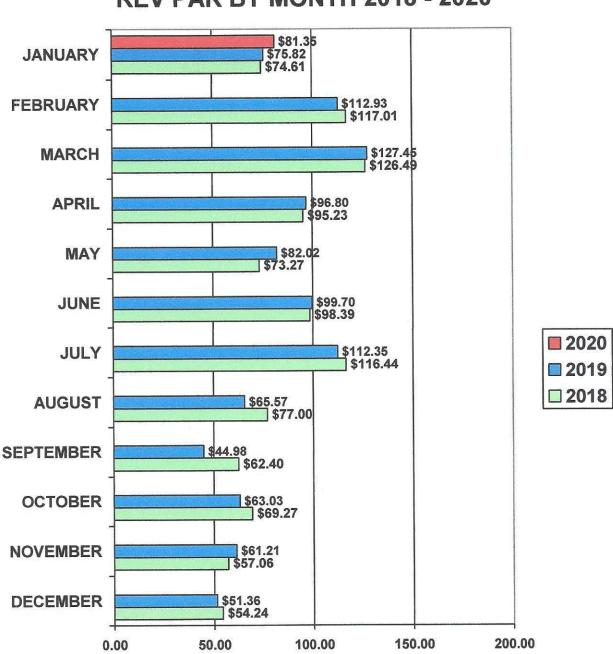
 2018 YTD AVG. 61%
 JANUARY LOW 21%



# VOLUSIA HOTEL/MOTEL AVERAGE DAILY RATE 2018 - 2020

2020 YTD AVG. \$129.70 JANUARY 2020 HIGH \$ 197.04 2019 YTD AVG. \$125.43 JANUARY 2020 LOW \$ 55.60 2018 YTD AVG. \$123.43



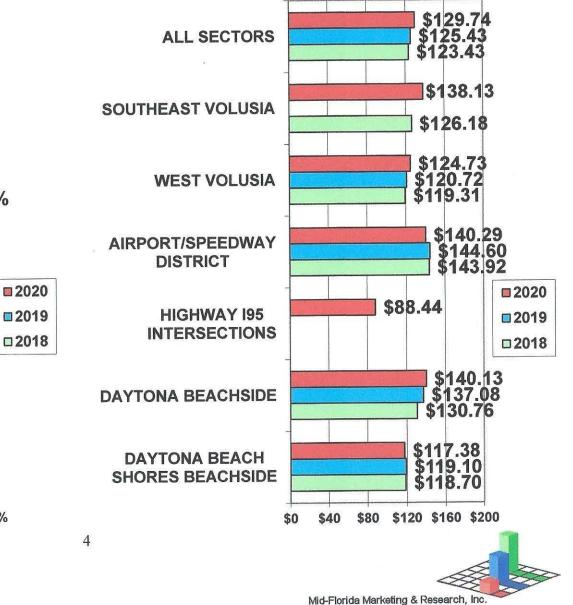


VOLUSIA HOTEL/MOTEL REV PAR BY MONTH 2018 - 2020

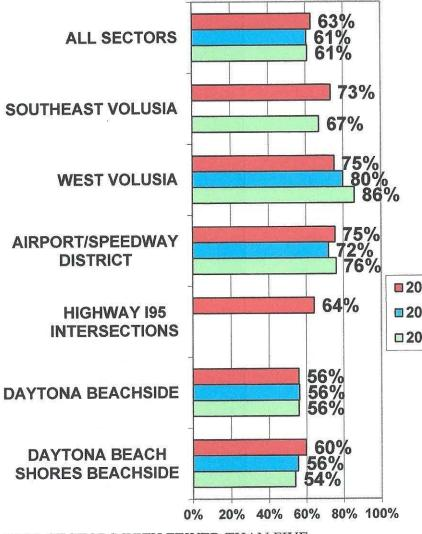
2020 YTD AVG. \$ 81.35 2019 YTD AVG. \$ 75.82 2018 YTD AVG. \$ 74.61



## VOLUSIA AVERAGE DAILY RATE BY AREA SECTORS -JANUARY 2018 - 2020

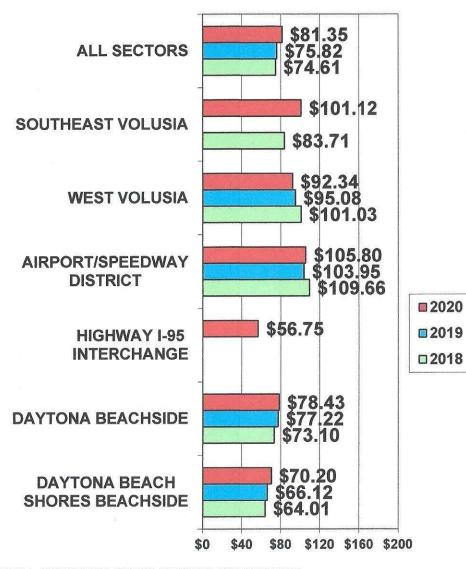


## VOLUSIA OCCUPANCY BY AREA SECTORS -JANUARY 2018 - 2020



AREA SECTORS WITH FEWER THAN FIVE PROPERTIES REPORTING ARE NOT INCLUDED.

## VOLUSIA REV PAR BY AREA SECTORS -JANUARY 2018 - 2020



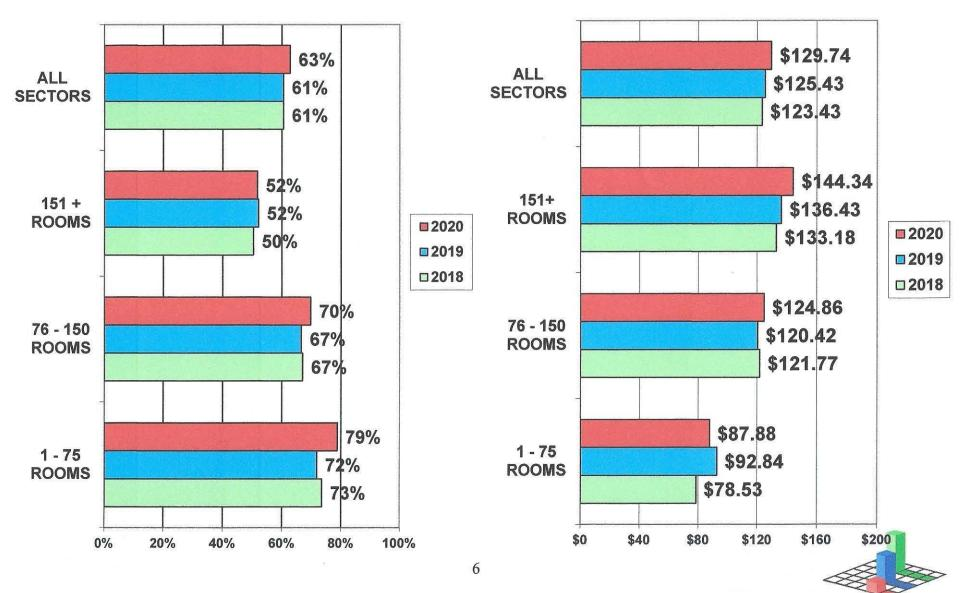
AREA SECTORS WITH FEWER THAN FIVE PROPERTIES REPORTING ARE NOT INCLUDED.

Mid-Florida Marketing & Research, Inc.

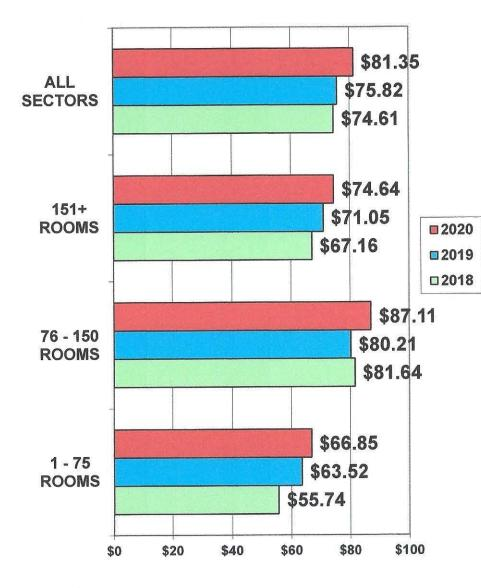
5

## VOLUSIA OCCUPANCY BY PROPERTY SIZE -JANUARY 2018 - 2020

## VOLUSIA AVERAGE DAILY RATE BY PROPERTY SIZE -JANUARY 2018 - 2020



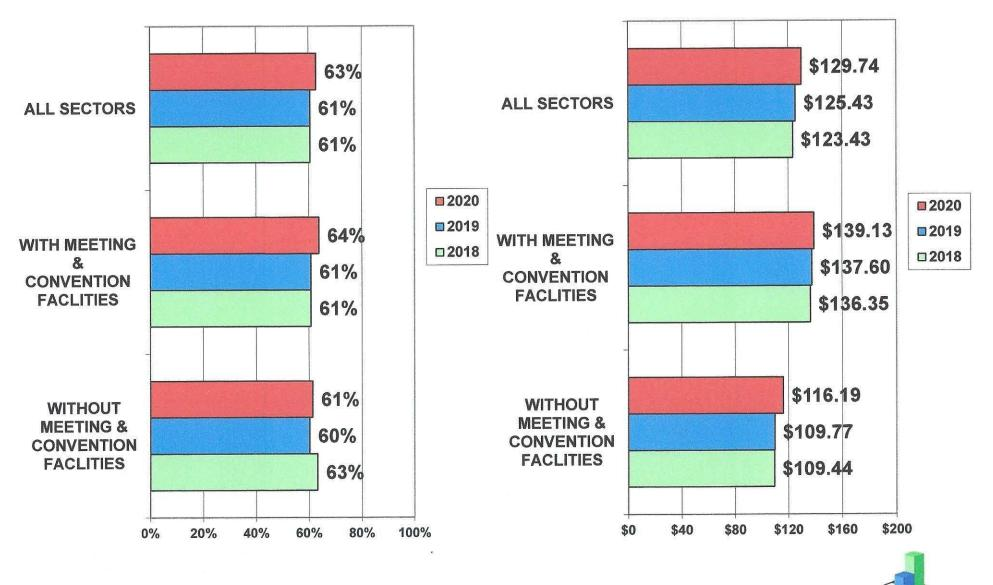
## VOLUSIA REV/PAR BY PROPERTY SIZE -JANUARY 2018 - 2020





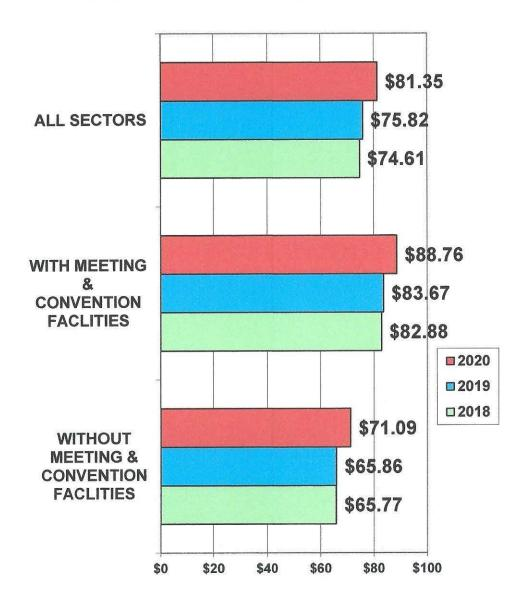
## VOLUSIA OCCUPANCY BY MEETING & CONVENTION FACILITIES JANUARY 2018 - 2020

#### VOLUSIA AVERAGE DAILY RATE BY MEETING & CONVENTION FACILITIES JANUARY 2018 - 2020



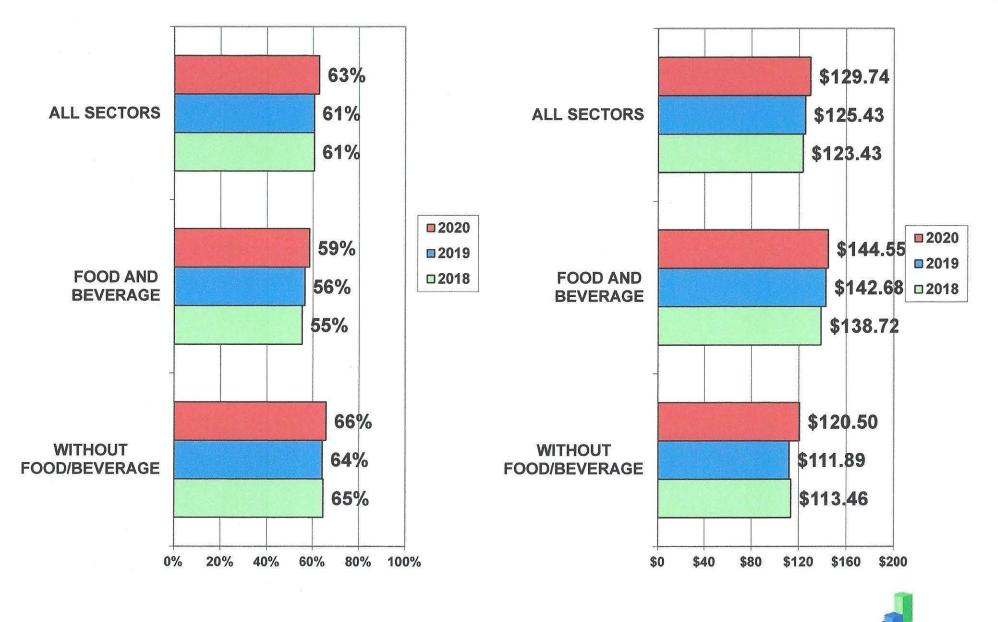
8

#### VOLUSIA REV/PAR BY MEETING & CONVENTION FACILITIES - JANUARY 2018 - 2020



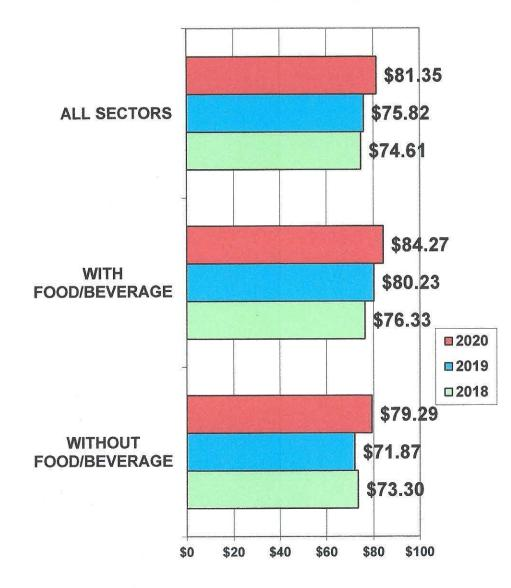
#### VOLUSIA OCCUPANCY BY FOOD AND/OR BEVERAGE FACILITIES - JANUARY 2018 - 2020

#### VOLUSIA AVERAGE DAILY RATE BY FOOD AND/OR BEVERAGE FACILITIES - JANUARY 2018 - 2020

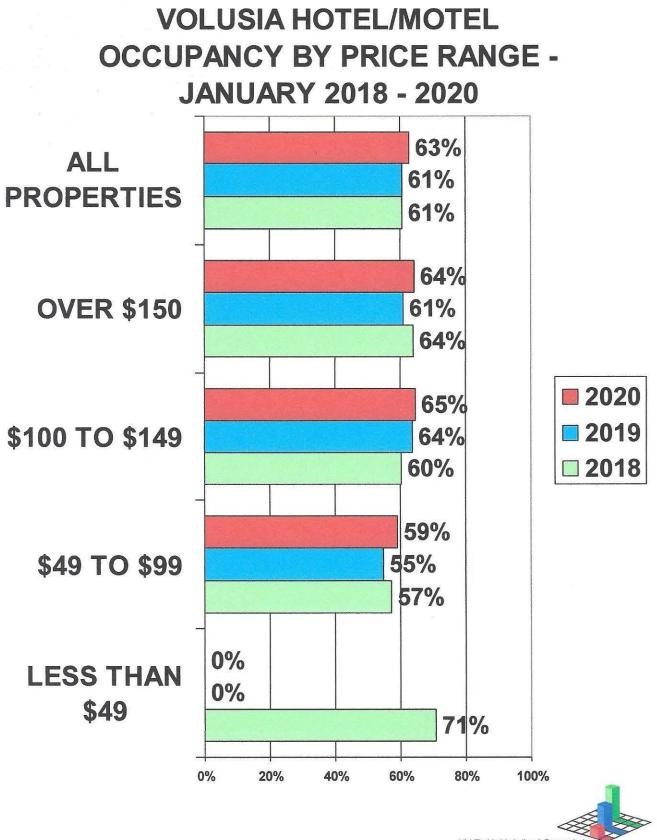


10

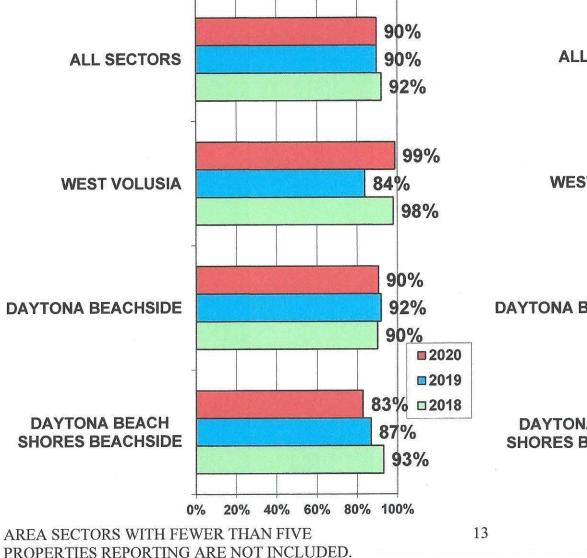
## VOLUSIA REV/PAR BY FOOD/BEVERAGE -JANUARY 2018 - 2020



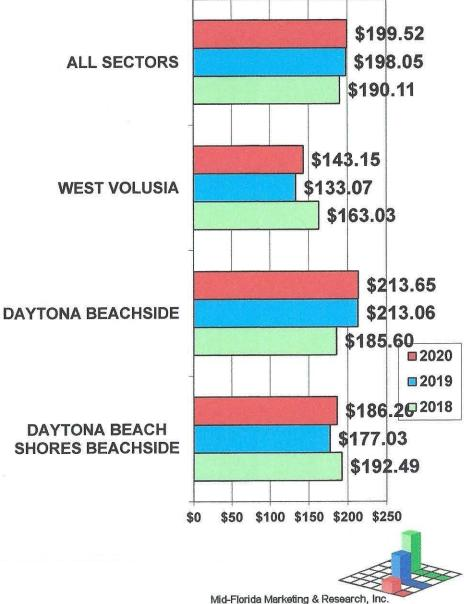




## VOLUSIA OCCUPANCY BY AREA SECTORS -ROLEX 24 HOURS 2018 - 2020

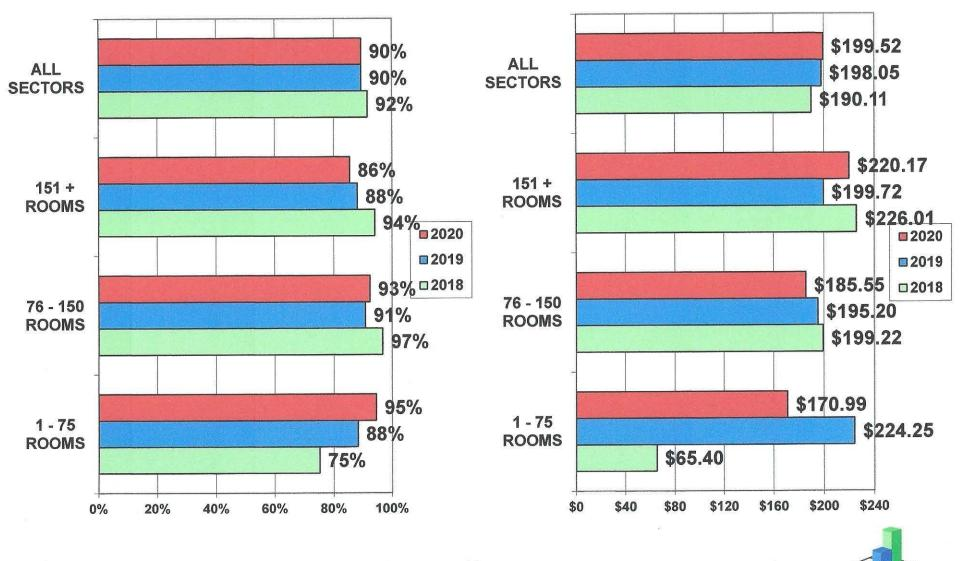


## VOLUSIA AVERAGE DAILY RATE BY AREA SECTORS -ROLEX 24 HOURS 2018 - 2020



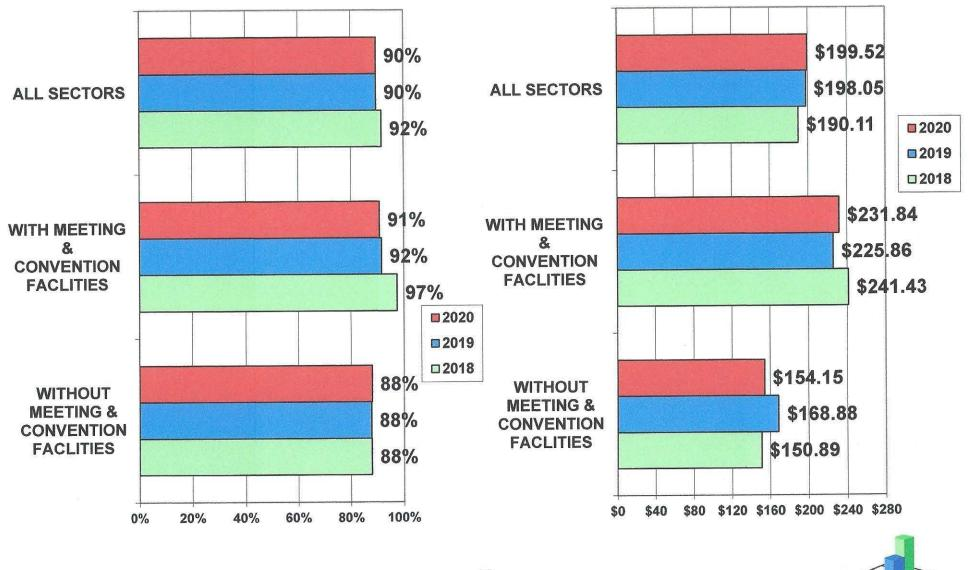


VOLUSIA OCCUPANCY BY PROPERTY SIZE -ROLEX 24 HOURS 2018 - 2020



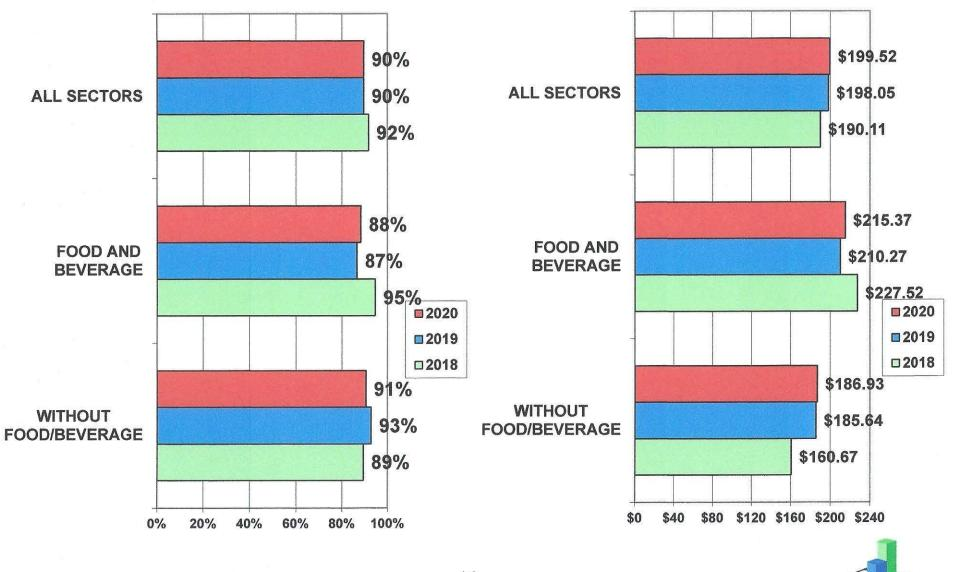
#### VOLUSIA OCCUPANCY BY MEETING & CONVENTION FACILITIES ROLEX 24 HOURS 2018 - 2020

## VOLUSIA AVERAGE DAILY RATE BY MEETING & CONVENTION FACILITIES ROLEX 24 HOURS 2018 - 2020



#### VOLUSIA OCCUPANCY BY FOOD AND BEVERAGE ROLEX 24 HOURS 2018 - 2020

#### VOLUSIA AVERAGE DAILY RATE BY FOOD AND BEVERAGE ROLEX 24 HOURS 2018 - 2020



#### PARTICIPATING PROPERTIES BY AREA SECTOR

#### MONTHS REPORTING 2020

RMS JAN FEB MAR APR MAY JUNE JULY AUG SEPT OCT NOV DEC

#### DAYTONA BEACH SHORES BEACHSIDE

BAHAMA HOUSE	95	Х
BEST WESTERN PLUS AKU TIKI	132	
EL CARIBE RESORT & CONF. CENTER	112	Х
HAMPTON DAYTONA SHORES OCEANFRO	NT 111	Х
HOLIDAY INN EXPRESS AND SUITES OCEA	NFRONT 100	Х
HYATT PLACE	143	Х
OCEAN COURT MOTEL	33	Х
OCEANSIDE INN	191	Х
PERRY'S OCEAN EDGE RESORT	200	Х
RESIDENCE INN DAYTONA BEACH OCEAN	FRONT 105	х
SHORES RESORT & SPA	212	Х
SUN VIKING LODGE	91	Х

#### DAYTONA BEACHSIDE

BEST WESTERN DAYTONA INN SEABREEZE	96	Х
DAYTONA BEACH REGENCY	98	Х
DAYTONA BEACH RESORT	303	Х
HARD ROCK HOTEL	200	Х
HILTON DAYTONA BEACH RESORT	742	Х
HILTON GARDEN INN DAYTONA BEACH OCEANFRONT	144	Х
HOLIDAY INN & SUITES DAYTONA BEACH ON THE OCEAN	123	Х
HOLIDAY INN RESORT DAYTONA	188	Х
NAUTILUS INN	90	Х
OCEAN BREEZE CLUB HOTEL	206	Х
PLAZA RESORT & SPA	322	Х
SILVER BEACH CLUB	74	
WYNDHAM OCEAN WALK	127	

Mid-Florida Marketing & Research, Inc.

#### PARTICIPATING PROPERTIES BY AREA SECTOR

#### MONTHS REPORTING 2020

RMS JAN FEB MAR APR MAY JUNE JULY AUG SEPT OCT NOV DEC

#### ORMOND BEACHSIDE

BEST WESTERN CASTILLO DEL SOL	147	Х
CORAL SANDS OCEAN FRONT	102	Х
COVE ON ORMOND BEACH	112	Х

#### **HIGHWAY I-95 INTERSECTIONS**

BEST WESTERN SPEEDWAY	151	Х
*COUNTRY INN & SUITES PORT ORANGE	87	Х
CLARION INN DESTINATION DAYTONA	79	X
LA QUINTA INN	143	X
SLEEP INN	82	X

#### AIRPORT/SPEEDWAY DISTRICT

DAYTONA BEACH COURTYARD	122	Х
DAYTONA BEACH RESIDENCE INN	122	Х
HAMPTON INN AIRPORT	122	Х
HILTON GARDEN INN D B AIRPORT	115	Х
HOMEWOOD SUITES	94	Х
QUALITY INN DAYTONA	64	Х

#### WEST VOLUSIA

ALLING HOUSE BED AND BREAKFAST ORANGE CITY	8	Х
ARTISAN DOWNTOWN	14	Х
COMFORT INN DELAND	68	Х
COURTYARD DELAND	104	Х
DAYS INN ORANGE CITY	37	Х
HAMPTON INN DEBARY	76	х
HAMPTON INN DELAND	94	Х
HOLIDAY IN EXPRESS ORANGE CITY	114	Х
HONTOON LANDING	18	Х

#### SE VOLUSIA

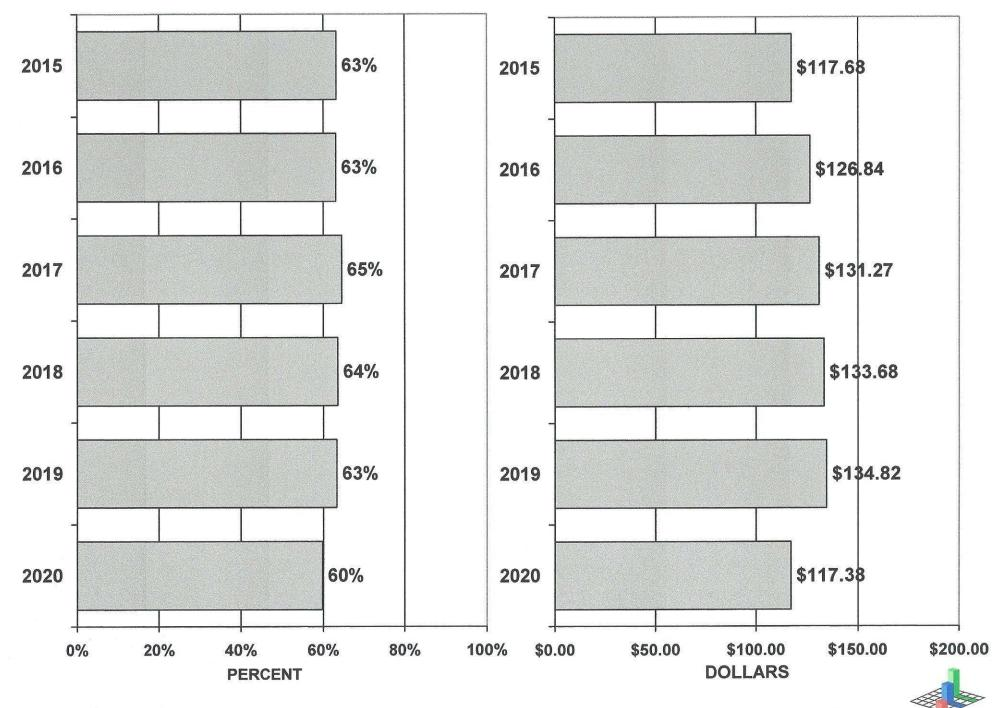
BEST WESTERN HOTEL	101	
COASTAL WATERS INN	40	
*COUNTRY INN & SUITES PORT ORANGE	87	Х
HAMPTON INN	122	Х
INN ON THE AVENUE	6	Х
OCEAN TRILLIUM SUITES	32	Х
SPRINGHILL SUITES	114	Х

\*Country Inn & Suites is listed in Area Sectors Highway I-95 Intersections and SE Volusia



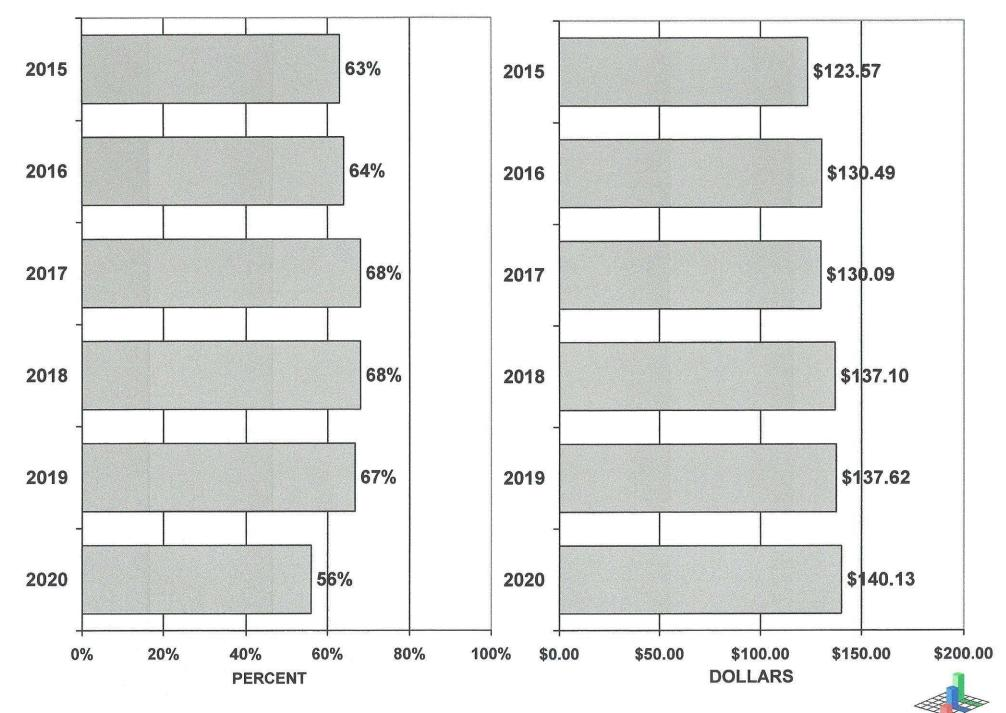
#### DAYTONA BEACH SHORES ANNUAL OCCUPANCY 2015 - 2020

#### DAYTONA BEACH SHORES ANNUAL AVERAGE DAILY RATE 2015 - 2020



#### BEACHSIDE DAYTONA BEACH ANNUAL OCCUPANCY 2015 - 2020

#### BEACHSIDE DAYTONA BEACH ANNUAL AVERAGE DAILY RATE 2015 - 2020



#### AIRPORT/SPEEDWAY ANNUAL OCCUPANCY 2015 - 2020

#### AIRPORT/SPEEDWAY ANNUAL AVERAGE DAILY RATE 2015 - 2020

