Memo

To: HAAA

From: Evelyn Fine

Date: August 12, 2020

Subject: June 2020 Occupancy & Average Daily Rate Report

Overall Daytona Beach Area Occupancy decreased about 33%, to 51% in June 2020 from 76% in June 2019.

The Daytona Beach Area Average Daily Rate decreased about 7% to \$119.11 in June 2020 and \$130.37 in June 2019.

The Daytona Beach Area Revenue per Available Room decreased about 35%, to \$65.05 in June 2020 from \$100.19 in June 2019.

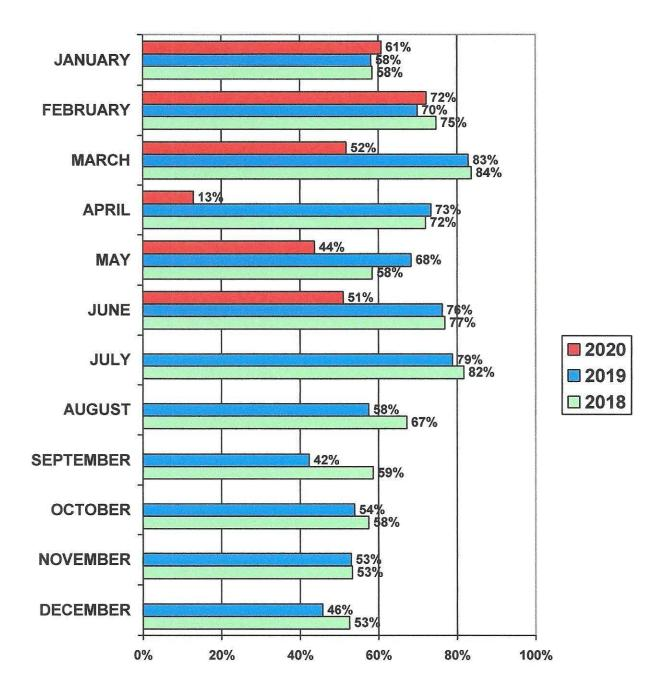
The pandemic continued to affect existing reservations and caused cancellations for June 2020.

Occupancy estimates for the next 30 days were 53%, 43% for the next 60, and 40% for the next 90 days.

EF/LK



HALIFAX AREA HOTEL/MOTEL OCCUPANCY 2018 - 2020



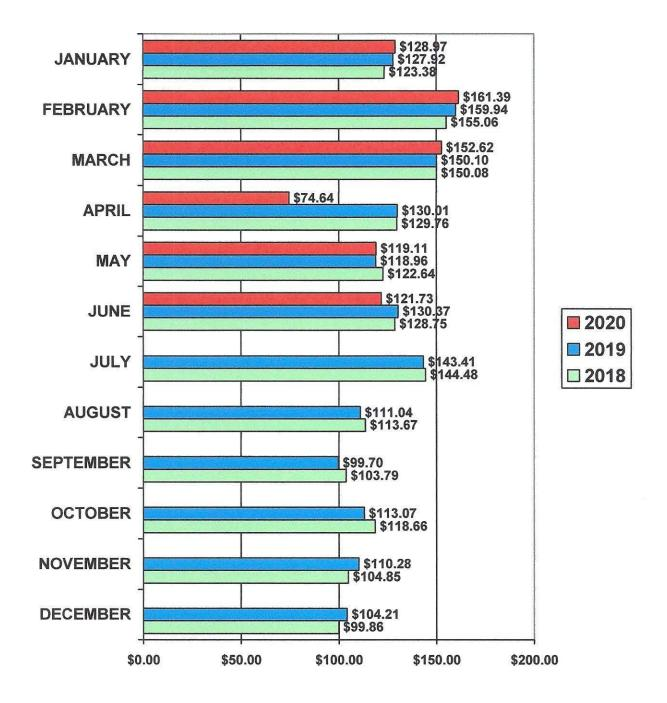
 2020 YTD AVG. 50%
 JUNE 2020
 HIGH 90%

 2019 YTD AVG. 72%
 JUNE 2020
 LOW 25%

 2018 YTD AVG. 71%
 LOW 25%



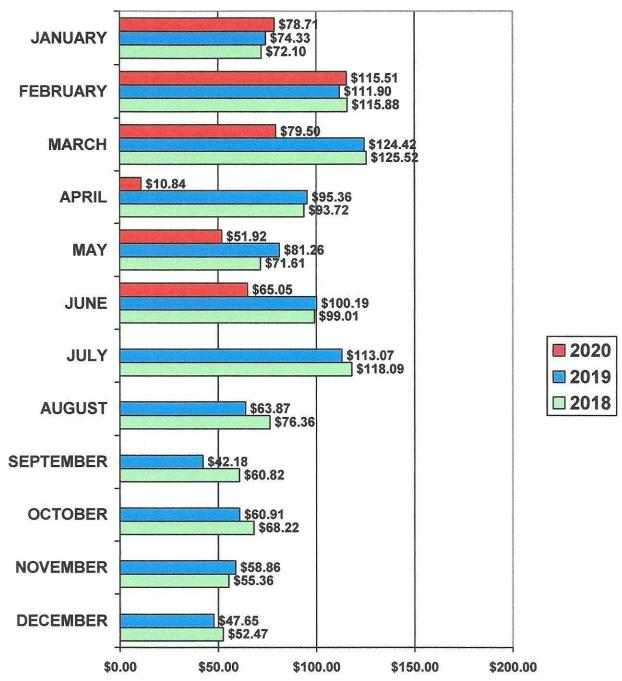
HALIFAX AREA HOTEL/MOTEL AVERAGE DAILY RATE 2018 - 2020



2020 YTD AVG. \$135.76 JUNE 2020 HIGH \$ 265.60 2019 YTD AVG. \$137.10 JUNE 2020 LOW \$ 59.18 2018 YTD AVG. \$137.76

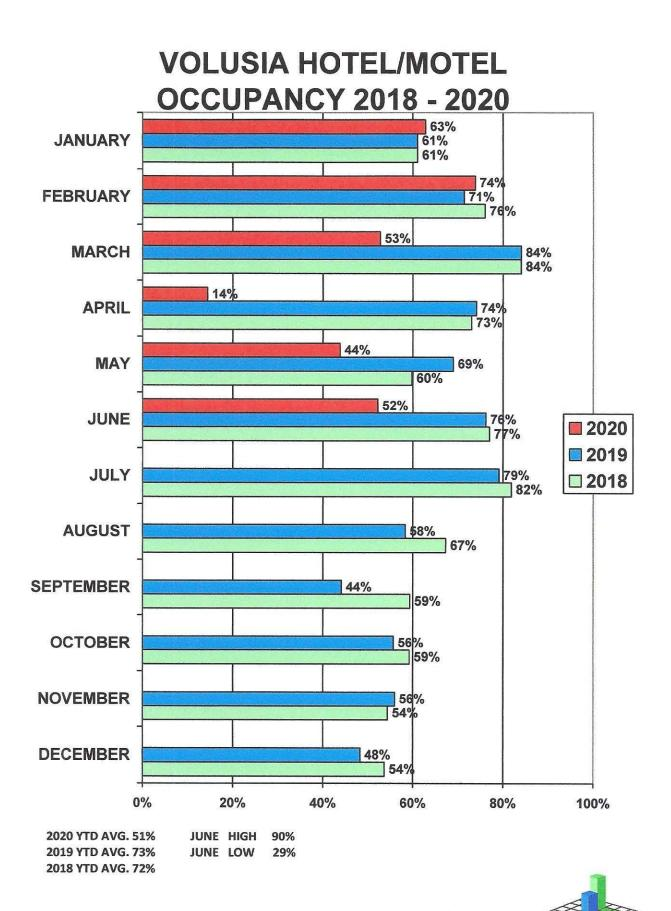


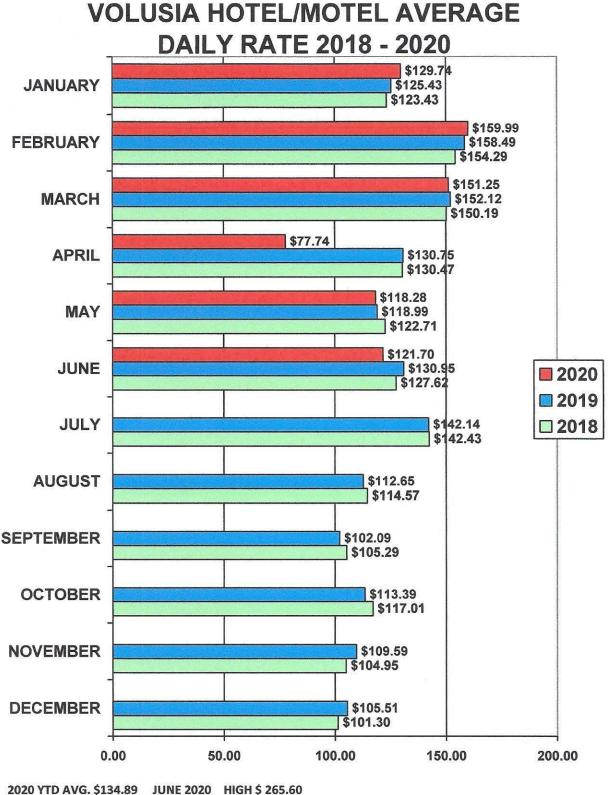




2020 YTD AVG. \$ 68.66 2019 YTD AVG. \$ 98.49 2018 YTD AVG. \$ 96.12

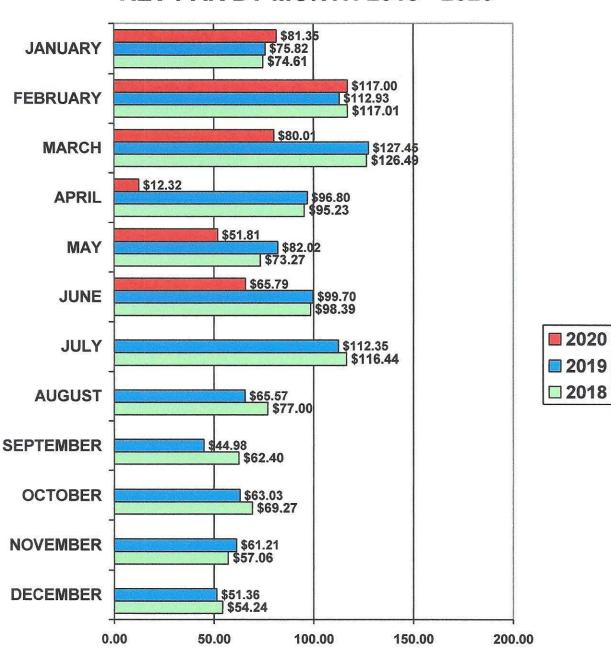






2019 YTD AVG. \$136.78 JUNE 2020 LOW \$ 59.18 2018 YTD AVG. \$135.76

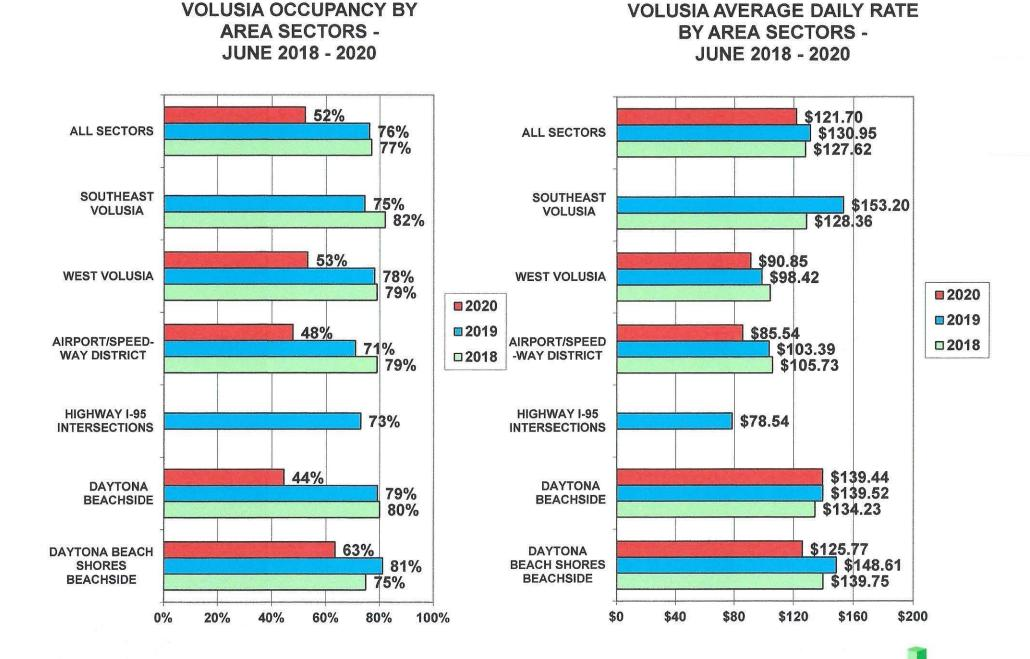




VOLUSIA HOTEL/MOTEL REV PAR BY MONTH 2018 - 2020

2020 YTD AVG. \$ 69.53 2019 YTD AVG. \$ 99.24 2018 YTD AVG. \$ 97.33



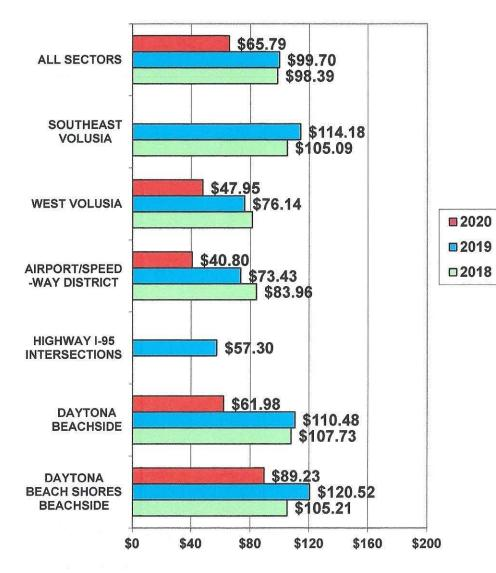


AREA SECTORS WITH FEWER THAN FIVE PROPERTIES REPORTING ARE NOT INCLUDED

Mid-Florida Marketing & Research, Inc.

4

VOLUSIA REV/PAR BY AREA SECTORS -JUNE 2018 - 2020

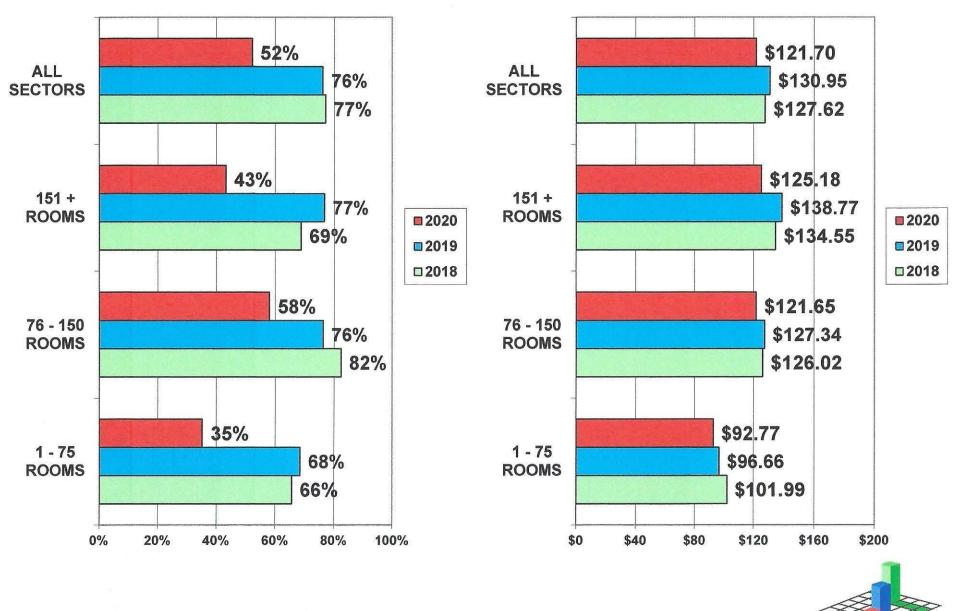


AREA SECTORS WITH FEWER THAN FIVE PROPERTIES REPORTING ARE NOT INCLUDED



VOLUSIA OCCUPANCY BY PROPERTY SIZE -JUNE 2018 - 2020

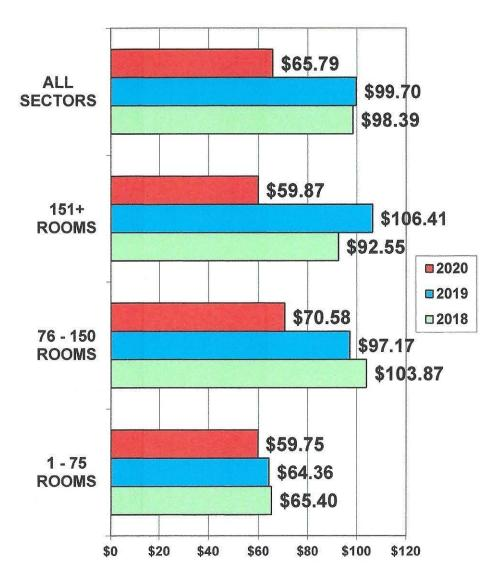
VOLUSIA AVERAGE DAILY RATE BY PROPERTY SIZE -JUNE 2018 - 2020



Mid-Florida Marketing & Research, Inc

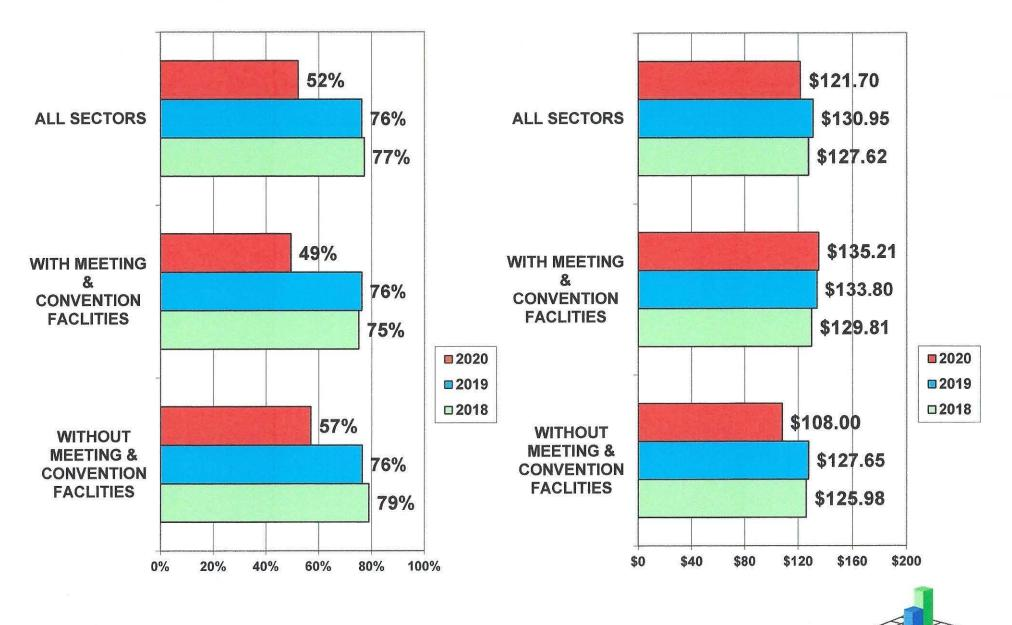
6

VOLUSIA REV/PAR BY PROPERTY SIZE -JUNE 2018 - 2020

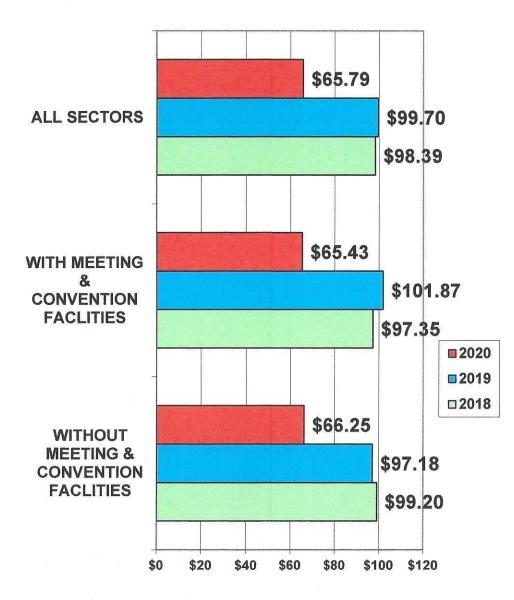


VOLUSIA OCCUPANCY BY MEETING & CONVENTION FACILITIES - JUNE 2018 - 2020

VOLUSIA AVERAGE DAILY RATE BY MEETING & CONVENTION FACILITIES -JUNE 2018 - 2020

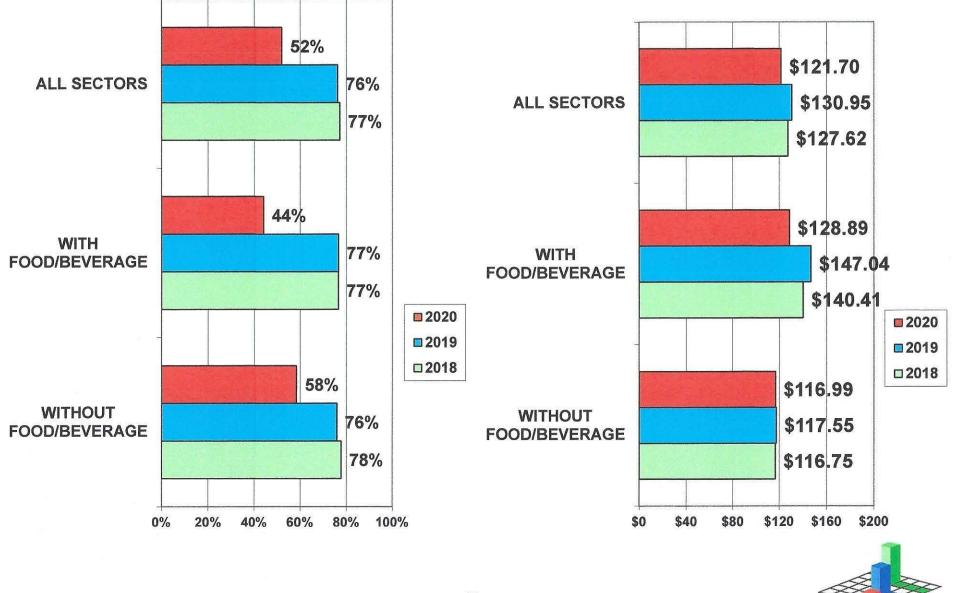


VOLUSIA REV/PAR BY MEETING & CONVENTION FACILITIES - JUNE 2018 - 2020

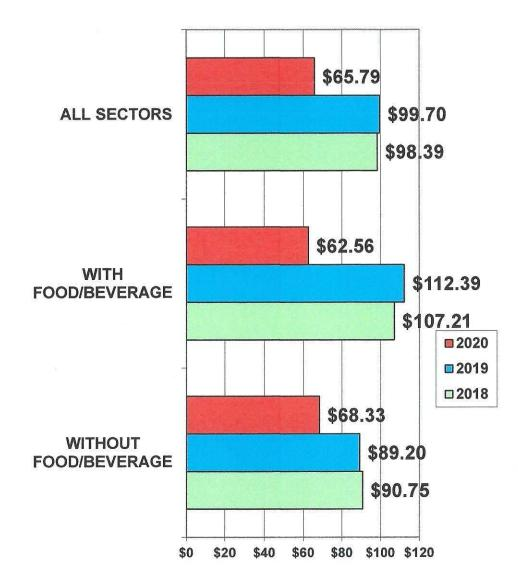


VOLUSIA OCCUPANCY BY FOOD/BEVERAGE -JUNE 2018 - 2020

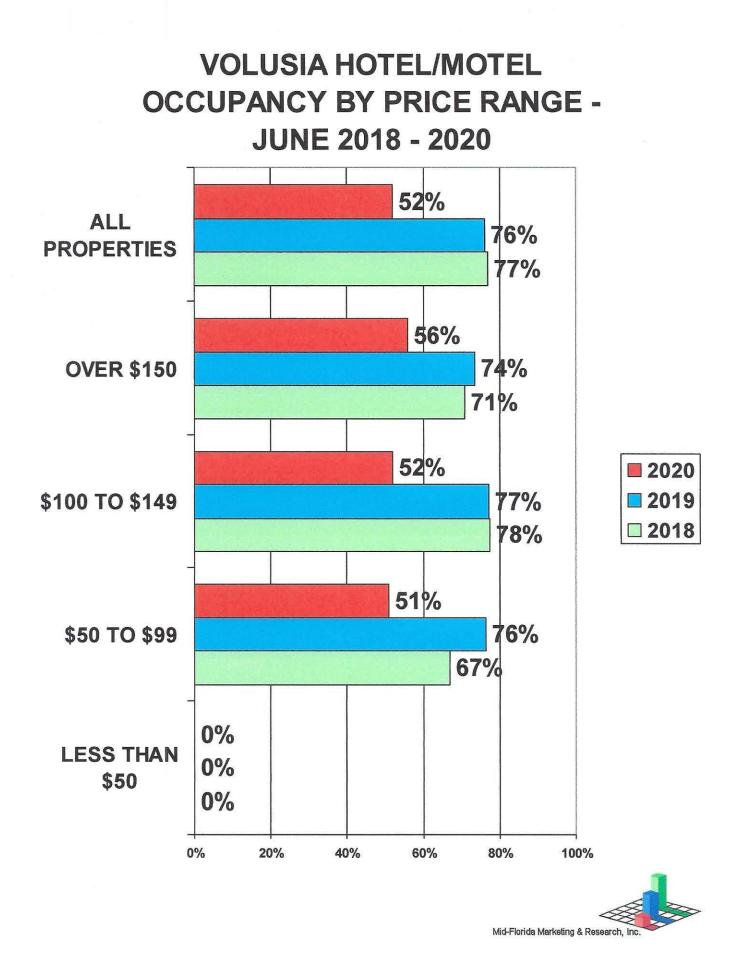
VOLUSIA AVERAGE DAILY RATE BY FOOD/BEVERAGE JUNE 2018 - 2020



VOLUSIA REV/PAR BY FOOD/BEVERAGE -JUNE 2018 - 2020







PARTICIPATING PROPERTIES BY AREA SECTOR

DAYTONA BEACH SHORES BEACHSIDE

MONTHS REPORTING 2020

RMS JAN FEB MAR APR MAY JUNE JULY AUG SEPT OCT NOV DEC


BAHAMA HOUSE	95	х	х	Х	х	Х	х
BEST WESTERN PLUS AKU TIKI	132		х	Х	Х	Х	х
EL CARIBE RESORT & CONF. CENTER	112	Х	Х	Х	Х	Х	Х
HAMPTON DAYTONA SHORES OCEANFRONT	111	Х	Х	Х	CL	Х	Х
HOLIDAY INN EXPRESS AND SUITES OCEANFRONT	100	Х		Х	CL	Х	Х
HYATT PLACE	143	Х		Х	Х	Х	Х
OCEAN COURT MOTEL	33	Х	Х	Х	Х	Х	Х
OCEANSIDE INN	191	Х					
PERRY'S OCEAN EDGE RESORT	200	Х	Х	Х	Х	Х	Х
RESIDENCE INN DAYTONA BEACH OCEANFRONT	105	Х	Х	Х		Х	Х
SHORES RESORT & SPA	212	Х	Х	Х	Х	Х	Х
SUN VIKING LODGE	91	Х	Х	Х	Х	Х	Х
DAYTONA BEACHSIDE							
BEST WESTERN PLUS DAYTONA INN SEABREEZE	96	Х	Х	Х	Х	Х	Х
DAYTONA BEACH REGENCY	98	Х	Х	Х	Х	Х	Х
DAYTONA BEACH RESORT	303	Х					
HARD ROCK HOTEL	200	Х	Х	Х	Х	Х	Х
HILTON DAYTONA BEACH RESORT	742	Х	Х	Х	Х	Х	Х
HILTON GARDEN INN DAYTONA BEACH OCEANFRONT	144	х	Х	Х	Х	Х	Х
HOLIDAY INN & SUITES DAYTONA BEACH ON THE OCEAN	123	х	х	Х	Х	Х	Х
HOLIDAY INN RESORT DAYTONA	188	х	Х	х	Х	х	х
NAUTILUS INN	90	Х	Х	х	CL	х	х
OCEAN BREEZE CLUB HOTEL	206	х	10121	Х	CL	Х	Х
PLAZA RESORT & SPA	322	х	Х	Х	~	Х	Х
SILVER BEACH CLUB	74		Х	Х	CL	Х	х
WYNDHAM OCEAN WALK	127		Х				

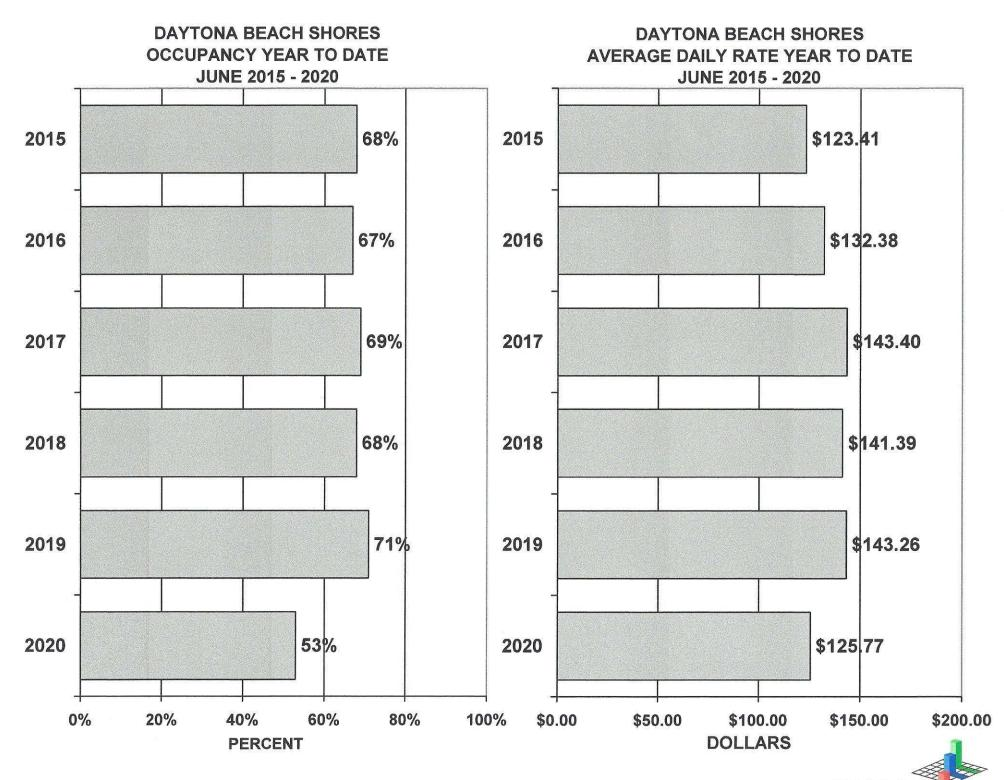
PARTICIPATING PROPERTIES BY AREA SECTOR

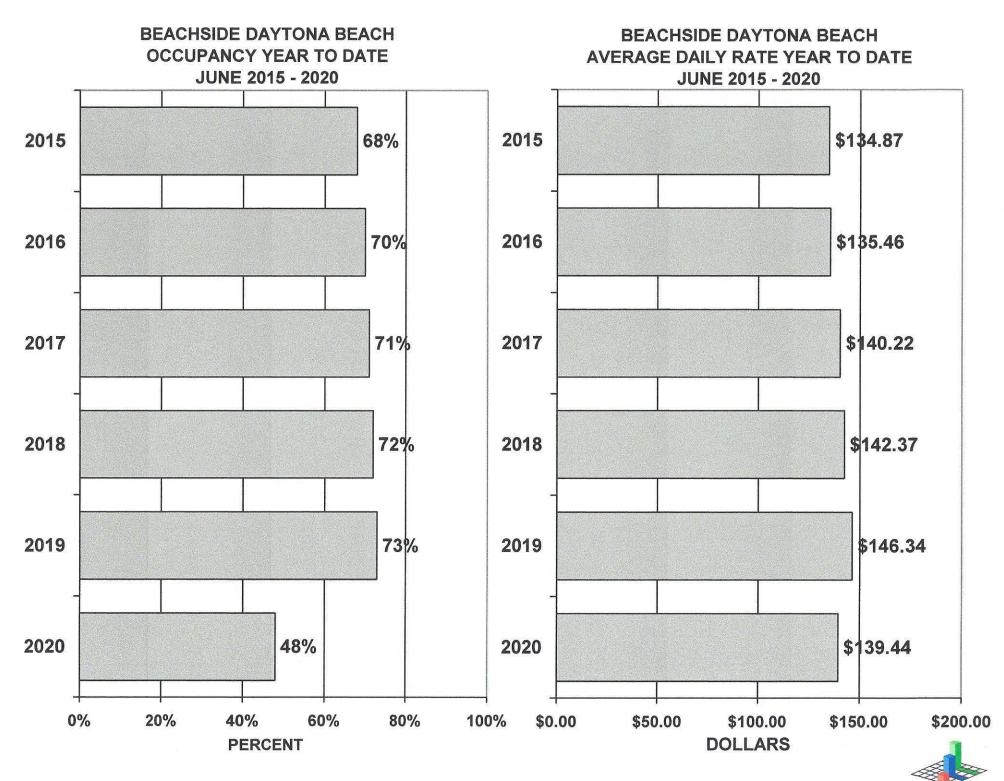
MONTHS REPORTING 2020

	DHO	1.4.51	FFD		400	BRAV			TOCT	NOV	DEC
ORMOND BEACHSIDE	<u>RMS</u>	JAN	FEB	MAR	APR	MAT	JUNE JULY	AUG SEP		<u>NUV</u>	DEC
ORMOND BEACHSIDE											
BEST WESTERN CASTILLO DEL SOL	147	х	х	х	х	х	х				
CHATEAU MAR BEACH RESORT	51	1.6%5	х	х		х	х				
CORAL SANDS OCEAN FRONT	102	х	х			х					
COVE ON ORMOND BEACH	112	х	х	х	х	х	х				
	01.155756										
HIGHWAY I-95 INTERSECTIONS											
BEST WESTERN SPEEDWAY	151	х	х	х	х	х	х				
*COUNTRY INN & SUITES PORT ORANGE	87	x	x	x	CL	x	x				
CLARION INN DESTINATION DAYTONA	79	X	X	X	X	X	x				
LA QUINTA INN	143	x	x	x	X	X	X				
SLEEP INN	82	x	х		10/101						
AIRPORT/SPEEDWAY DISTRICT											
DAYTONA BEACH COURTYARD	122	х	х	х	х	х	х				
DAYTONA BEACH RESIDENCE INN	122	х	Х	х	Х	Х	Х				
HAMPTON INN AIRPORT	122	Х	Х	Х	Х	Х	Х				
HILTON GARDEN INN D B AIRPORT	115	Х	X	Х	CL	Х	X				
HOMEWOOD SUITES	94	Х	Х	Х	Х	Х	Х				
QUALITY INN DAYTONA	64	х	Х	Х	Х	Х	Х				
WEST VOLUSIA											
ALLING HOUSE BED AND BREAKFAST ORANGE CITY	8	Х	Х	Х	Х	Х	Х				
ARTISAN DOWNTOWN	14	х	х	х	CL	Х	Х				
COMFORT INN DELAND	68	х	х	Х	Х	Х	Х				
COURTYARD DELAND	104	х		Х		Х	Х				
DAYS INN ORANGE CITY	37	Х		Х	Х						
HAMPTON INN DEBARY	76	х	Х	Х	Х	Х	Х				
HAMPTON INN DELAND	94	Х	Х	Х	Х	Х	Х				
HOLIDAY IN EXPRESS ORANGE CITY	114	Х	Х	Х	Х	Х	Х				
HONTOON LANDING	18	Х	Х	х	CL	Х	Х				
SE VOLUSIA											
COASTAL WATERS INN	40				CL						
*COUNTRY INN & SUITES PORT ORANGE	87	х	х	х	CL	х	х				
HAMPTON INN	122	x			.		5.4.0%				
INN ON THE AVENUE	6	X	х		х	Х	х				
OCEAN TRILLIUM SUITES	32	x	X	Х	x	x	x				
SPRINGHILL SUITES	114	x	X	x	x	X	X				
		1000	3 1 995	1.000		1999	0.222				

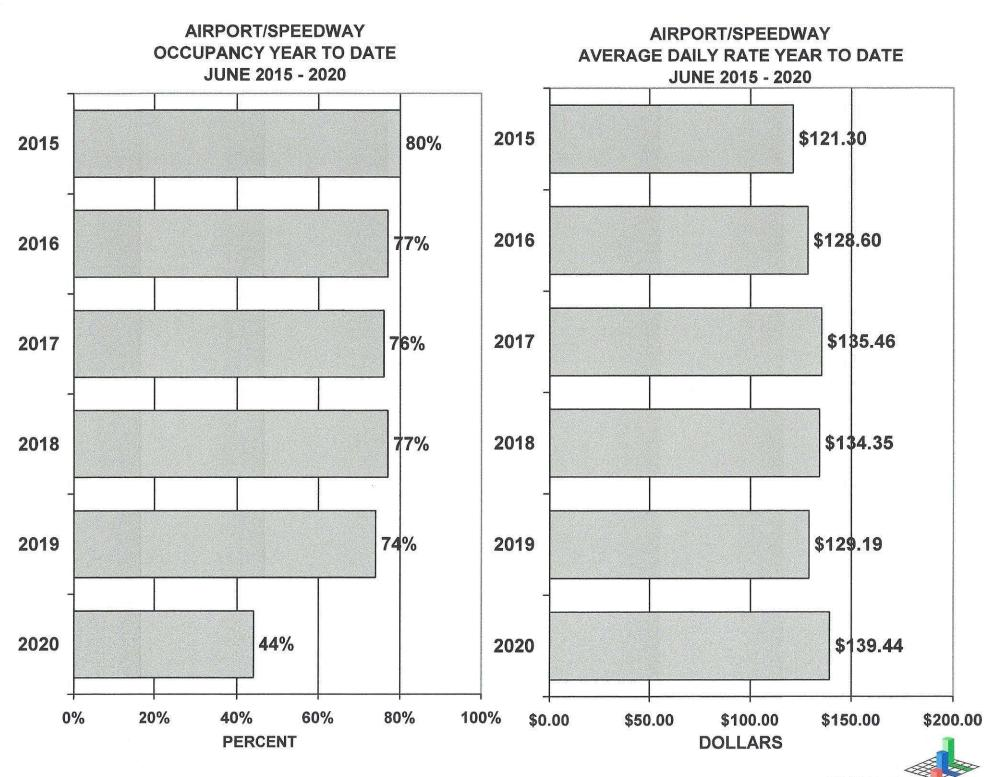
*Country Inn & Suites is listed in Area Sectors Highway I-95 Intersections and SE Volusia CL - Closed for the month







ionaa manaany a rasaaron, inc.



nua maritaring te resolution, mo.