Memo

To:

HAAA

From:

Evelyn Fine

Date:

January 14, 2020

Subject:

November 2019 Occupancy & Average Daily Rate Report

Overall Daytona Beach Area Occupancy stayed about the same, at 53% in November 2019 and 53% in November 2018.

The Daytona Beach Area Average Daily Rate increased about 5%, to \$110.28 in November 2019 from \$104.85 in November 2018.

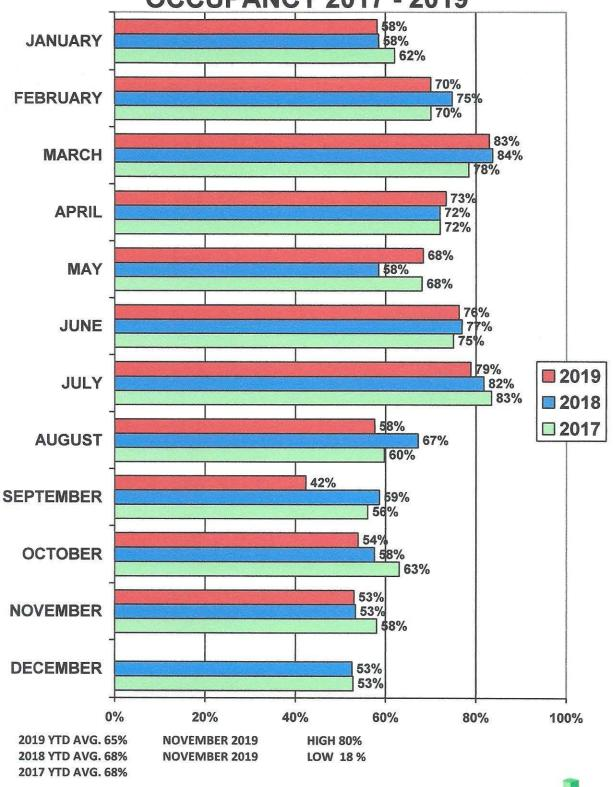
The Daytona Beach Area Revenue per Available Room increased about 6%, to \$58.86 in November 2019 from \$55.36 in November 2018.

Thanksgiving and car events at the Speedway had a positive impact on the Occupancy and Average Daily Rate in November 2019.

EF/LK



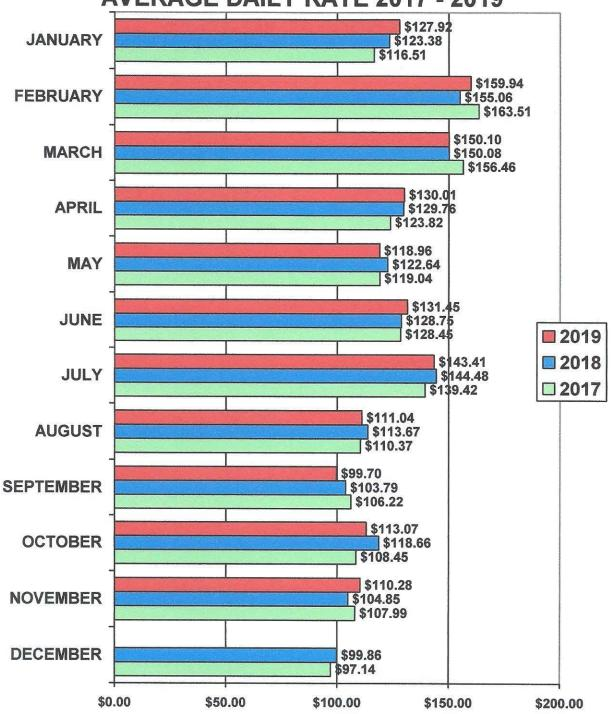
HALIFAX AREA HOTEL/MOTEL OCCUPANCY 2017 - 2019



i



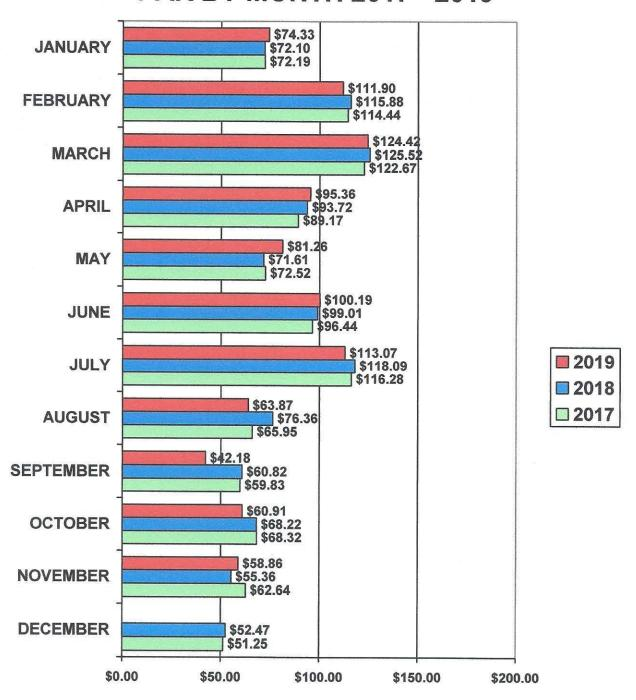
HALIFAX AREA HOTEL/MOTEL AVERAGE DAILY RATE 2017 - 2019



2019 YTD AVG. \$129.70 NOVEMBER 2019 HIGH \$ 160.96 2018 YTD AVG. \$129.36 NOVEMBER 2019 LOW \$ 70.54 2017 YTD AVG. \$126.92



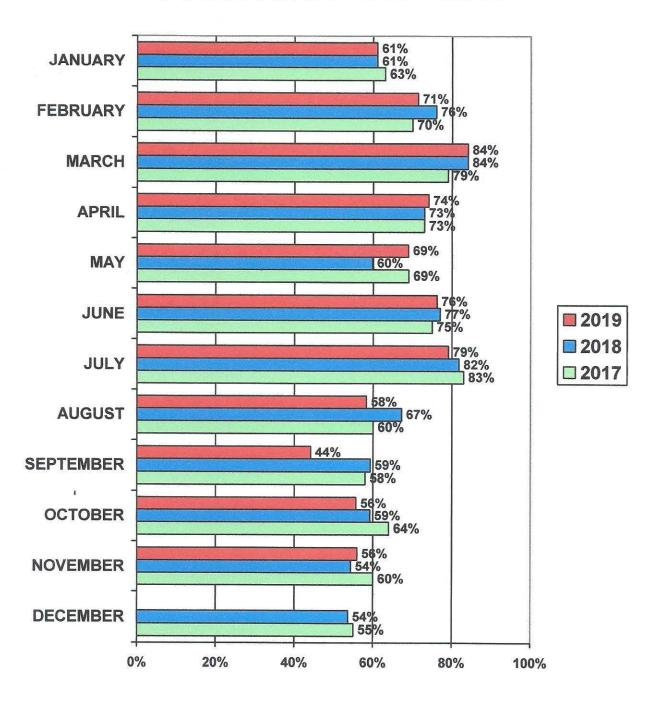
HALIFAX AREA HOTEL/MOTEL REV PAR BY MONTH 2017 - 2019



2019 YTD AVG. \$ 84.58 2018 YTD AVG. \$ 87.91 2017 YTD AVG. \$ 85.23



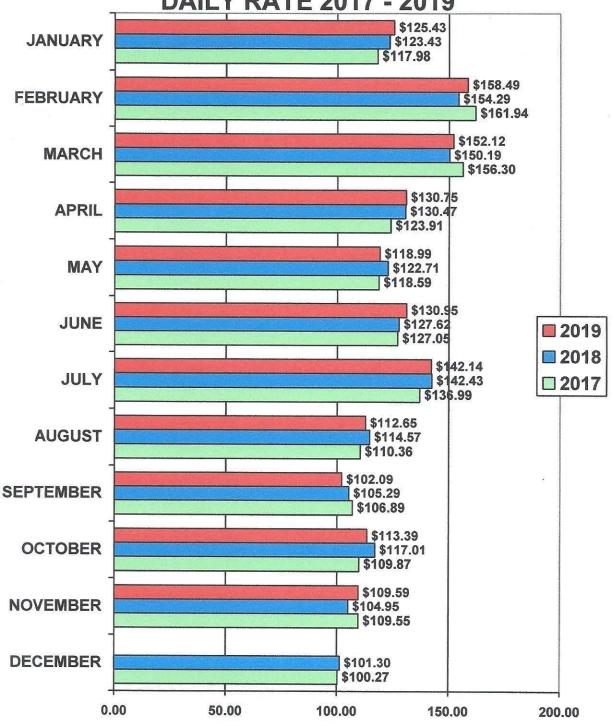
VOLUSIA HOTEL/MOTEL OCCUPANCY 2017 - 2019



2019 YTD AVG. 67% 2018 YTD AVG. 70% 2017 YTD AVG. 69% NOVEMBER 2019 HIGH 89% NOVEMBER 2019 LOW 18%

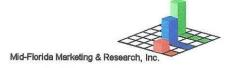


VOLUSIA HOTEL/MOTEL AVERAGE DAILY RATE 2017 - 2019

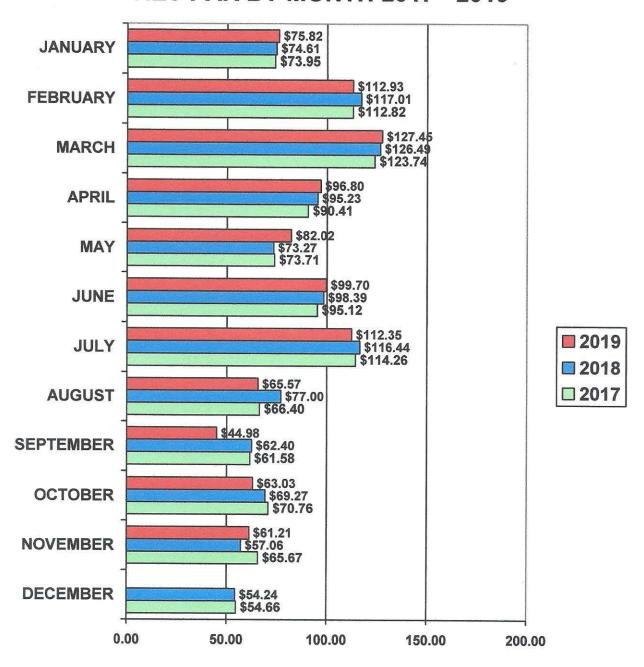


2019 YTD AVG. \$129.65 NOVEMBER 2019 HIGH \$ 160.96 2017 YTD AVG. \$128.02

2018 YTD AVG. \$129.22 NOVEMBER 2019 LOW \$ 62.17



VOLUSIA HOTEL/MOTEL REV PAR BY MONTH 2017 - 2019



2019 YTD AVG. \$ 86.05 2018 YTD AVG. \$ 88.85 2017 YTD AVG. \$ 85.99

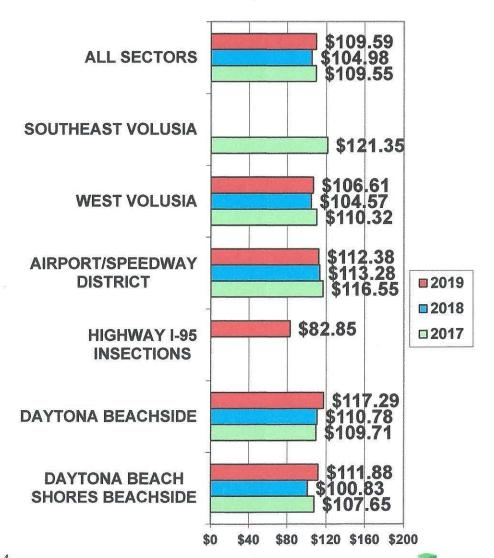


VOLUSIA OCCUPANCY BY AREA SECTORS NOVEMBER 2017 - 2019

56% 54% **ALL SECTORS** 60% **SOUTHEAST VOLUSIA** 58% 81% 76% 82% **WEST VOLUSIA** 69% AIRPORT/SPEEDWAY 65% 77% DISTRICT **2019 2018** 62% HIGHWAY I-95 **2017** INTERSECTIONS 51% L55% DAYTONA BEACHSIDE 58% 49% 47% 33% DAYTONA BEACH SHORES BEACHSIDE 20% 40% 60% 80% 100%

AREA SECTORS WITH FEWER THAN FIVE PROPERTIES REPORTING ARE NOT INCLUDED.

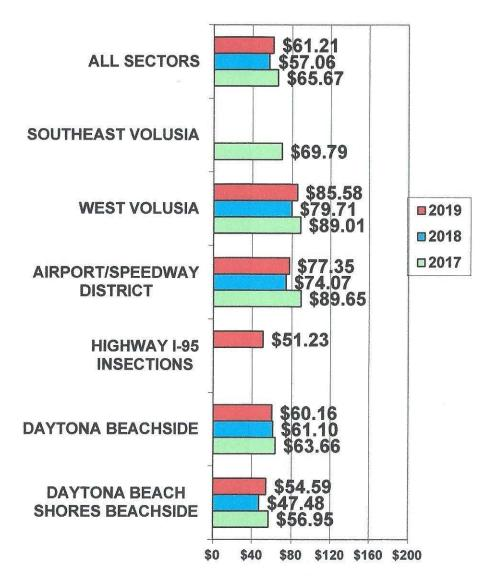
VOLUSIA AVERAGE DAILY RATE BY AREA SECTORS NOVEMBER 2017 - 2019



Mid-Florida Marketing & Research, Inc.

4

VOLUSIA REV PAR BY AREA SECTORS -NOVEMBER 2017 - 2019



AREA SECTORS WITH FEWER THAN FIVE PROPERTIES REPORTING ARE NOT INCLUDED.

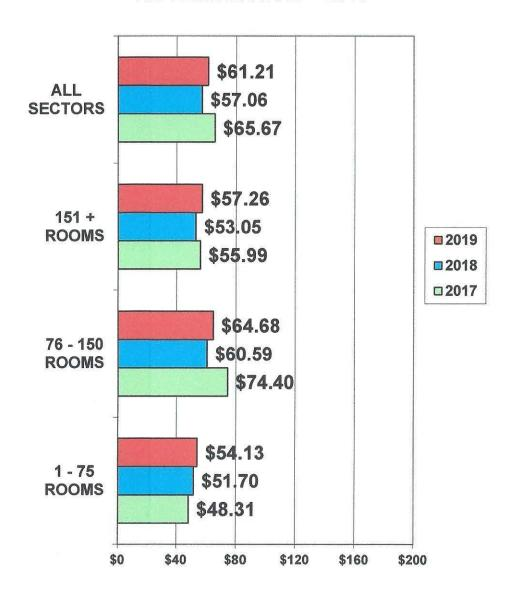


VOLUSIA OCCUPANCY BY PROPERTY SIZE - NOVEMBER 2017 - 2019

VOLUSIA AVERAGE DAILY RATE BY PROPERTY SIZE NOVEMBER 2017 - 2019

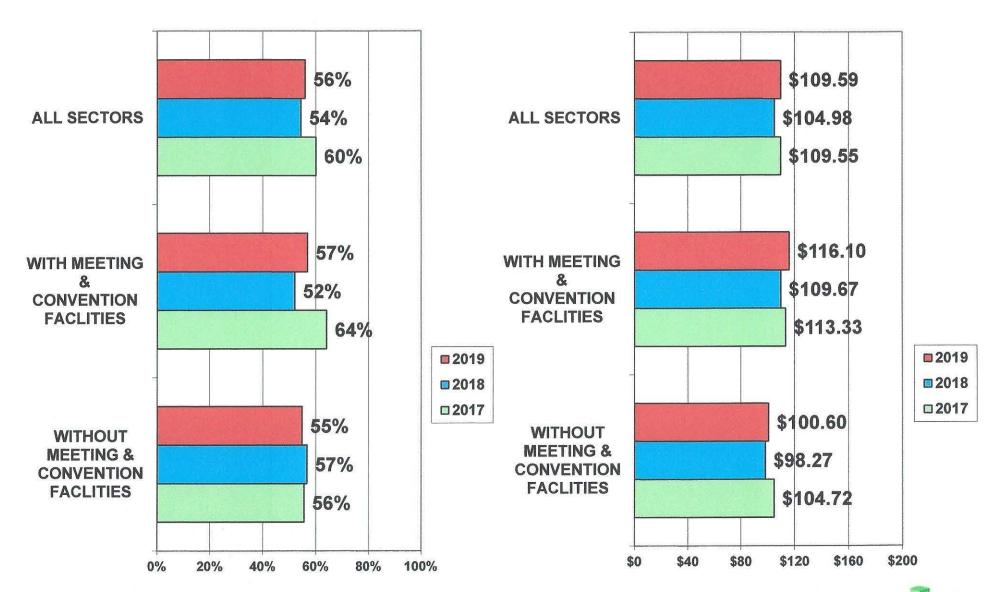


VOLUSIA REV PAR BY PROPERTY SIZE -NOVEMBER 2017 - 2019

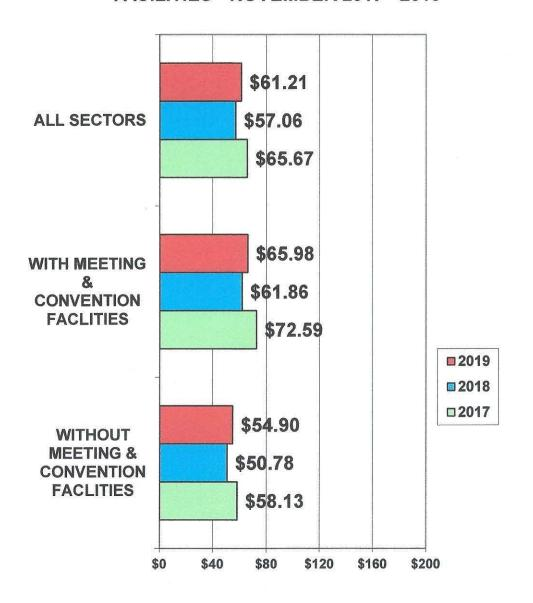


VOLUSIA OCCUPANCY BY MEETING & CONVENTION FACILITIES NOVEMBER 2017 - 2019

VOLUSIA AVERAGE DAILY RATE BY MEETING & CONVENTION FACILITIES - NOVEMBER 2017 - 2019

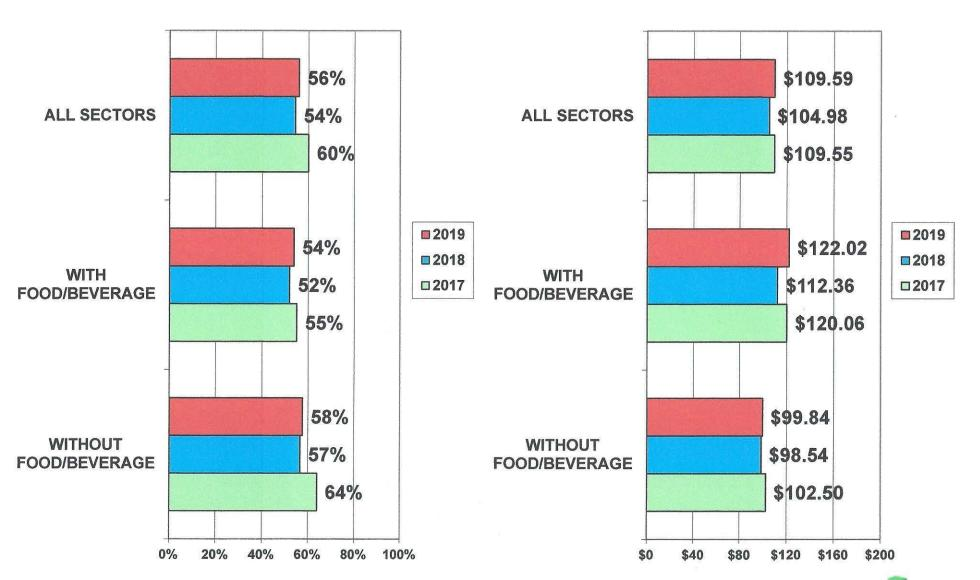


VOLUSIA REV PAR BY MEETING & CONVENTION FACILITIES - NOVEMBER 2017 - 2019

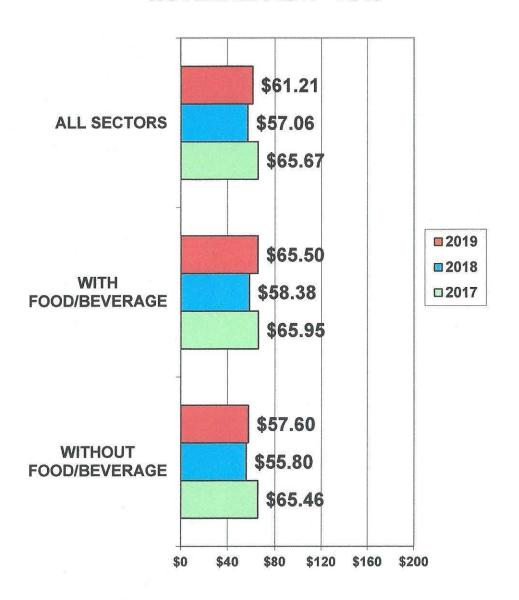


FOOD/BEVERAGE -NOVEMBER 2017 - 2019

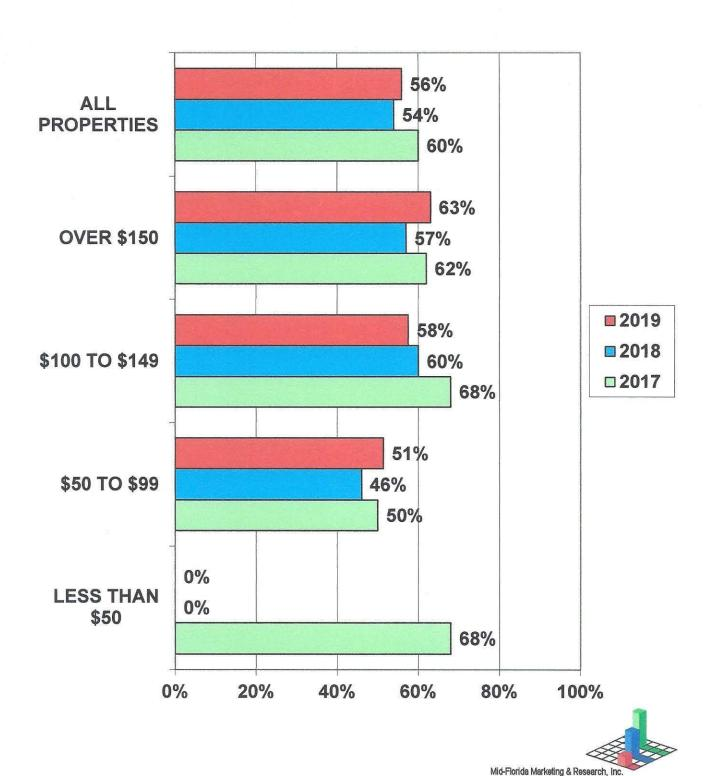
VOLUSIA AVERAGE DAILY RATE BY FOOD/BEVERAGE NOVEMBER 2017 - 2019



VOLUSIA REV PAR BY FOOD/BEVERAGE NOVEMBER 2017 - 2019

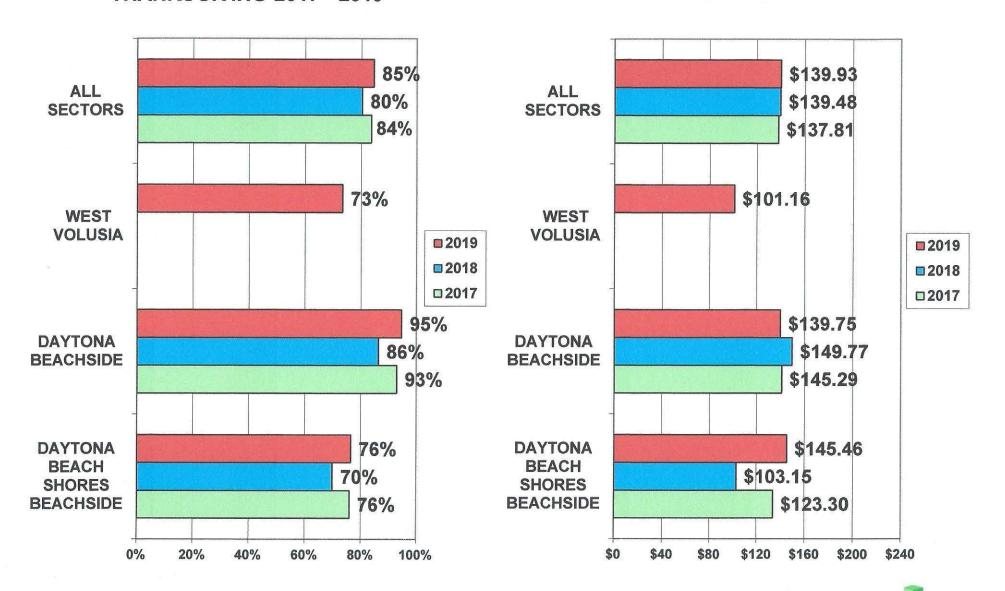


VOLUSIA HOTEL/MOTEL OCCUPANCY BY PRICE RANGE NOVEMBER 2017 - 2019



VOLUSIA OCCUPANCY BY AREA SECTORS -THANKSGIVING 2017 - 2019

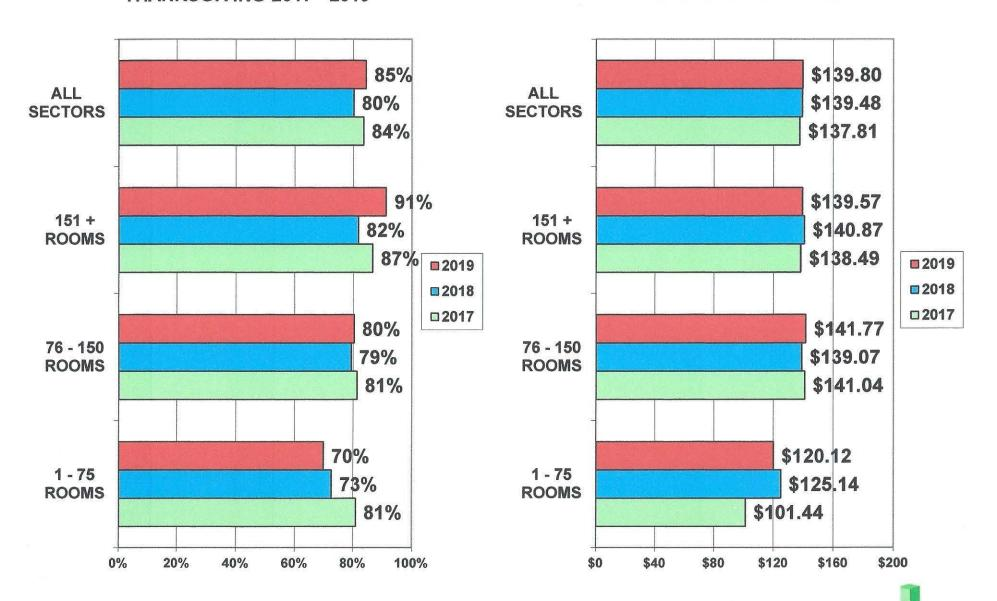
VOLUSIA AVERAGE DAILY RATE BY AREA SECTORS -THANKSGIVING 2017 - 2019



VOLUSIA OCCUPANCY BY PROPERTY SIZE - THANKSGIVING 2017 - 2019

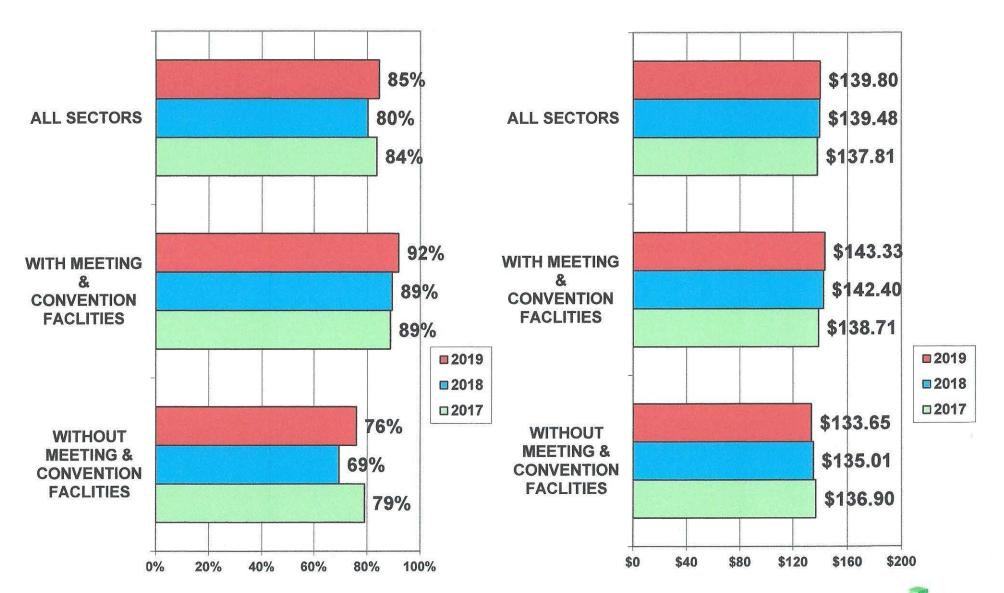
VOLUSIA AVERAGE DAILY RATE BY PROPERTY SIZE THANKSGIVING 2017 - 2019

Mid-Florida Marketing & Research, Inc.



VOLUSIA OCCUPANCY BY MEETING & CONVENTION FACILITIES THANKSGIVING 2017 - 2019

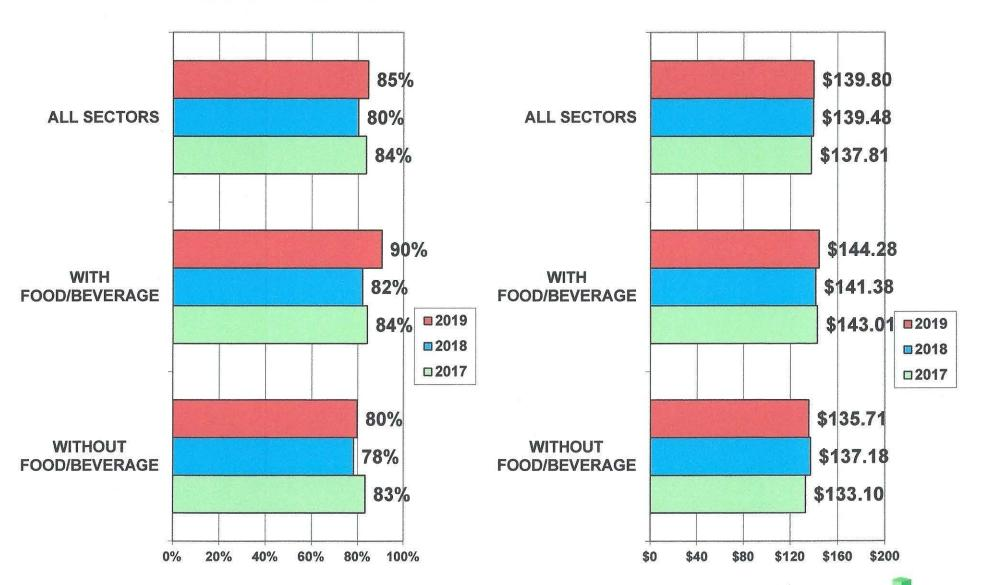
VOLUSIA AVERAGE DAILY RATE BY MEETING & CONVENTION FACILITIES - THANKSGIVING 2017 - 2019





VOLUSIA OCCUPANCY BY FOOD/BEVERAGE -THANKSGIVING 2017 - 2019

VOLUSIA AVERAGE DAILY RATE BY FOOD/BEVERAGE THANKSGIVING 2017 - 2019



PARTICIPATING PROPERTIES BY AREA SECTOR

MONTHS REPORTING 2019

	RMS	JAN	FEB	MAR	APR	MAY	JUNE	JULY	AUG	SEPT	OCT	NOV	DEC
DAYTONA BEACH SHORES BEACHSIDE									-		-		
BAHAMA HOUSE	95	Х	Х	Х	Х	Х	Х	Х	Х	Х	Х	Х	
BEST WESTERN PLUS AKU TIKI	132	X	X	X			X	X			X	X	
EL CARIBE RESORT & CONF. CENTER	112	X	X	X	X	X	X	X	X	X	X	X	
HAMPTON DAYTONA SHORES OCEANFRONT	111	X	X	X	X	X	X	X	X	X	X	X	
HOLIDAY INN EXPRESS AND SUITES OCEANFRONT	100	X	X	X	X	X	X	X	X	X	X	X	
HYATT PLACE	143	X	X	X	X	X	X		X	X	X	X	
OCEAN COURT MOTEL	33	X	X	X	X	X	X	X	X	X	X	X	
OCEANSIDE INN	191	X	X	X	Х	X			X	Х	X	X	
PERRY'S OCEAN EDGE RESORT	200	X	X	X	X	X	X	X	X	Х	X	Х	
RESIDENCE INN DAYTONA BEACH OCEANFRONT	105	X	X	X	Х	X	X	X	X	X	X	X	
SHORES RESORT & SPA	212	X	Х	Х	Х	Х	Х	X	X	X	X	Х	
SUN VIKING LODGE	91	Х	X	Х	X	Х	X	X	X	Х	X	Х	
DAYTONA BEACHSIDE													
BEST WESTERN DAYTONA INN SEABREEZE	96	X	X		X	X	X	X	X	X	X		
DAYTONA BEACH REGENCY	98	X	X	X	X	X	X	X	X	X	X	X	
DAYTONA BEACH RESORT	303	X	X	X	X	X	X	X	X	X	X	X	
HARD ROCK HOTEL	200	X	X	X	X	X	X	X	X	X	X	X	
HILTON DAYTONA BEACH RESORT	742	X	X	X	X	X	X	X	X	X	X	X	
HILTON GARDEN INN DAYTONA BEACH OCEANFRONT	144	X	X	X	Χ	X	X	X	X	X	X	X	
HOLIDAY INN & SUITES DAYTONA BEACH ON THE OCEAN	123	X	X	X	X	X	X	X	X	X	X	X	
HOLIDAY INN RESORT DAYTONA	188	X	X	X	X	X	X	X	X	X	X	X	
NAUTILUS INN	90	X	X	X	X	X	X	X	X	X	X	X	
OCEAN BREEZE CLUB HOTEL	206	X	X	X	X	X	X	X	X	X	X	X	
PLAZA RESORT & SPA	322	X	X	X	Х	X	X	X	X	X	X	Х	
SILVER BEACH CLUB	74	X	X			X							
WYNDHAM OCEAN WALK	127	X	X		X	X		X	X	X			

PARTICIPATING PROPERTIES BY AREA SECTOR

MONTHS REPORTING 2019

	RMS	JAN	FEB	MAR	APR	MAY	JUNE	JULY	AUG	SEPT	ОСТ	NOV	DEC
ORMOND BEACHSIDE													
BEST WESTERN CASTILLO DEL SOL	147	Х	Х	Х	Х	Х	Х	Х	Х	Х	Х	Х	
CORAL SANDS OCEAN FRONT	102	Х	X	Х		X	Х		7.0	X	Х	Х	
COVE ON ORMOND BEACH	112	Х	Х	X	Х		X	Х	Х	Х	Х	Х	
HIGHWAY I-95 INTERSECTIONS													
BEST WESTERN SPEEDWAY	151	Х	Х	Х	Х	Х	Х	Х	Х	Х	Х	Х	
*COUNTRY INN & SUITES PORT ORANGE	87	X	X	X	Х	X	X	X	Х	Х	X	X	
CLARION INN DESTINATION DAYTONA	79		Х	X	Х		X	X	X	Х	X	Х	
LA QUINTA INN	143		Х	Х	Х	X	Х		Х	Х	Х	Х	
SLEEP INN	82	X	X	Х	Х	Х	Х	X	X	X	X	Х	
AIRPORT/SPEEDWAY DISTRICT													
DAYTONA BEACH COURTYARD	122	Х	X	Х	х	Х	Х	х	Х	х	х	v	
DAYTONA BEACH RESIDENCE INN	122	X	X	X	X	X	X	X	×	X	X	X	
HAMPTON INN AIRPORT	122	X	X	X	X	X	X	X	X	X	X	X	
HILTON GARDEN INN D B AIRPORT	115	X	X	X	X	X	X	X	X	X	X	X	
HOMEWOOD SUITES	94	X	X	X	X	X	X	X	X	X	X	X	
QUALITY INN DAYTONA	64	X	X	X	X	X	X	X	X	X	X	X	
	04			^	^	^	^	^	^	^	^	^	
WEST VOLUSIA													
ALLING HOUSE BED AND BREAKFAST ORANGE CITY	8	Х	Х	Х	Х	Х	Х	Х	Х	Х	Х	Х	
ARTISAN DOWNTOWN	14	X	Х	Х	х	X	Х	Х	X	Х	Х	X	
COMFORT INN DELAND	68	X	X	X	X	Х	X	Х	Х	X	Х	X	
COURTYARD DELAND	104			X	X	X	Х	X	Х	Х	Х	X	
DAYS INN ORANGE CITY	37		Х									X	
HAMPTON INN DEBARY	76	X	X	X	X	Х	X	Х	X	Х	X	Х	
HAMPTON INN DELAND	94	X	X	X	X	X	Χ	X	X	Х	Х	Х	
HOLIDAY IN EXPRESS ORANGE CITY	114	X	X	X	X	X	X	X	Х	X	Х	Х	
HONTOON LANDING	18	X	X	X	X	X	X	X	X	X	X		
SE VOLUSIA													
BEST WESTERN HOTEL	101	х	Х	Х	Х	Х	Х	Х	Х	Х			
COASTAL WATERS INN	40	2,93	Х	503	Х	X	X	X	100000	53			
*COUNTRY INN & SUITES PORT ORANGE	87	X	X	Х	Х	X	Х	Х	Х	Х	Х	Х	
HAMPTON INN	122	Х	Х	X			Х	5.7		53	16.21	63	
INN ON THE AVENUE	6		X	X	X	Х		Х			Х	Х	
OCEAN TRILLIUM SUITES	32	X	X	X	X	X	X	X			Х	X	
SPRINGHILL SUITES	114			Х	X	X	X	Х	X	X	X		

^{*}Country Inn & Suites is listed in Area Sectors Highway I-95 Intersections and SE Volusia

