Memo

To:

HAAA

From:

Evelyn Fine

Date:

December 5, 2019

Subject:

October 2019 Occupancy & Average Daily Rate Report

Overall Daytona Beach Area Occupancy decreased about 6%, to 54% in October 2019 from 58% in October 2018.

The Daytona Beach Area Average Daily Rate decreased about 5%, to \$113.07 in October 2019 from \$118.66 in October 2018.

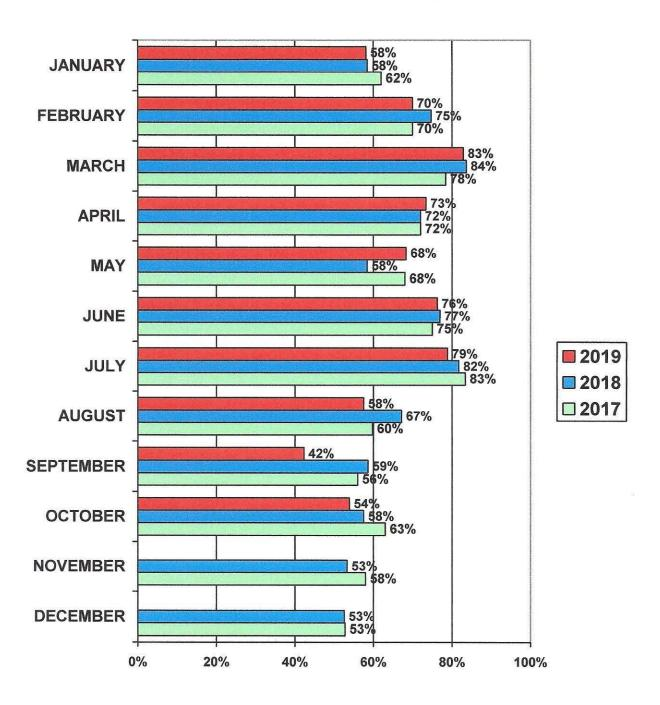
The Daytona Beach Area Revenue per Available Room decreased about 11%, to \$60.91 in October 2019 from \$68.22 in October 2018.

Poor weather had a negative impact during Biketoberfest.

EF/LK



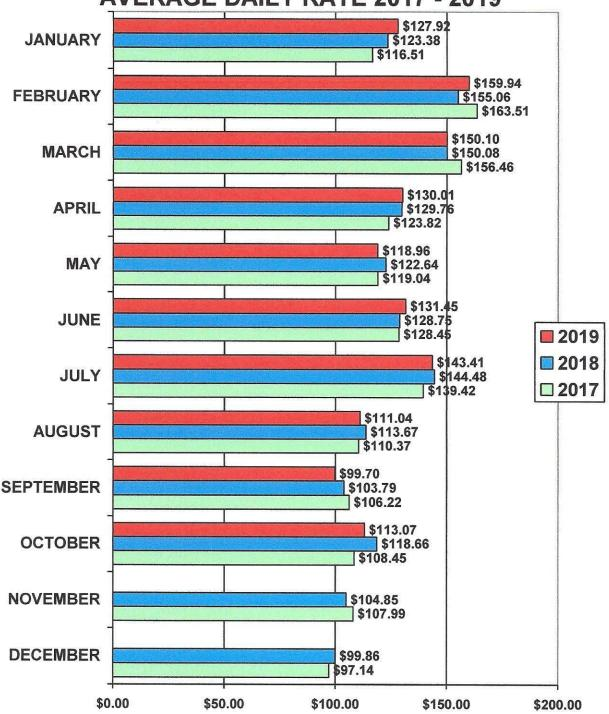
HALIFAX AREA HOTEL/MOTEL OCCUPANCY 2017 - 2019




2019 YTD AVG. 66% 2018 YTD AVG. 69% 2017 YTD AVG. 69% OCTOBER 2019 HIGH 88% OCTOBER 2019 LOW 24 %



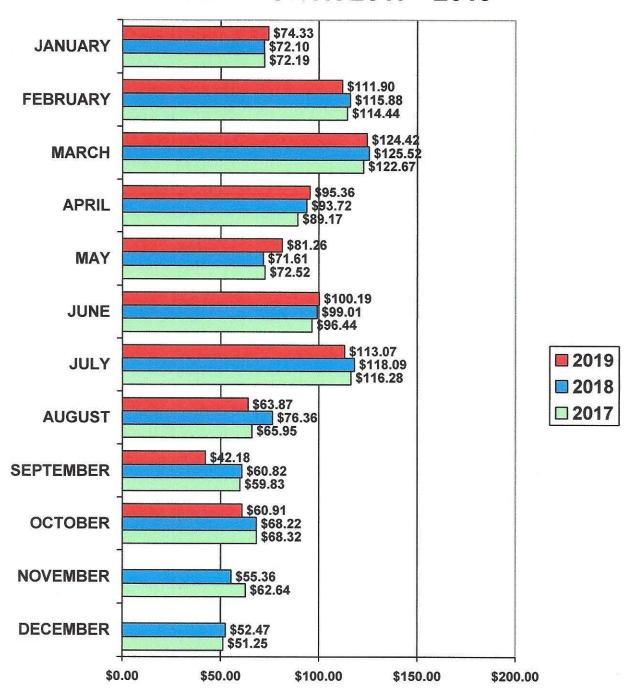
HALIFAX AREA HOTEL/MOTEL AVERAGE DAILY RATE 2017 - 2019



2019 YTD AVG. \$131.23 OCTOBER 2019 HIGH \$ 167.22 2018 YTD AVG. \$131.19 OCTOBER 2019 LOW \$ 66.65 2017 YTD AVG. \$128.44



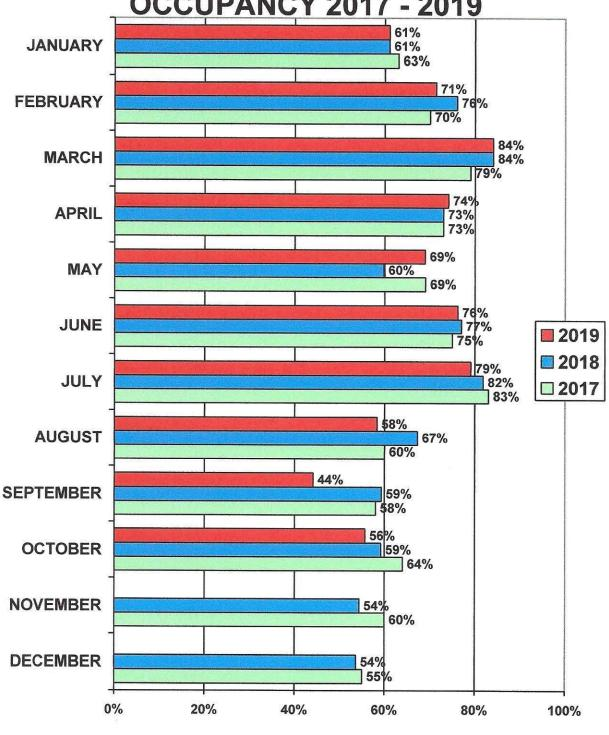
HALIFAX AREA HOTEL/MOTEL REV PAR BY MONTH 2017 - 2019



2019 YTD AVG. \$ 87.11 2018 YTD AVG. \$ 90.74 2017 YTD AVG. \$ 87.36



VOLUSIA HOTEL/MOTEL OCCUPANCY 2017 - 2019

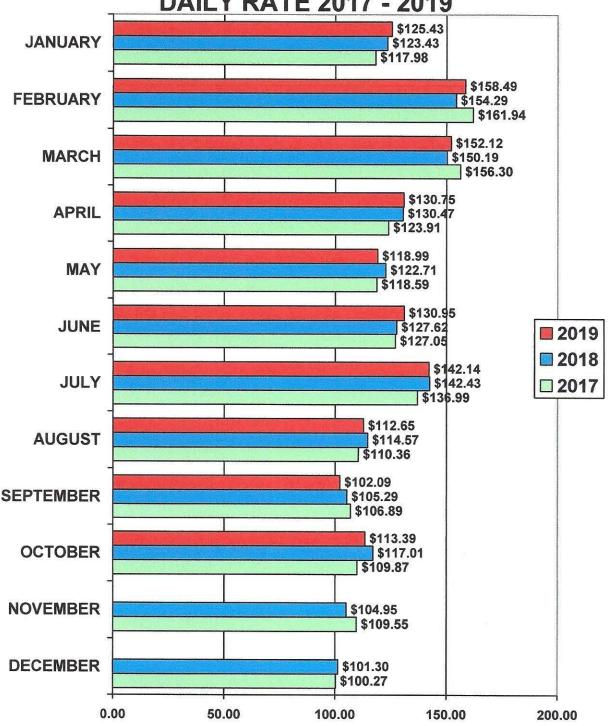


2019 YTD AVG. 67% 2018 YTD AVG. 70% OCTOBER 2019 HIGH 88% OCTOBER 2019 LOW 24%

2017 YTD AVG. 69%



VOLUSIA HOTEL/MOTEL AVERAGE DAILY RATE 2017 - 2019

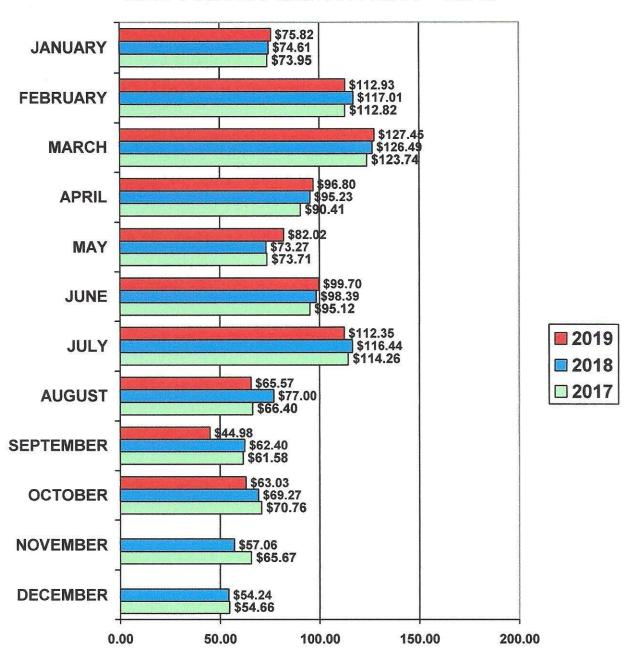


2018 YTD AVG. \$130.80 OCTOBER 2019 LOW \$ 66.65 2017 YTD AVG. \$128.02

2019 YTD AVG. \$131.22 OCTOBER 2019 HIGH \$ 231.88



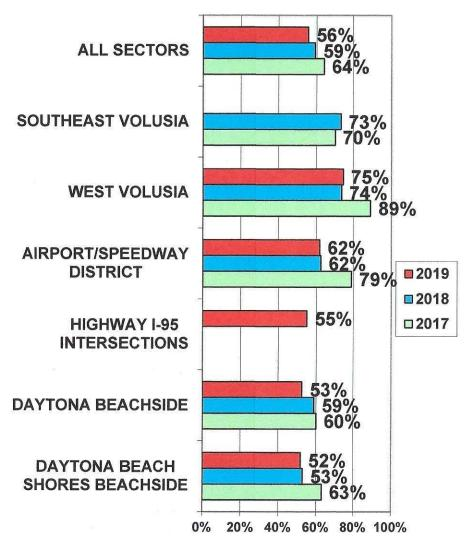
VOLUSIA HOTEL/MOTEL REV PAR BY MONTH 2017 - 2019



2019 YTD AVG. \$ 88.39 2018 YTD AVG. \$ 91.53 2017 YTD AVG. \$ 87.93

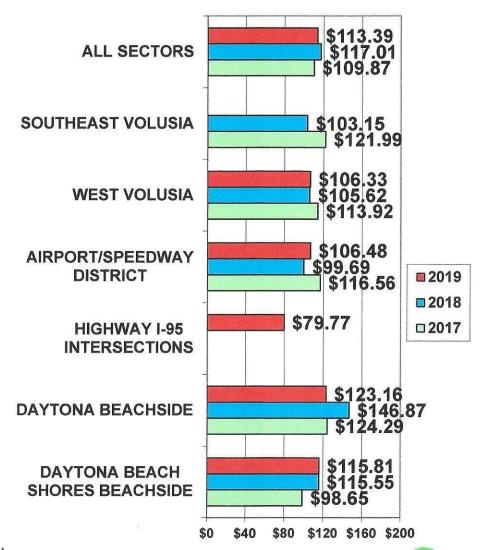


VOLUSIA OCCUPANCY BY AREA SECTORS -OCTOBER 2017 - 2019

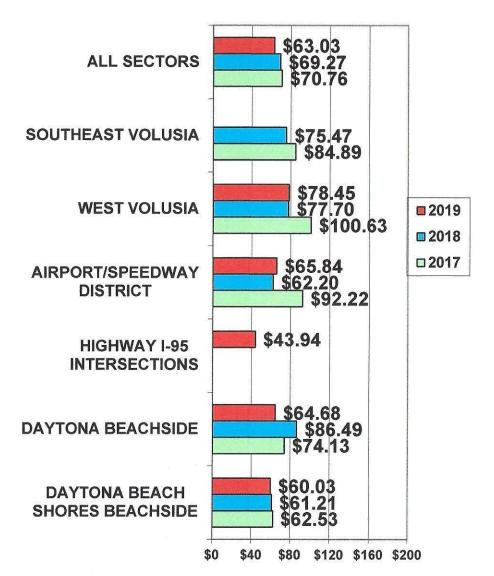


AREA SECTORS WITH FEWER THAN FIVE PROPERTIES REPORTING ARE NOT INCLUDED.

VOLUSIA AVERAGE DAILY RATE BY AREA SECTORS OCTOBER 2017 - 2019



VOLUSIA REV PAR BY AREA SECTORS -OCTOBER 2017 - 2019

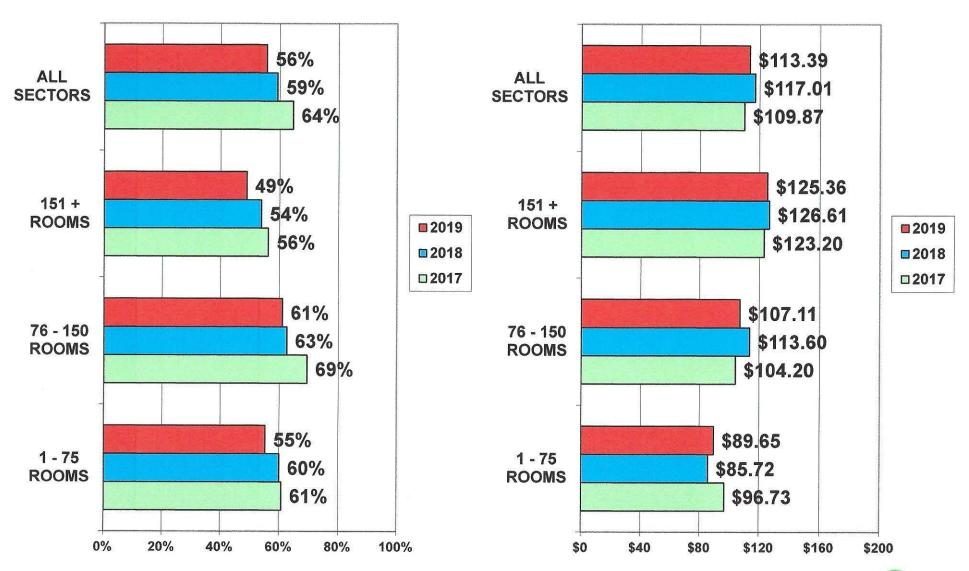


AREA SECTORS WITH FEWER THAN FIVE PROPERTIES REPORTING ARE NOT INCLUDED.

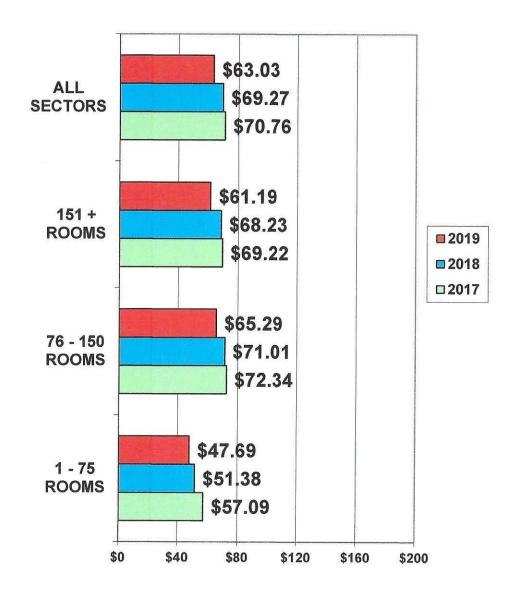


VOLUSIA OCCUPANCY BY PROPERTY SIZE - OCTOBER 2017 - 2019

VOLUSIA AVERAGE DAILY RATE BY PROPERTY SIZE OCTOBER 2017 - 2019

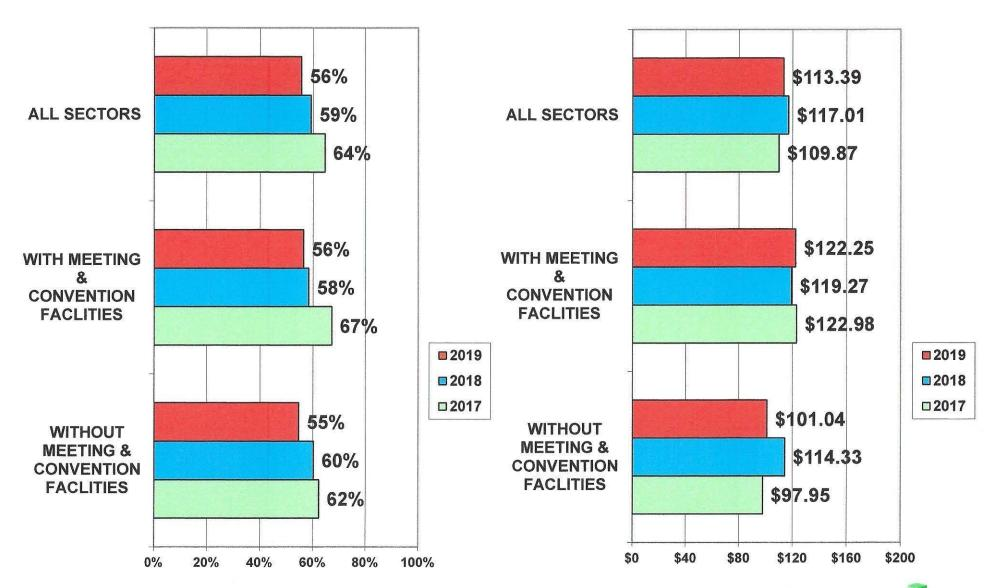


VOLUSIA REV PAR BY PROPERTY SIZE -OCTOBER 2017 - 2019

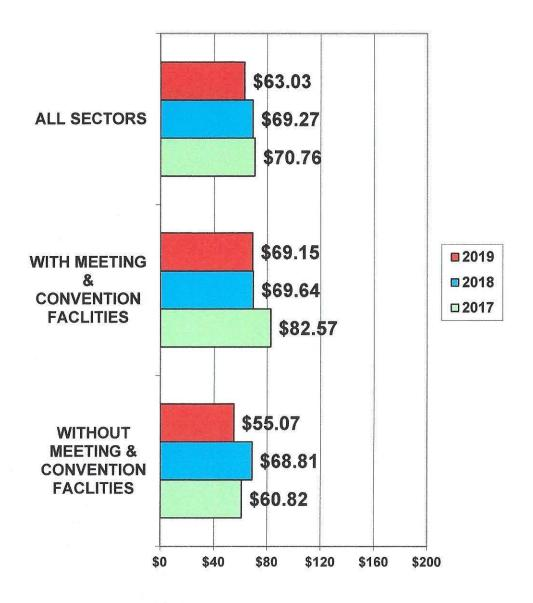


VOLUSIA OCCUPANCY BY MEETING & CONVENTION FACILITIES OCTOBER 2017 - 2019

VOLUSIA AVERAGE DAILY RATE BY MEETING & CONVENTION FACILITIES - OCTOBER 2017 - 2019

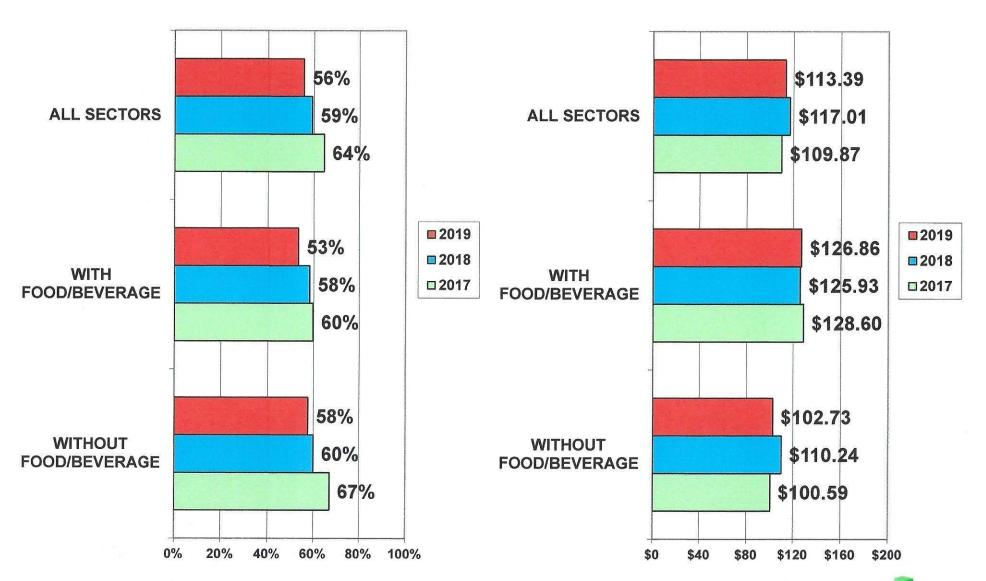


VOLUSIA REV PAR BY MEETING & CONVENTION FACILITIES - OCTOBER 2017 - 2019

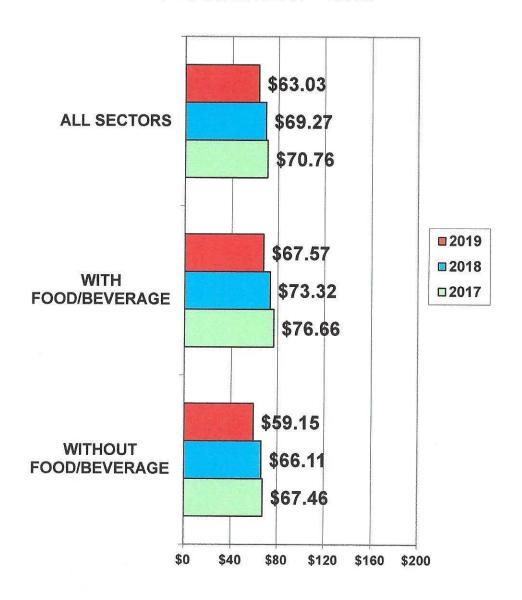


VOLUSIA OCCUPANCY BY FOOD/BEVERAGE -OCTOBER 2017 - 2019

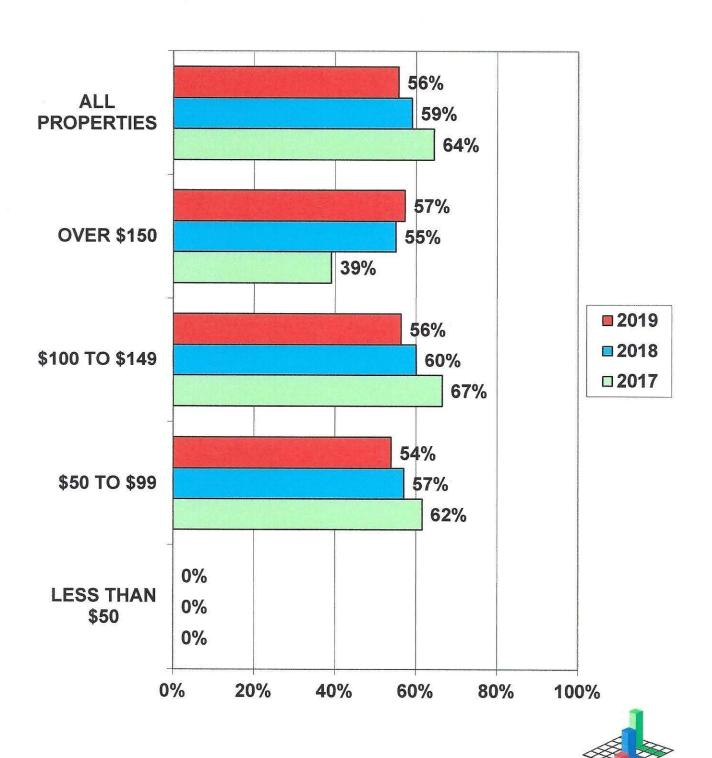
VOLUSIA AVERAGE DAILY RATE BY FOOD/BEVERAGE OCTOBER 2017 - 2019



VOLUSIA REV PAR BY FOOD/BEVERAGE OCTOBER 2017 - 2019



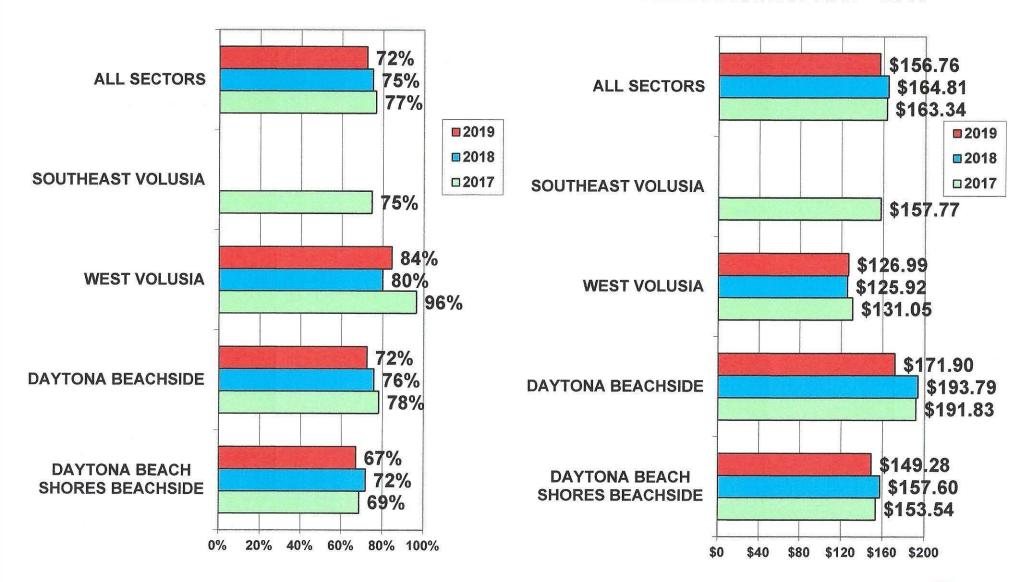
VOLUSIA HOTEL/MOTEL OCCUPANCY BY PRICE RANGE OCTOBER 2017 - 2019



Mid-Florida Marketing & Research, Inc.

VOLUSIA OCCUPANCY BY AREA SECTORS BIKETOBERFEST 2017 - 2019

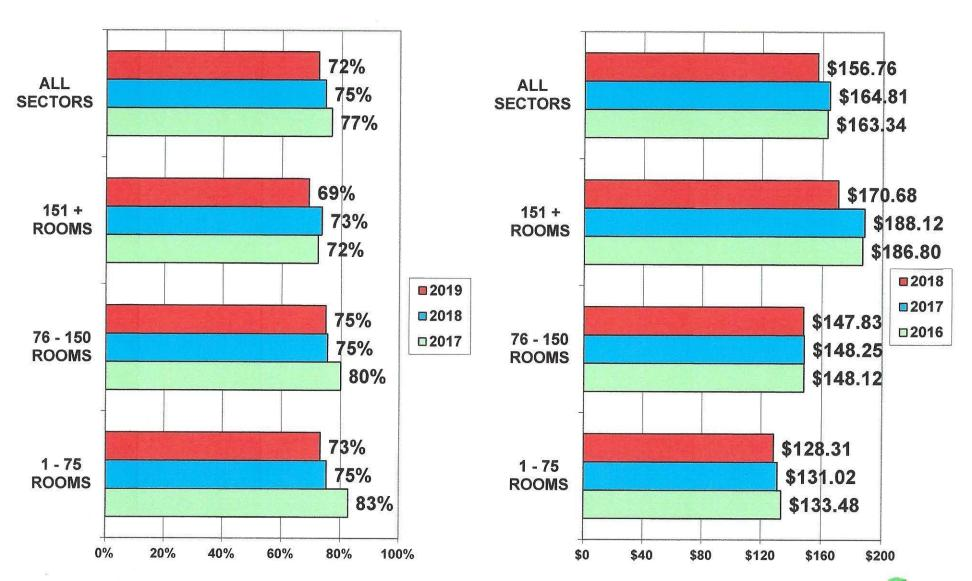
VOLUSIA OCCUPANCY BY AREA SECTORS -BIKETOBERFEST 2017 - 2019





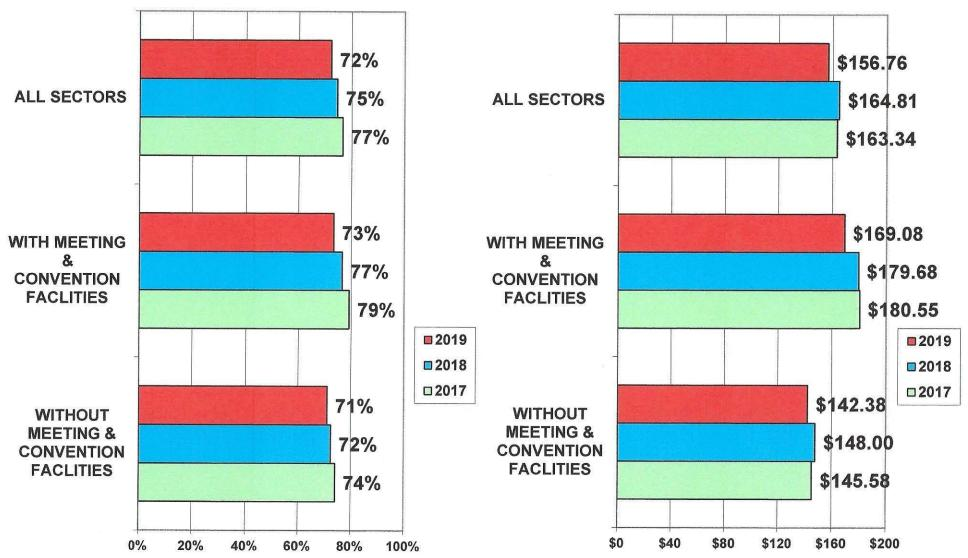
VOLUSIA OCCUPANCY BY PROPERTY SIZE BIKETOBERFEST 2017 - 2019

VOLUSIA AVERAGE DAILY RATE BY PROPERTY SIZE BIKETOBERFEST 2017 - 2019



VOLUSIA OCCUPANCY BY MEETING & CONVENTION FACILITIES BIKETOBERFEST 2017 - 2019

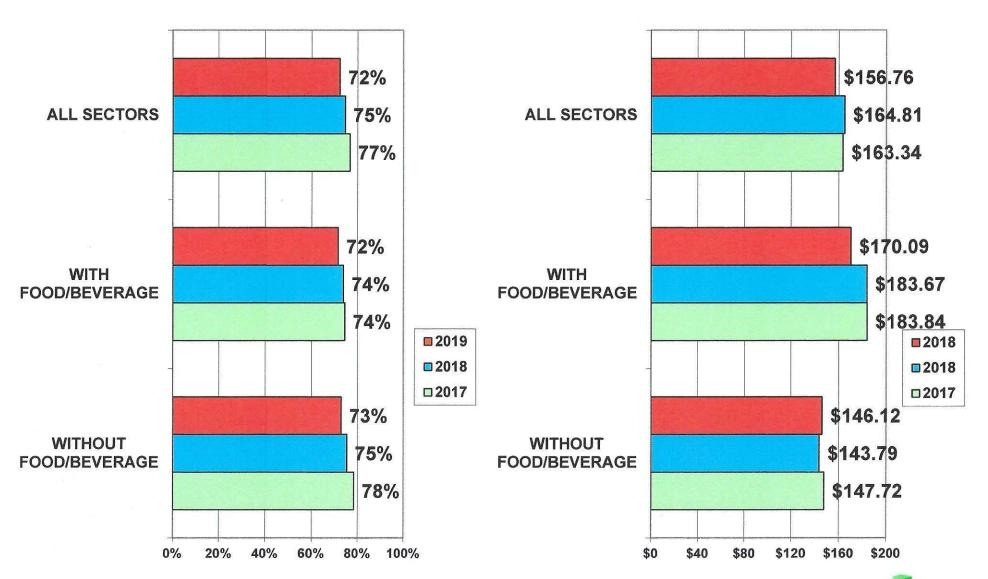
VOLUSIA AVERAGE DAILY RATE BY MEETING & CONVENTION FACILITIES - BIKETOBERFEST 2017 - 2019





VOLUSIA OCCUPANCY BY FOOD/BEVERAGE -BIKETOBERFEST 2017 - 2019

VOLUSIA AVERAGE DAILY RATE BY FOOD/BEVERAGE BIKETOBERFEST 2017 - 2019



PARTICIPATING PROPERTIES BY AREA SECTOR

MONTHS REPORTING 2019

	RMS	<u>JAN</u>	FEB	MAR	<u>APR</u>	MAY	JUNE	<u>JULY</u>	AUG	SEPT	OCT	NOV	DEC
DAYTONA BEACH SHORES BEACHSIDE													
BAHAMA HOUSE	95	Х	Х	Х	Х	Х	Х	Х	Х	Х	Х		
BEST WESTERN PLUS AKU TIKI	132	X	X	X			X	X			X		
EL CARIBE RESORT & CONF. CENTER	112	X	X	X	X	X	X	X	X	X	X		
HAMPTON DAYTONA SHORES OCEANFRONT	111	X	X	X	X	X	X	X	X	X	X		
HOLIDAY INN EXPRESS AND SUITES OCEANFRONT	100	X	X	X	X	X	X	X	X	X	X		
HYATT PLACE	143	X	X	X	X	X	X		X	X	X		
OCEAN COURT MOTEL	33	X	X	X	X	X	X	X	X	X	X		
OCEANSIDE INN	191	X	X	X	X	X			X	X	X		
PERRY'S OCEAN EDGE RESORT	200	X	X	X	X	X	X	X	X	X	X		
RESIDENCE INN DAYTONA BEACH OCEANFRONT	105	X	X	X	X	X	X	X	X	X	X		
SHORES RESORT & SPA	212	X	X	X	X	X	X	X	X	X	X		
SUN VIKING LODGE	91	X	X	X	X	X	X	X	X	Х	X		
DAYTONA BEACHSIDE													
BEST WESTERN DAYTONA INN SEABREEZE	96	Х	X		Х	X	X	Х	Х	X	X		
DAYTONA BEACH REGENCY	98	X	X	X	X	X	X	X	X	X	X		
DAYTONA BEACH RESORT	303	X	X	X	X	X	X	X	X	X	X		
HARD ROCK HOTEL	200	X	X	X	X	X	X	X	X	X	X		
HILTON DAYTONA BEACH RESORT	742	X	X	X	X	X	Х	X	X	X	X		
HILTON GARDEN INN DAYTONA BEACH OCEANFRONT	144	X	X	X	X	X	X	X	X	X	X		
HOLIDAY INN & SUITES DAYTONA BEACH ON THE OCEAN	123	X	X	X	X	X	X	X	X	X	X		
HOLIDAY INN RESORT DAYTONA	188	X	X	X	X	X	X	X	X	X	X		
NAUTILUS INN	90	X	X	X	X	X	X	X	X	X	X		
OCEAN BREEZE CLUB HOTEL	206	X	X	X	X	X	X	X	X	X	X		
PLAZA RESORT & SPA	322	X	X	Х	X	X	X	X	X	X	X		
SILVER BEACH CLUB	74	X	X			X							
WYNDHAM OCEAN WALK	127	X	X		X	X		X	X	X			

PARTICIPATING PROPERTIES BY AREA SECTOR

MONTHS REPORTING 2019

	RMS	JAN	FEB	MAR	APR	MAY	JUNE	JULY	AUG	SEPT	ОСТ	NOV	DEC
ORMOND BEACHSIDE	10 mm	(F-1707).		V Mariana	/ 				(1000-00-0				3.
BEST WESTERN CASTILLO DEL SOL	147	Х	Х	Х	Х	Х	Х	Х	Х	Х	Х		
CORAL SANDS OCEAN FRONT	102	X	X	X		X	X			X	X		
COVE ON ORMOND BEACH	112	X	X	X	X		X	X	Χ	Χ	Х		
HIGHWAY I-95 INTERSECTIONS													
BEST WESTERN SPEEDWAY	151	Х	Х	Χ	Х	Х	Х	Х	Х	Х	Х		
*COUNTRY INN & SUITES PORT ORANGE	87	X	X	X	X	X	X	X	X	X	X		
CLARION INN DESTINATION DAYTONA	79		X	X	X		X	X	X	X	X		
LA QUINTA INN	143		X	X	X	X	X		X	X	X		
SLEEP INN	82	X	X	X	X	X	X	X	X	X	X		
AIRPORT/SPEEDWAY DISTRICT													
DAYTONA BEACH COURTYARD	122	Х	Х	Х	Х	Х	Х	Х	Х	Х	Х		
DAYTONA BEACH RESIDENCE INN	122	X	X	X	Х	X	Х	X	Х	X	X		
HAMPTON INN AIRPORT	122	X	X	Χ	X	X	X	X	Х	Х	Х		
HILTON GARDEN INN D B AIRPORT	115	X	X	X	X	Х	X	X	Х	Х	х		
HOMEWOOD SUITES	94	X	X	X	X	X	X	X	X	Х	х		
QUALITY INN DAYTONA	64	X	X	X	X	Χ	X	Χ	X	X	Χ		
WEST VOLUSIA													
ALLING HOUSE BED AND BREAKFAST ORANGE CITY	8	Х	Х	Х	Х	Х	Х	Х	Х	Х	Х		
ARTISAN DOWNTOWN	14	X	X	X	X	X	X	Х	X	Х	Х		
COMFORT INN DELAND	68	X	X	X	X	X	X	Х	Х	X	X		
COURTYARD DELAND	104			X	X	X	X	Х	Х	Х	Х		
DAYS INN ORANGE CITY	37		X										
HAMPTON INN DEBARY	76	X	X	X	X	X	X	X	Х	Х	Х		
HAMPTON INN DELAND	94	X	X	X	X	X	X	X	X	X	Х		
HOLIDAY IN EXPRESS ORANGE CITY	114	Х	Х	X	Х	X	Х	Х	X	Х	Х		
HONTOON LANDING	18	X	Х	X	Х	X	X	X	X	X	X		
SE VOLUSIA													
BEST WESTERN HOTEL	101	X	X	X	Х	X	Χ	Х	X	Х			
COASTAL WATERS INN	40		X		X	X	X	X					
*COUNTRY INN & SUITES PORT ORANGE	87	X	X	X	Х	Х	X	X	Х	X	X		
HAMPTON INN	122	X	Х	Х			X						
INN ON THE AVENUE	6		X	X	Х	X		Х			X		
OCEAN TRILLIUM SUITES	32	X	Х	Х	Х	Х	X	Х			X		
SPRINGHILL SUITES	114			Х	Х	X	X	X	X	X	X		

^{*}Country Inn & Suites is listed in Area Sectors Highway I-95 Intersections and SE Volusia

