The Economic Impact of Dorset's Visitor Economy 2021



Dorset and Districts

Produced on behalf of the Dorset Tourism Partnership By

The South West Research Company Ltd



October 2022



Contents

	Page
Introduction	3
Dorset data	5
Bournemouth data	26
Christchurch data	35
East Dorset data	44
North Dorset data	53
Poole data	62
Purbeck data	71
West Dorset data	80
Weymouth & Portland data	89



Introduction

This report examines the volume and value of tourism and the impact of visitor expenditure on the local economy in the county of Dorset and its districts in 2021, a year during which tourism was severely affected by the Coronavirus pandemic (Covid-19).

The figures were derived using the Cambridge Economic Impact Model undertaken by The South West Research Company (TSWRC). The model utilises information from national tourism surveys and regionally/locally based data. It distributes regional activity as measured in those surveys to local areas using 'drivers' such as the accommodation stock and occupancy which influence the distribution of tourism activity at local level.

For further information on the Cambridge Model and the terms used in this report please see Appendix 1 which accompanies this report.

For an overview of 2021, including key facts about the economy, weather and key events please see Appendix 2 of this report.



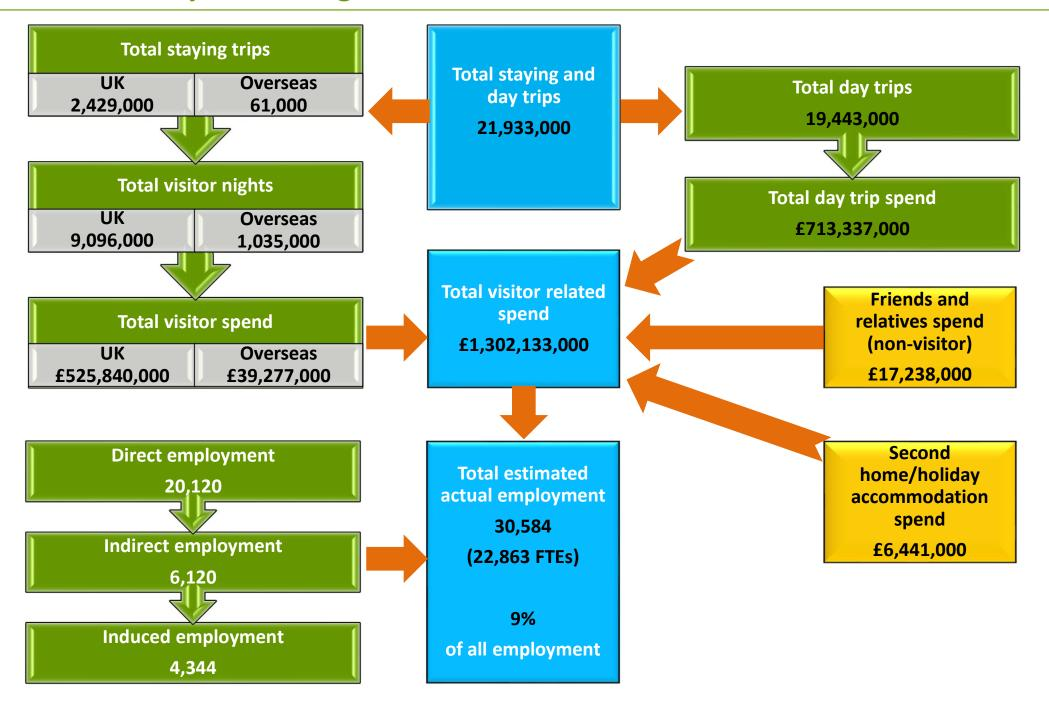
Dorset – Methodology note

This year's outputs are for the Covid hit year of 2021 and as a result our approach to the project again needed to change. There has been very limited national survey data available for the subject year due to the pandemic and certainly nothing at a regional level or below, so as a result 2019 outputs were used as the foundation from which 2021 outputs were estimated.

Covid impact data was gathered by TSWRC from February 2020 onwards which was used alongside other local survey data and national level outputs and forecasts and applied to the 2019 outputs for each area to model the 2021 input data. Once the input data was calculated the Cambridge Model was then used to produce the outputs for 2021 and as such, they are comparable with previous years whilst noting the changes above.

Employment figures show a decrease compared to the 2019 data. However, many more tourism jobs will have been supported by Government support schemes in place in 2021 due to the pandemic e.g. furlough scheme. So the 2021 figure is an estimate of jobs supported by the 2021 visitor spend rather than an actual change in the employment numbers when compared to previous years.

Dorset - Key facts at a glance



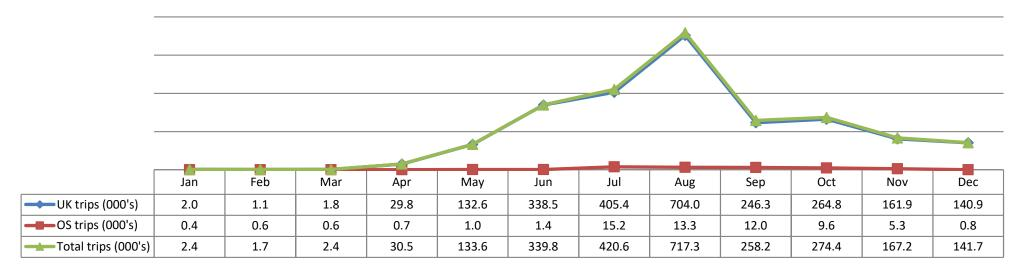
Dorset - Staying visits by accommodation type

Domestic tourists	Trips	Nights	Spend	
Serviced	965,000	2,583,000	£217,088,000	
Self catering	381,000	1,988,000	£119,109,000	
Touring caravans /tents	321,000	1,525,000	£52,833,000	
Static vans/holiday centres	294,000	1,437,000	£60,936,000	
Group/campus	4,000	14,000	£699,000	
Paying guest in private homes	0	0	£0	
Second homes	51,000	169,000	£8,207,000	
Boat moorings	17,000	58,000	£2,794,000	
Other	11,000	37,000	£1,774,000	
Staying with friends and relatives	384,000	1,286,000	£62,395,000	
Total	2,429,000	9,096,000	£525,840,000	
Overseas tourists	Trips	Nights	Spend	
Completed	24.000	170.000	C12 CC0 000	

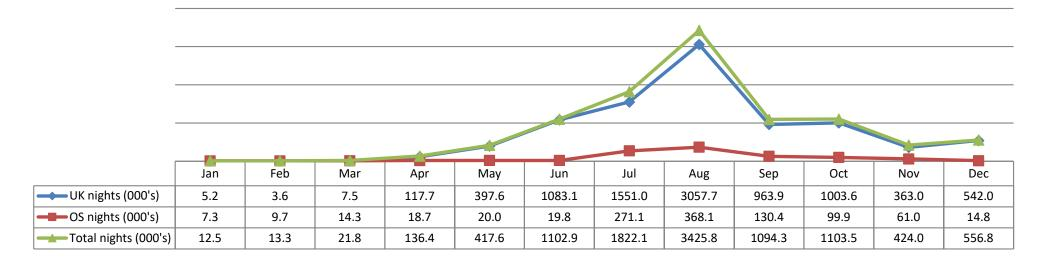
Overseas tourists	Trips	Nights	Spend	
Serviced	21,000	179,000	£13,668,000	
Self catering	2,000	45,000	£2,581,000	
Touring caravans /tents	3,000	39,000	£1,574,000	
Static vans/holiday centres	ans/holiday centres 0 4,000		£181,000	
Group/campus	2,000	99,000	£5,314,000	
Paying guest in private homes	1,400	149,000	£3,543,000	
Second homes	400	16,000	£418,000	
Boat moorings	0	0	£0	
Other	1,400	22,000	£878,000	
Staying with friends and relatives	29,000	482,000	£11,119,000	
Total	61,000	1,035,000	£39,277,000	

Dorset- Estimated seasonality of staying visits



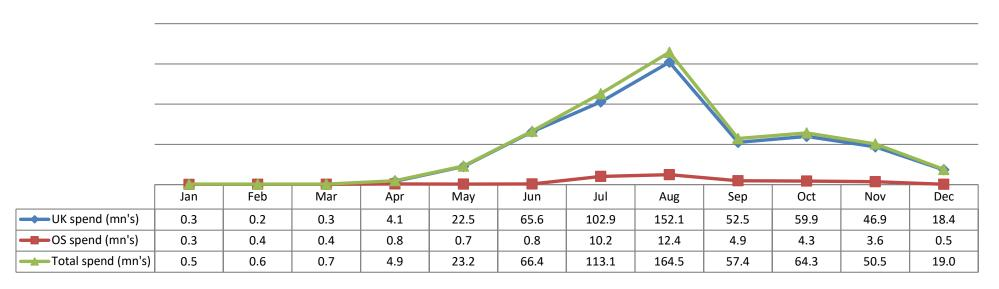


Seasonality - nights



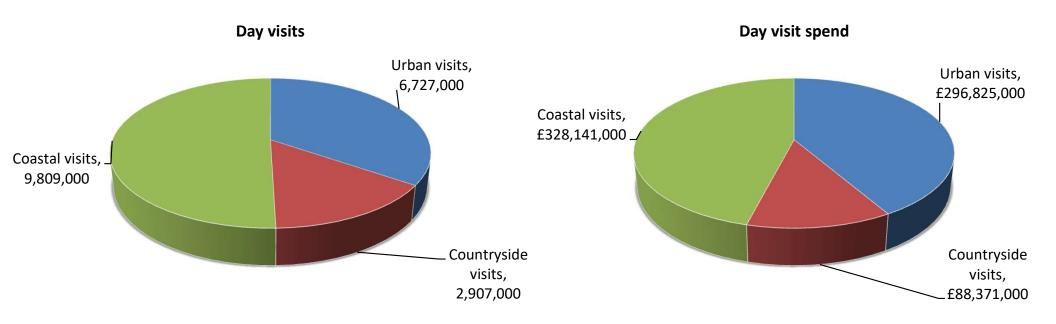
Dorset - Estimated seasonality of staying visits

Seasonality - spend



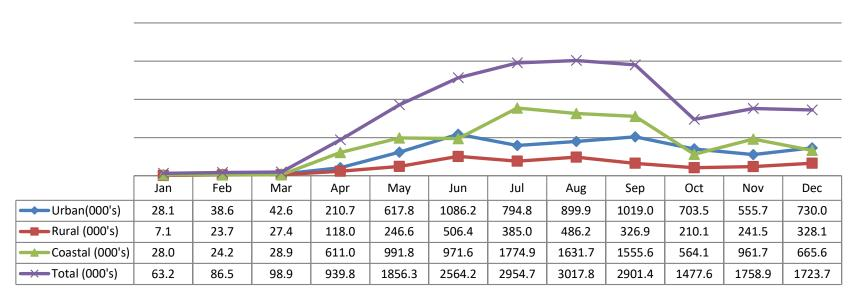
Dorset - Day visits by location

Total day visits	Total day visit spend		
19,443,000	£713,337,000		

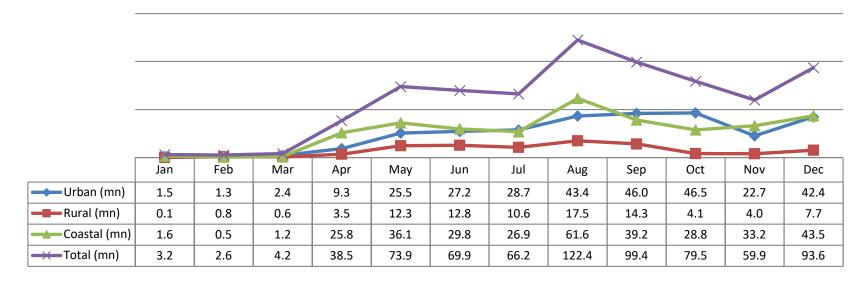


Dorset - Estimated seasonality of day visits

Seasonality - day visits (000's)



Seasonality - day visit spend (millions)



Dorset - Direct visitor expenditure by category

Information on the breakdown of visitor spending is available from the three main tourism and day visitor surveys by type of visitor. The Model divides the expenditure between five sectors:

- Accommodation
- Shopping for gifts, clothes and other goods
- Eating and drinking in restaurants, cafes and inns
- · Entry to attractions, entertainment and hire of goods and services
- Transport and travel costs including public transport, purchase of fuel and parking

The following pages look at the breakdown of this expenditure and business turnover arising from this expenditure.

By applying the expenditure breakdown to the estimates of visitor spending the Model generates estimates of total spending by the five business sectors. Visitor expenditure in each sector represents additional turnover for businesses in those sectors. However, evidence from national studies suggests that some minor adjustments are required to match visitor spend to business turnover. In particular, some expenditure on food and drink actually takes place in inns and hotels that fall into the accommodation sector and at attractions. The turnover for each business sector has therefore been adjusted to take account of these marginal changes. More significantly, expenditure on travel costs associated with individual trips is as likely to take place at the origin of the trip as it is at the actual destination. It is therefore assumed that only 60% of total travel expenditure accrues to the destination area.

Dorset – Direct visitor expenditure by category



Accommodation

• UK staying visitors £211,725,000

• Overseas staying visitors £9,510,000

Totals

£221,235,000 (17%)



Shopping

UK staying visitors
 E70,603,000
 Overseas staying visitors
 £12,688,000

• Day visitors £193,933,000

£227,224,000 (22%)



Food & drink

UK staying visitors
 Overseas staying visitors
 £129,098,000
 £10,168,000

• Day visitors £352,667,000

£491,933,000 (38%)



Attractions/entertainment

• UK staying visitors £43,151,000

• Overseas staying visitors £3,228,000

• Day visitors £59,536,000

£105,915,000 (8%)



Travel

• UK staying visitors £71,259,000

• Overseas staying visitors £3,683,000

Day visitors £107,201,000

£182,143,000 (14%)

Dorset – Other visitor related expenditure by category



Second Homes £2,656,000



Boats £3,785,000



Visiting friends and relatives (non-visitor spend) £17,238,000

- Spend on second homes estimates cover rates, maintenance, and replacement of furniture and fittings.
- Spend on boats estimates cover berthing charges, servicing and maintenance and upgrading of equipment.
- Additional spending is incurred by friends and relatives as a result of people coming to stay with them.

Dorset – Business turnover

Turnover derived from trip expenditure	Staying visitor related	Day visitor related	Total	
Accommodation	£224,020,000	£6,893,000	£230,913,000	
Retailing	£82,458,000	£187,639,000	£270,097,000	
Catering	£135,089,000	£334,328,000	£469,417,000	
Attractions/entertainment	£48,604,000	£63,527,000	£112,131,000	
Transport	£44,965,000	£62,862,000	£107,827,000	
Arising from non trip spend	£23,678,828	£0	£23,678,828	
Total Direct	£558,814,828	£655,249,000	£1,214,063,828	

Total business turnover supported by tourism activity	Staying visitor related	Day visitor related	Total	
Direct	£558,814,828	£655,249,000	£1,214,063,828	
Supplier and income induced	£319,681,000	£293,168,000	£612,849,000	
Total	£878,495,828	£948,417,000	£1,826,912,828	

Dorset – Tourism related employment

Having identified the value of turnover generated by visitor spending in each business sector it is possible to estimate the employment associated with that spending.

The use of visitor expenditure to generate job numbers underestimates the number of jobs arising in the attractions/entertainment sector. The underestimate arises because local authorities and voluntary bodies do not always seek to recoup the full operating costs of individual attractions of facilities from entrance charges. Therefore an additional percentage of direct employment is added to the attractions sector estimates to take account of this factor.

This section of the report looks at employment on three levels;

- **Direct Jobs** Direct jobs are those in businesses in receipt of visitor spending. For example, jobs supported by visitor spending at a hotel would be direct jobs.
- **Indirect Jobs** Indirect employment arises as a result of expenditure by businesses in direct receipt of visitor expenditure on the purchase of goods and services for their businesses. For example, some of the employment at a business supplying food and drink may be supported through the supplies that the business sells to hotels (or any other business in direct receipt of visitor expenditure).
- **Induced Jobs** Induced jobs are those that are supported by the spending of wages by employees in direct and indirect jobs. Such spending will be spread across a wide range of service sectors.

Estimates are shown for actual jobs and full time equivalent jobs (FTE's).

Employment figures show a large decrease compared to the 2019 data. However, many more tourism jobs will have been supported by Government support schemes in place in 2020 due to the pandemic e.g. furlough scheme. So the 2020 figure is an estimate of jobs supported by the 2020 visitor spend rather than an actual change in the employment numbers when compared to previous years.

Dorset – Tourism related employment

Estimated actual employment

Direct 20,120 Indirect 6,120 Induced 4.344 Total 30,584

Full time equivalent employment (FTE's)

Direct 13,685

Indirect 5,368

Induced 3,811

Total 22,863

Direct employment in businesses in **Staying visitor related** Day visitor related Total receipt of visitor expenditure (FTE's) **Accommodation** 3,172 98 3,269 Retailing 1,454 2,094 639 Catering 1,608 3,980 5,588 **Attractions/entertainment** 1,733 751 982 647 **Transport** 270 377 Arising from non trip spend 0 355 355 **Total Direct** 6,794 6,890 13,685

Impacts of Covid-19

2021 compared to 2019 (pre-pandemic)



Dorset – Impacts on staying visits by accommodation type

-83%

Total

Domestic tourists	Trips	Nights	Spend
Serviced	-15%	-11%	-27%
Self catering	22%	28%	5%
Touring caravans /tents	-23%	-23%	-23%
Static vans/holiday centres	-17%	-7%	-23%
Group/campus	-43%	-22%	-31%
Paying guest in private homes	0%	0%	0%
Second homes	-44%	-58%	-31%
Boat moorings	-11%	-28%	-31%
Other	-69%	-33%	-31%
Staying with friends and relatives	-58%	-55%	-31%
Total	-26%	-20%	-21%
Overseas tourists	Trips	Nights	Spend
Serviced	-87%	-76%	-83%
Self catering	-88%	-76%	-83%
Touring caravans /tents	-88%	-76%	-83%
Static vans/holiday centres	NA	-73%	-80%
Group/campus	0%	83%	20%
Paying guest in private homes	-94%	-76%	-90%
Second homes	-87%	-76%	-91%
Boat moorings	0%	0%	0%
Other	-87%	-74%	-70%
Staying with friends and relatives	-75%	-63%	-79%

-68%

-81%

Dorset – Impacts on staying visits by accommodation type

All staying visits	Trips	Nights	Spend	
Serviced	-24%	-24%	-38%	
Self catering	17%	16%	-5%	
Touring caravans /tents	-26%	-27%	-30%	
Static vans/holiday centres	-18%	-8%	-24%	
Group/campus	-33%	57%	10%	
Paying guest in private homes	-94%	-76%	-90%	
Second homes	-45%	-61%	-48%	
Boat moorings	-11%	-28%	-31%	
Other	-73%	-58%	-52%	
Staying with friends and relatives	-60%	-57%	-49%	
Total	-32%	-31%	-35%	

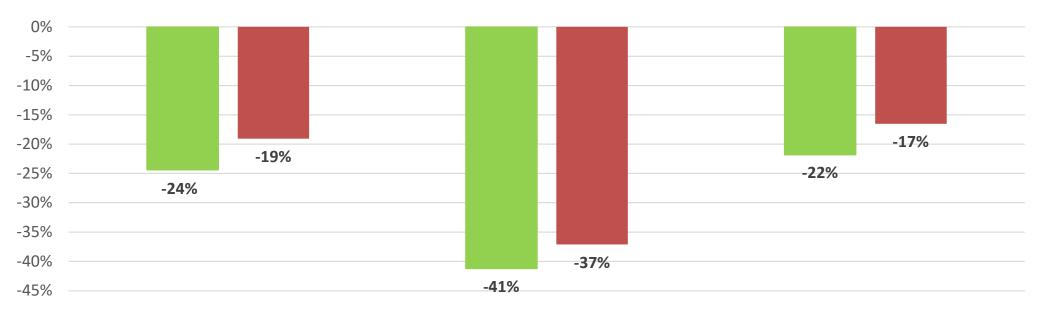
Dorset – Staying visits impacts by month

Proportions of staying visitor measures change 20% 0% May-21 Feb-21 Mar-21 Jan-21 Nov-21 Apr-21 Jul-21 **Sep-21** Oct-21 Dec-21 Aug-21 -20% -40% -60% -80% -100% Jan-21 Feb-21 Mar-21 Jul-21 Apr-21 May-21 Jun-21 Aug-21 Sep-21 Oct-21 Nov-21 Dec-21 Trips -97% -99% -99% -86% -53% -11% -13% 1% -3% -2% -9% -57% ■ Nights -95% -98% -98% -86% -59% -18% -9% 4% 5% 5% -5% -58% Spend -97% -99% -99% -90% -62% -25% -18% -7% -7% -6% -13% -65%

Dorset – Impacts on day visits by location

Total day visits	Total day visit spend	
-26%	-21%	

Proportion of visits and turnover change



Urban Rural Coastal

Dorset - Day visits volume impacts by month and location type



Dorset - Day visits spend impacts by month and location type



Dorset – Impacts on business turnover

Total

Decrease in turnover derived from trip expenditure	Staying visitor related	Day visitor related	Total	
Accommodation	£85,583,000	£856,000	£86,439,000	
Retailing	£61,909,000	£34,165,000	£96,074,000	
Catering	£52,273,000	£41,515,000	£93,788,000	
Attractions/entertainment	£50,267,000	£41,176,000	£91,443,000	
Transport	£34,316,000	£30,266,000	£64,582,000	
Arising from non trip spend	£28,685,172	£0	£28,685,172	
Total Direct	£313,033,172	£147,978,000	£461,011,172	
Decrease in total business turnover supported by tourism activity	Staying visitor related	Day visitor related	Total	
Direct	£313,033,172	£147,978,000	£461,011,172	
Supplier and income induced	£144,997,000	£52,729,000	£197,726,000	

£458,030,172

£200,707,000

£658,737,172

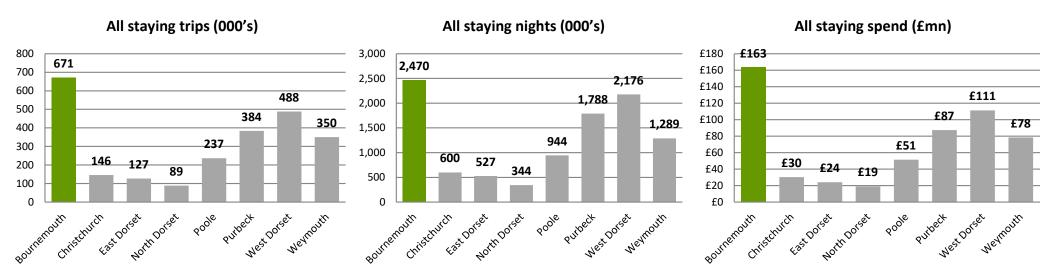
District data



Value of Tourism 2021 Bournemouth

Key Facts				
671,000	Staying visitor trips			
2,470,000	Staying visitor nights			
£163,426,000	Staying visitor spend			
4,682,000	Day visits			
£177,163,000	Day visitor spend			
£340,589,000	Direct visitor spend			
£3,203,000	Other related spend			
£343,792,000	TOTAL VISITOR RELATED SPEND			
7,208	Estimated actual employment			
5,287	FTE employment			
7%	Proportion of all employment			

Bournemouth - Staying visits in the county context



Area	Domestic trips (000's)	Overseas trips (000's)	Domestic nights (000's)	Overseas nights (000's)	Domestic spend (millions)	Overseas spend (millions)
Bournemouth	640	31	1,955	515	£143	£21
Christchurch	144	2	559	41	£29	£1
East Dorset	124	3	475	52	£23	£1
North Dorset	87	2	307	37	£18	£1
Poole	231	6	849	95	£49	£3
Purbeck	379	5	1,657	131	£82	£6
West Dorset	481	7	2,071	105	£107	£4
Weymouth	346	4	1,228	61	£76	£2

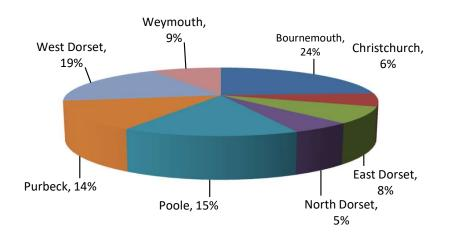
Bournemouth - Staying visits by accommodation type

Domestic tourists	Trips	Nights	Spend	
Serviced	488,000	1,369,000	£112,935,000	
Self catering	27,000	149,000	£8,769,000	
Touring caravans /tents	0	0	£0	
Static vans/holiday centres	0	0	£0	
Group/campus	0	0	£19,000	
Paying guest in private homes	0	0	£0	
Second homes	9,000	31,000	£1,466,000	
Boat moorings	0	0	£0	
Other	3,000	11,000	£536,000	
Staying with friends and relatives	113,000	395,000	£18,832,000	
Total	640,000	1,955,000	£142,555,000	

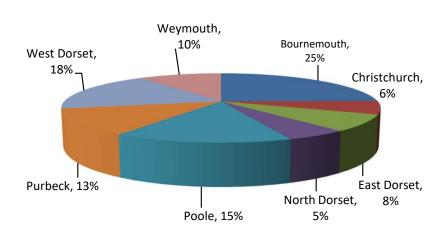
Overseas tourists	Trips	Nights	Spend	
Serviced	16,000	138,000	£11,099,000	
Self catering	200	5,000	£324,000	
Touring caravans /tents	0	0	£0	
Static vans/holiday centres	0	0	£0	
Group/campus	100	4,000	£241,000	
Paying guest in private homes	1,000	117,000	£2,917,000	
Second homes	100 5,000		£127,000	
Boat moorings	0	0	£0	
Other	1,000	11,000	£451,000	
Staying with friends and relatives	13,000	235,000	£5,712,000	
Total	31,000	515,000	£20,871,000	

Bournemouth - Day visits in the county context

All day visits



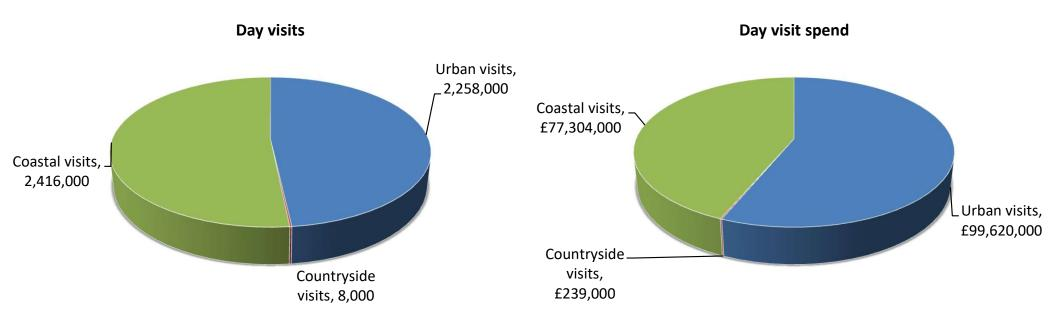
All day visit spend



Area	Day visits	Day visit spend	
Bournemouth	4.7	£177.2	
Christchurch	1.2	£43.6	
East Dorset	1.5	£55.3	
North Dorset	1.0	£38.3	
Poole	2.9	£108.0	
Purbeck	2.7	£89.2	
West Dorset	3.7	£129.2	
Weymouth	1.7	£72.6	

Bournemouth - Day visits by location

Total day visits	Total day visit spend		
4,682,000	£177,163,000		



Bournemouth – Direct visitor expenditure by category



Accommodation

• UK staying visitors £57,399,000

• Overseas staying visitors £5,053,000

Totals

£62,452,000 (18%)



Shopping

• UK staying visitors £19,141,000

• Overseas staying visitors £6,742,000

• Day visitors £53,536,000

£79,419,000 (23%)



Food & drink

• UK staying visitors £34,999,000

• Overseas staying visitors £5,403,000

Day visitors £84,972,000

£125,374,000 (37%)



Attractions/entertainment

• UK staying visitors £11,698,000

• Overseas staying visitors £1,715,000

• Day visitors £13,375,000

£26,788,000 (8%)



Travel

• UK staying visitors £19,318,000

• Overseas staying visitors £1,957,000

Day visitors £25,280,000

£46,555,000 (14%)

Bournemouth – Other visitor related expenditure by category



Second Homes £395,000



Boats £0



Visiting friends and relatives (non-visitor spend) £2,808,000

- Spend on second homes estimates cover rates, maintenance, and replacement of furniture and fittings.
- Spend on boats estimates cover berthing charges, servicing and maintenance and upgrading of equipment.
- Additional spending is incurred by friends and relatives as a result of people coming to stay with them.

Bournemouth – Tourism related employment

Estimated actual employment

Direct 5,202 Indirect 1,458 Induced 548 Total 7,208

Full time equivalent employment (FTE's)

Direct 3,527 Indirect 1,279 Induced 481 Total

5,287

Direct employment in businesses in receipt of visitor expenditure (FTE's)	Staying visitor related	Day visitor related	Total	
Accommodation	868	23	891	
Retailing	193	398	591	
Catering	452	951	1,403	
Attractions/entertainment	211	221	432	
Transport	74	88	162	
Arising from non trip spend	48	0	48	
Total Direct	1,846	1,682	3,527	

Bournemouth – Impacts of Covid-19

Staying visitor measures % change compared to 2019	Trips	Nights	Spend
UK staying visitors	-26%	-19%	-22%
Overseas staying visitors	-83%	-68%	-81%
All staying visitors	-36%	-39%	-44%

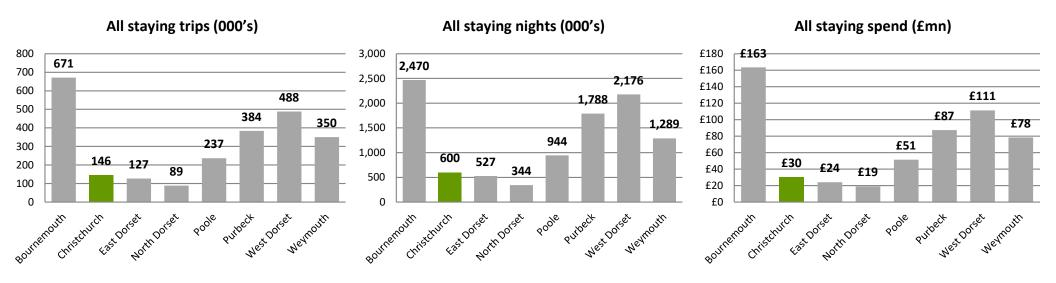
Day visitor measures % change compared to 2019	Trips	Spend
Urban day visitors	-24%	-19%
Countryside day visitors	-38%	-37%
Coastal day visitors	-22%	-16%
All day visitors	-23%	-18%

Business turnover change compared to 2019	Staying visitor related	Day visitor related	Total visitor related
Value lost	£178,819,000	£42,315,000	£221,134,000

Value of Tourism 2021 Christchurch

Key Facts				
146,000	Staying visitor trips			
600,000	Staying visitor nights			
£30,211,000	Staying visitor spend			
1,203,000	Day visits			
£43,575,000	Day visitor spend			
£73,786,000	Direct visitor spend			
£1,019,725	Other related spend			
£74,805,725	TOTAL VISITOR RELATED SPEND			
1,626	Estimated actual employment			
1,194	FTE employment			
8%	Proportion of all employment			

Christchurch - Staying visits in the county context



Area	Domestic trips (000's)	Overseas trips (000's)	Domestic nights (000's)	Overseas nights (000's)	Domestic spend (millions)	Overseas spend (millions)
Bournemouth	640	31	1,955	515	£143	£21
Christchurch	144	2	559	41	£29	£1
East Dorset	124	3	475	52	£23	£1
North Dorset	87	2	307	37	£18	£1
Poole	231	6	849	95	£49	£3
Purbeck	379	5	1,657	131	£82	£6
West Dorset	481	7	2,071	105	£107	£4
Weymouth	346	4	1,228	61	£76	£2

Christchurch - Staying visits by accommodation type

0

100

1,300

2,000

Boat moorings

Staying with friends and relatives

Other

Total

Domestic tourists	Trips	Nights	Spend
Serviced	42,000	110,000	£9,300,000
Self catering	7,000	37,000	£2,248,000
Touring caravans /tents	15,000	71,000	£2,480,000
Static vans/holiday centres	50,000	243,000	£10,308,000
Group/campus	0	0	£0
Paying guest in private homes	0	0	£0
Second homes	4,000	14,000	£677,000
Boat moorings	1,000	3,000	£130,000
Other	1,000	2,000	£108,000
Staying with friends and relatives	24,000	78,000	£3,812,000
Total	144,000	559,000	£29,064,000
Overseas tourists	Trips	Nights	Spend
Serviced	400	3,000	£233,000
Self catering	0	1,000	£43,000
Touring caravans /tents	200	2,000	£68,000
Static vans/holiday centres	0	1,000	£28,000
Group/campus	0	0	£0
Paying guest in private homes	100	11,000	£241,000
Second homes	0	1,000	£28,000

0

1,000

22,000

41,000

£0

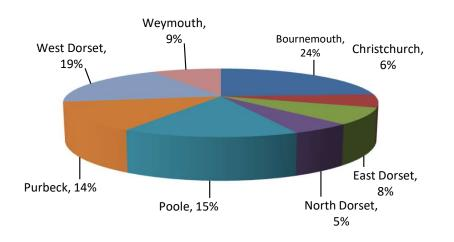
£37,000

£469,000

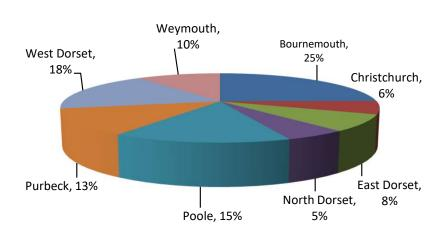
£1,147,000

Christchurch - Day visits in the county context

All day visits



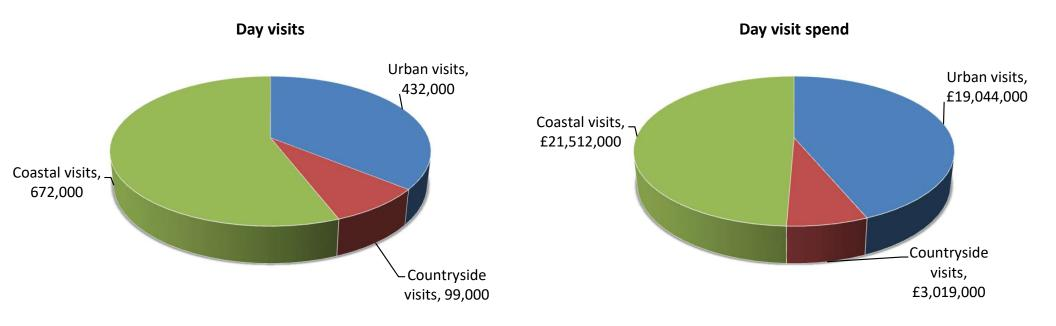
All day visit spend



Area	Day visits	Day visit spend
Bournemouth	4.7	£177.2
Christchurch	1.2	£43.6
East Dorset	1.5	£55.3
North Dorset	1.0	£38.3
Poole	2.9	£108.0
Purbeck	2.7	£89.2
West Dorset	3.7	£129.2
Weymouth	1.7	£72.6

Christchurch - Day visits by location

Total day visits	Total day visit spend
1,203,000	£43,575,000



Christchurch – Direct visitor expenditure by category



Accommodation

• UK staying visitors

£11,702,000

Overseas staying visitors

£278,000

Totals

£11,980,000 (16%)



Shopping

• UK staying visitors £3,902,000

• Overseas staying visitors £371,000

• Day visitors £11,768,000

£16,041,000 (22%)



Food & drink

• UK staying visitors £7,135,000

• Overseas staying visitors £297,000

• Day visitors £21,613,000

£29,045,000 (39%)



Attractions/entertainment

• UK staying visitors £2,385,000

• Overseas staying visitors £94,000

• Day visitors £3,494,000

£5,973,000 (8%)



Travel

• UK staying visitors £3,939,000

• Overseas staying visitors £108,000

• Day visitors £6,700,000

£10,747,000 (15%)

Christchurch – Other visitor related expenditure by category



Second Homes £228,000



Boats £178,000



Visiting friends and relatives (non-visitor spend) £614,000

- Spend on second homes estimates cover rates, maintenance, and replacement of furniture and fittings.
- Spend on boats estimates cover berthing charges, servicing and maintenance and upgrading of equipment.
- Additional spending is incurred by friends and relatives as a result of people coming to stay with them.

Christchurch – Tourism related employment



Direct 1,174 Indirect 302 Induced 151 Total 1,626

Full time equivalent employment (FTE's)

Direct 797 Indirect 265 Induced 133 Total

1,194

Direct employment in businesses in receipt of visitor expenditure (FTE's)	Staying visitor related	Day visitor related	Total
Accommodation	173	6	180
Retailing	33	91	124
Catering	87	252	339
Attractions/entertainment	40	60	100
Transport	15	24	39
Arising from non trip spend	15	0	15
Total Direct	364	433	797

Christchurch – Impacts of Covid-19

Staying visitor measures % change compared to 2019	Trips	Nights	Spend
UK staying visitors	-29%	-24%	-25%
Overseas staying visitors	-86%	-73%	-87%
All staying visitors	-33%	-32%	-36%

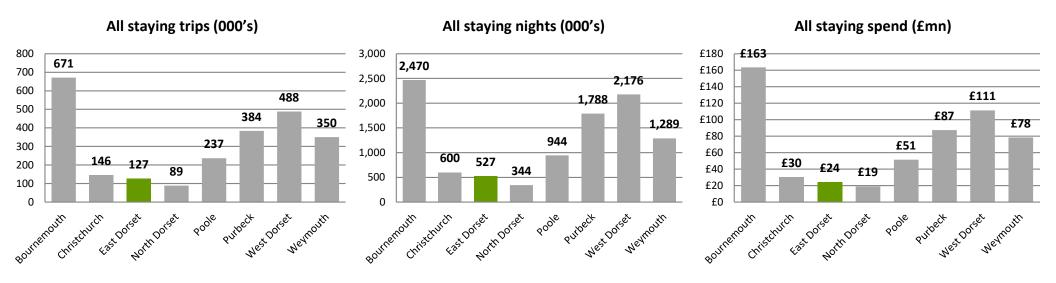
Day visitor measures % change compared to 2019	Trips	Spend
Urban day visitors	-24%	-19%
Countryside day visitors	-41%	-37%
Coastal day visitors	-22%	-16%
All day visitors	-25%	-19%

Business turnover change compared to 2019	Staying visitor related	Day visitor related	Total visitor related
Value lost	£24,687,000	£11,630,000	£36,317,000

Value of Tourism 2021 East Dorset

Key Facts				
127,000	Staying visitor trips			
527,000	Staying visitor nights			
£24,116,000	Staying visitor spend			
1,513,000	Day visits			
£55,321,000	Day visitor spend			
£79,437,000	Direct visitor spend			
£1,195,000	Other related spend			
£80,632,000	TOTAL VISITOR RELATED SPEND			
1,456	Estimated actual employment			
1,042	FTE employment			
4%	Proportion of all employment			

East Dorset - Staying visits in the county context



Area	Domestic trips (000's)	Overseas trips (000's)	Domestic nights (000's)	Overseas nights (000's)	Domestic spend (millions)	Overseas spend (millions)
Bournemouth	640	31	1,955	515	£143	£21
Christchurch	144	2	559	41	£29	£1
East Dorset	124	3	475	52	£23	£1
North Dorset	87	2	307	37	£18	£1
Poole	231	6	849	95	£49	£3
Purbeck	379	5	1,657	131	£82	£6
West Dorset	481	7	2,071	105	£107	£4
Weymouth	346	4	1,228	61	£76	£2

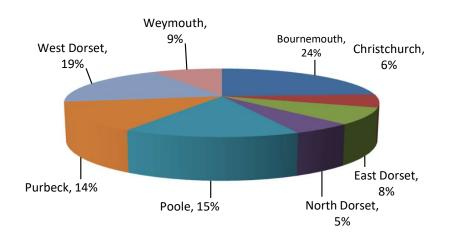
East Dorset - Staying visits by accommodation type

Domestic tourists	Trips	Nights	Spend	
Serviced	23,000	60,000	£5,037,000	
Self catering	7,000	35,000	£2,123,000	
Touring caravans /tents	40,000	186,000	£6,468,000	
Static vans/holiday centres	9,000	42,000	£1,797,000	
Group/campus	0	0	£0	
Paying guest in private homes	0	0	£0	
Second homes	2,000	5,000	£255,000	
Boat moorings	0	0	£0	
Other	1,000	4,000	£196,000	
Staying with friends and relatives	43,000	142,000	£6,886,000	
Total	124,000	475,000	£22,762,000	


Overseas tourists	Trips	Nights	Spend
Serviced	200	2,000	£126,000
Self catering	0	1,000	£40,000
Touring caravans /tents	400	5,000	£177,000
Static vans/holiday centres	0	0	£5,000
Group/campus	0	0	£0
Paying guest in private homes	0	4,000	£80,000
Second homes	0	0	£10,000
Boat moorings	0	0	£0
Other	100	2,000	£67,000
Staying with friends and relatives	2,000	39,000	£848,000
Total	3,000	52,000	£1,354,000

East Dorset - Day visits in the county context

All day visits



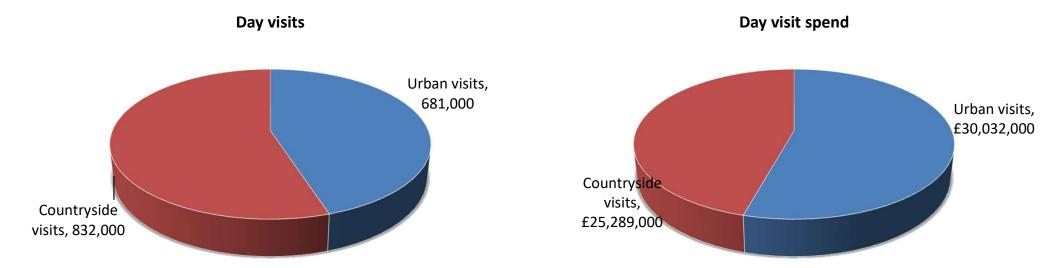
All day visit spend



Area	Day visits	Day visit spend
Bournemouth	4.7	£177.2
Christchurch	1.2	£43.6
East Dorset	1.5	£55.3
North Dorset	1.0	£38.3
Poole	2.9	£108.0
Purbeck	2.7	£89.2
West Dorset	3.7	£129.2
Weymouth	1.7	£72.6

East Dorset - Day visits by location

Total day visits	Total day visit spend
1,513,000	£55,321,000



East Dorset – Direct visitor expenditure by category



Accommodation

• UK staying visitors

£9,165,000

Overseas staying visitors

£328,000

Totals

£9,493,000 (12%)



Shopping

• UK staying visitors £3,056,000

• Overseas staying visitors £437,000

• Day visitors £18,698,000

£22,191,000 (28%)



Food & drink

• UK staying visitors £5,588,000

• Overseas staying visitors £351,000

• Day visitors £25,196,000

£31,135,000 (39%)



Attractions/entertainment

• UK staying visitors £1,868,000

• Overseas staying visitors £111,000

• Day visitors £5,581,000

£7,560,000 (10%)



Travel

• UK staying visitors £3,085,000

• Overseas staying visitors £127,000

• Day visitors £5,846,000

£9,058,000 (11%)

East Dorset – Other visitor related expenditure by category



Second Homes £86,000



Boats £0



Visiting friends and relatives (non-visitor spend) £1,109,000

- Spend on second homes estimates cover rates, maintenance, and replacement of furniture and fittings.
- Spend on boats estimates cover berthing charges, servicing and maintenance and upgrading of equipment.
- Additional spending is incurred by friends and relatives as a result of people coming to stay with them.

East Dorset – Tourism related employment

Estimated actual employment Indirect Induced Total Direct 208 57 1,456 1,192 Full time equivalent employment (FTE's) Total Direct Indirect Induced 1,042 810 182 50

Direct employment in businesses in receipt of visitor expenditure (FTE's)	Staying visitor related	Day visitor related	Total
Accommodation	130	7	137
Retailing	26	137	162
Catering	65	277	343
Attractions/entertainment	31	89	119
Transport	11	20	31
Arising from non trip spend	18	0	18
Total Direct	280	530	810

East Dorset – Impacts of Covid-19

Staying visitor measures % change compared to 2019	Trips	Nights	Spend
UK staying visitors	-39%	-34%	-26%
Overseas staying visitors	-82%	-70%	-84%
All staying visitors	-43%	-41%	-38%

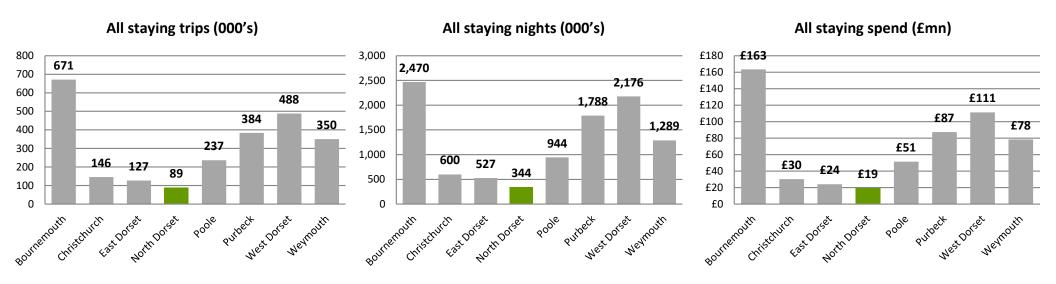
Day visitor measures % change compared to 2019	Trips	Spend
Urban day visitors	-24%	-19%
Countryside day visitors	-41%	-37%
Coastal day visitors	0%	0%
All day visitors	-35%	-28%

Business turnover change compared to 2019	Staying visitor related	Day visitor related	Total visitor related
Value lost	£20,639,000	£23,870,000	£44,509,000

Value of Tourism 2021 North Dorset

Key Facts				
89,000	Staying visitor trips			
344,000	Staying visitor nights			
£19,121,000	Staying visitor spend			
1,034,000	Day visits			
£38,265,000	Day visitor spend			
£57,386,000	Direct visitor spend			
£978,000	Other related spend			
£58,364,000	TOTAL VISITOR RELATED SPEND			
1,118	Estimated actual employment			
798	FTE employment			
3%	Proportion of all employment			

North Dorset - Staying visits in the county context



Area	Domestic trips (000's)	Overseas trips (000's)	Domestic nights (000's)	Overseas nights (000's)	Domestic spend (millions)	Overseas spend (millions)
Bournemouth	640	31	1,955	515	£143	£21
Christchurch	144	2	559	41	£29	£1
East Dorset	124	3	475	52	£23	£1
North Dorset	87	2	307	37	£18	£1
Poole	231	6	849	95	£49	£3
Purbeck	379	5	1,657	131	£82	£6
West Dorset	481	7	2,071	105	£107	£4
Weymouth	346	4	1,228	61	£76	£2

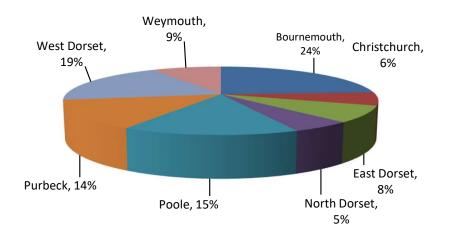
North Dorset - Staying visits by accommodation type

Domestic tourists	Trips	Nights	Spend
Serviced	28,000	74,000	£6,265,000
Self catering	16,000	84,000	£5,027,000
Touring caravans /tents	6,000	29,000	£993,000
Static vans/holiday centres	0	0	£0
Group/campus	0	0	£0
Paying guest in private homes	0	0	£0
Second homes	2,000	7,000	£355,000
Boat moorings	0	0	£0
Other	1,000	3,000	£151,000
Staying with friends and relatives	33,000	110,000	£5,327,000
Total	87,000	307,000	£18,119,000
Overseas tourists	Trips	Nights	Spend


Overseas tourists	Trips	Nights	Spend
Serviced	300	2,000	£157,000
Self catering	100	2,000	£95,000
Touring caravans /tents	100	1,000	£27,000
Static vans/holiday centres	0	0	£0
Group/campus	0	0	£0
Paying guest in private homes	0	0	£0
Second homes	0	1,000	£15,000
Boat moorings	0	0	£0
Other	100	1,000	£52,000
Staying with friends and relatives	2,000	30,000	£656,000
Total	2,000	37,000	£1,002,000

North Dorset - Day visits in the county context

All day visits



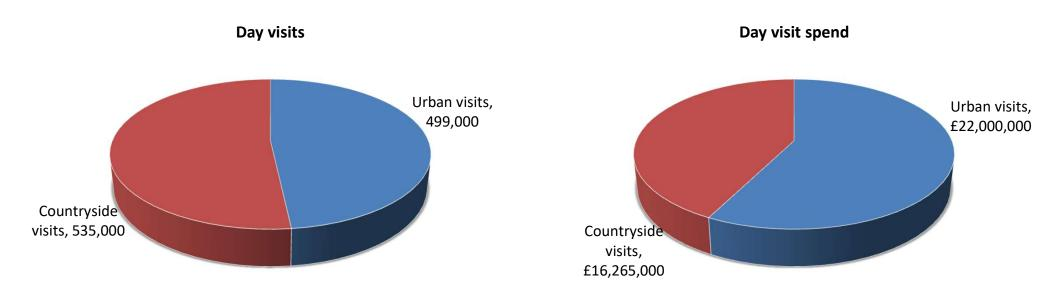
All day visit spend



Area	Day visits	Day visit spend
Bournemouth	4.7	£177.2
Christchurch	1.2	£43.6
East Dorset	1.5	£55.3
North Dorset	1.0	£38.3
Poole	2.9	£108.0
Purbeck	2.7	£89.2
West Dorset	3.7	£129.2
Weymouth	1.7	£72.6

North Dorset - Day visits by location

Total day visits	Total day visit spend
1,034,000	£38,265,000



North Dorset – Direct visitor expenditure by category



Accommodation

• UK staying visitors £7,296,000

• Overseas staying visitors £243,000

Totals

£7,539,000 (13%)



Shopping

• UK staying visitors £2,433,000

• Overseas staying visitors £324,000

• ,Day visitors £13,196,000

£15,953,000 (28%)



Food & drink

• UK staying visitors £4,448,000

• Overseas staying visitors £259,000

• Day visitors £17,301,000

£22,008,000 (38%)



Attractions/entertainment

• UK staying visitors £1,487,000

• Overseas staying visitors £82,000

• Day visitors £3,783,000

£5,352,000 (9%)



Travel

• UK staying visitors £2,455,000

• Overseas staying visitors £94,000

• Day visitors £3,984,000

£6,533,000 (11%)

North Dorset – Other visitor related expenditure by category



Second Homes 120,000



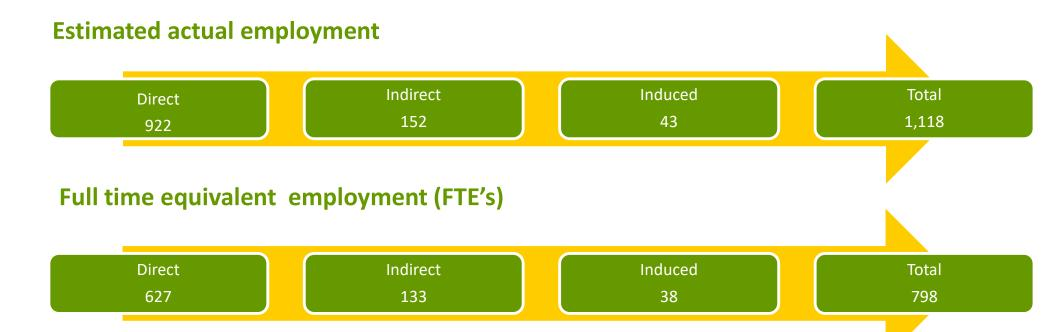
Boats £0



Visiting friends and relatives (non-visitor spend) £858,000

- Spend on second homes estimates cover rates, maintenance, and replacement of furniture and fittings.
- Spend on boats estimates cover berthing charges, servicing and maintenance and upgrading of equipment.
- Additional spending is incurred by friends and relatives as a result of people coming to stay with them.

North Dorset – Tourism related employment



Direct employment in businesses in receipt of visitor expenditure (FTE's)	Staying visitor related	Day visitor related	Total
Accommodation	110	5	115
Retailing	22	103	125
Catering	55	203	259
Attractions/entertainment	26	64	90
Transport	9	15	24
Arising from non trip spend	15	0	15
Total Direct	237	390	627

North Dorset – Impacts of Covid-19

Staying visitor measures % change compared to 2019	Trips	Nights	Spend
UK staying visitors	-39%	-33%	-23%
Overseas staying visitors	-83%	-69%	-83%
All staying visitors	-42%	-41%	-35%

Day visitor measures % change compared to 2019	Trips	Spend
Urban day visitors	-24%	-19%
Countryside day visitors	-41%	-37%
Coastal day visitors	0%	0%
All day visitors	-34%	-28%

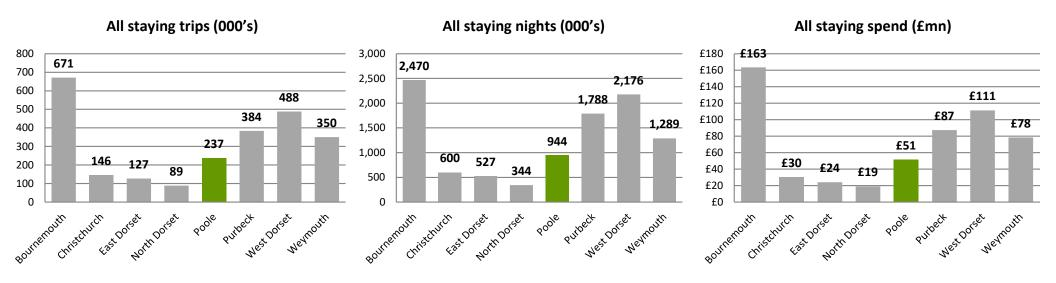
Business turnover change compared to 2019	Staying visitor related	Day visitor related	Total visitor related
Value lost	£14,773,000	£16,062,000	£30,835,000

Value of Tourism 2021

Poole

Key Facts		
236,500	Staying visitor trips	
944,000	Staying visitor nights	
£51,415,000	Staying visitor spend	
2,945,000	Day visits	
£108,016,000	Day visitor spend	
£159,431,000	Direct visitor spend	
£4,371,541	Other related spend	
£163,802,541	TOTAL VISITOR RELATED SPEND	
3,304	Estimated actual employment	
2,430	FTE employment	
4%	Proportion of all employment	

Poole - Staying visits in the county context



Area	Domestic trips (000's)	Overseas trips (000's)	Domestic nights (000's)	Overseas nights (000's)	Domestic spend (millions)	Overseas spend (millions)
Bournemouth	640	31	1,955	515	£143	£21
Christchurch	144	2	559	41	£29	£1
East Dorset	124	3	475	52	£23	£1
North Dorset	87	2	307	37	£18	£1
Poole	231	6	849	95	£49	£3
Purbeck	379	5	1,657	131	£82	£6
West Dorset	481	7	2,071	105	£107	£4
Weymouth	346	4	1,228	61	£76	£2

Poole - Staying visits by accommodation type

Other

Total

Staying with friends and relatives

Self catering 45,000 229,000 £13,770,000 Touring caravans /tents 11,000 53,000 £1,835,000 Static vans/holiday centres 20,000 98,000 £4,165,000 Group/campus 0 1,000 £54,000 Paying guest in private homes 0 0 £0 Second homes 7,000 24,000 £1,171,000 Boat moorings 10,000 32,000 £1,560,000 Other 2,000 7,000 £325,000 Staying with friends and relatives 71,000 235,000 £11,437,000 Total 231,000 849,000 £48,634,000 Overseas tourists Trips Nights Spend Serviced 1,000 5,000 £359,000 Self catering 200 5,000 £261,000 Touring caravans /tents 100 1,000 £50,000 Static vans/holiday centres 0 0 £11,000 Group/campus 200 7,000 £370,000 Paying gu	Domestic tourists	Trips	Nights	Spend
Touring caravans /tents 11,000 53,000 £1,835,000 Static vans/holiday centres 20,000 98,000 £4,165,000 Group/campus 0 1,000 £54,000 Paying guest in private homes 0 0 £0 Second homes 7,000 24,000 £1,171,000 Boat moorings 10,000 32,000 £1,560,000 Other 2,000 7,000 £325,000 Staying with friends and relatives 71,000 235,000 £11,437,000 Total 231,000 849,000 £48,634,000 Overseas tourists Trips Nights Spend Serviced 1,000 5,000 £359,000 Self catering 200 5,000 £261,000 Touring caravans /tents 100 1,000 £50,000 Static vans/holiday centres 0 0 £11,000 Group/campus 200 7,000 £370,000 Paying guest in private homes 100 7,000 £161,000 S	Serviced	64,000	170,000	£14,317,000
Static vans/holiday centres 20,000 98,000 £4,165,000 Group/campus 0 1,000 £54,000 Paying guest in private homes 0 0 £0 Second homes 7,000 24,000 £1,171,000 Boat moorings 10,000 32,000 £1,560,000 Other 2,000 7,000 £325,000 Staying with friends and relatives 71,000 235,000 £11,437,000 Total 231,000 849,000 £48,634,000 Overseas tourists Trips Nights Spend Serviced 1,000 5,000 £359,000 Self catering 200 5,000 £261,000 Touring caravans /tents 100 1,000 £50,000 Static vans/holiday centres 0 0 £11,000 Group/campus 200 7,000 £370,000 Paying guest in private homes 100 7,000 £161,000 Second homes 100 2,000 £48,000	Self catering	45,000	229,000	£13,770,000
Group/campus 0 1,000 £54,000 Paying guest in private homes 0 0 £0 Second homes 7,000 24,000 £1,171,000 Boat moorings 10,000 32,000 £1,560,000 Other 2,000 7,000 £325,000 Staying with friends and relatives 71,000 235,000 £11,437,000 Total 231,000 849,000 £48,634,000 Overseas tourists Trips Nights Spend Serviced 1,000 5,000 £359,000 Self catering 200 5,000 £261,000 Touring caravans /tents 100 1,000 £50,000 Static vans/holiday centres 0 0 £11,000 Group/campus 200 7,000 £370,000 Paying guest in private homes 100 7,000 £161,000 Second homes 100 2,000 £48,000	Touring caravans /tents	11,000	53,000	£1,835,000
Paying guest in private homes 0 £0 Second homes 7,000 24,000 £1,171,000 Boat moorings 10,000 32,000 £1,560,000 Other 2,000 7,000 £325,000 Staying with friends and relatives 71,000 235,000 £11,437,000 Total 231,000 849,000 £48,634,000 Overseas tourists Trips Nights Spend Serviced 1,000 5,000 £359,000 Self catering 200 5,000 £261,000 Touring caravans /tents 100 1,000 £50,000 Static vans/holiday centres 0 0 £11,000 Group/campus 200 7,000 £370,000 Paying guest in private homes 100 7,000 £48,000	Static vans/holiday centres	20,000	98,000	£4,165,000
Second homes 7,000 24,000 £1,171,000 Boat moorings 10,000 32,000 £1,560,000 Other 2,000 7,000 £325,000 Staying with friends and relatives 71,000 235,000 £11,437,000 Total 231,000 849,000 £48,634,000 Overseas tourists Trips Nights Spend Serviced 1,000 5,000 £359,000 Self catering 200 5,000 £261,000 Touring caravans /tents 100 1,000 £50,000 Static vans/holiday centres 0 0 £11,000 Group/campus 200 7,000 £370,000 Paying guest in private homes 100 7,000 £161,000 Second homes 100 2,000 £48,000	Group/campus	0	1,000	£54,000
Boat moorings 10,000 32,000 £1,560,000 Other 2,000 7,000 £325,000 Staying with friends and relatives 71,000 235,000 £11,437,000 Total 231,000 849,000 £48,634,000 Overseas tourists Trips Nights Spend Serviced 1,000 5,000 £359,000 Self catering 200 5,000 £261,000 Touring caravans /tents 100 1,000 £50,000 Static vans/holiday centres 0 0 £11,000 Group/campus 200 7,000 £370,000 Paying guest in private homes 100 7,000 £161,000 Second homes 100 2,000 £48,000	Paying guest in private homes	0	0	£0
Other 2,000 7,000 £325,000 Staying with friends and relatives 71,000 235,000 £11,437,000 Total 231,000 849,000 £48,634,000 Overseas tourists Trips Nights Spend Serviced 1,000 5,000 £359,000 Self catering 200 5,000 £261,000 Touring caravans / tents 100 1,000 £50,000 Static vans/holiday centres 0 0 £11,000 Group/campus 200 7,000 £370,000 Paying guest in private homes 100 7,000 £161,000 Second homes 100 2,000 £48,000	Second homes	7,000	24,000	£1,171,000
Staying with friends and relatives 71,000 235,000 £11,437,000 Total 231,000 849,000 £48,634,000 Overseas tourists Trips Nights Spend Serviced 1,000 5,000 £359,000 Self catering 200 5,000 £261,000 Touring caravans /tents 100 1,000 £50,000 Static vans/holiday centres 0 0 £11,000 Group/campus 200 7,000 £370,000 Paying guest in private homes 100 7,000 £161,000 Second homes 100 2,000 £48,000	Boat moorings	10,000	32,000	£1,560,000
Total 231,000 849,000 £48,634,000 Overseas tourists Trips Nights Spend Serviced 1,000 5,000 £359,000 Self catering 200 5,000 £261,000 Touring caravans / tents 100 1,000 £50,000 Static vans/holiday centres 0 0 £11,000 Group/campus 200 7,000 £370,000 Paying guest in private homes 100 7,000 £161,000 Second homes 100 2,000 £48,000	Other	2,000	7,000	£325,000
Overseas tourists Trips Nights Spend Serviced 1,000 5,000 £359,000 Self catering 200 5,000 £261,000 Touring caravans / tents 100 1,000 £50,000 Static vans/holiday centres 0 0 £11,000 Group/campus 200 7,000 £370,000 Paying guest in private homes 100 7,000 £161,000 Second homes 100 2,000 £48,000	Staying with friends and relatives	71,000	235,000	£11,437,000
Serviced 1,000 5,000 £359,000 Self catering 200 5,000 £261,000 Touring caravans /tents 100 1,000 £50,000 Static vans/holiday centres 0 0 £11,000 Group/campus 200 7,000 £370,000 Paying guest in private homes 100 7,000 £161,000 Second homes 100 2,000 £48,000	Total	231,000	849,000	£48,634,000
Self catering 200 5,000 £261,000 Touring caravans /tents 100 1,000 £50,000 Static vans/holiday centres 0 0 £11,000 Group/campus 200 7,000 £370,000 Paying guest in private homes 100 7,000 £161,000 Second homes 100 2,000 £48,000	Overseas tourists	Trips	Nights	Spend
Touring caravans / tents 100 1,000 £50,000 Static vans/holiday centres 0 0 £11,000 Group/campus 200 7,000 £370,000 Paying guest in private homes 100 7,000 £161,000 Second homes 100 2,000 £48,000	Serviced	1,000	5,000	£359,000
Static vans/holiday centres 0 0 £11,000 Group/campus 200 7,000 £370,000 Paying guest in private homes 100 7,000 £161,000 Second homes 100 2,000 £48,000	Self catering	200	5,000	£261,000
Group/campus 200 7,000 £370,000 Paying guest in private homes 100 7,000 £161,000 Second homes 100 2,000 £48,000	Touring caravans /tents	100	1,000	£50,000
Paying guest in private homes 100 7,000 £161,000 Second homes 100 2,000 £48,000	Static vans/holiday centres	0	0	£11,000
Second homes 100 2,000 £48,000	Group/campus	200	7,000	£370,000
	Paying guest in private homes	100	7,000	£161,000
Boat moorings 0 0 £0	Second homes	100	2,000	£48,000
	Boat moorings	0	0	£0

3,000

65,000

95,000

£111,000

£1,408,000 £2,781,000

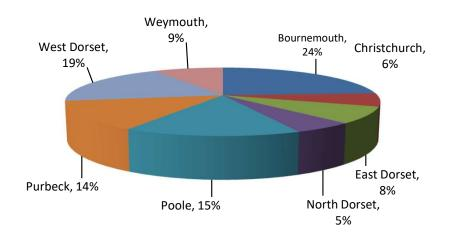
200

4,000

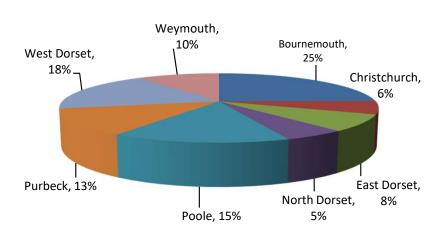
5,500

Poole - Day visits in the county context

All day visits



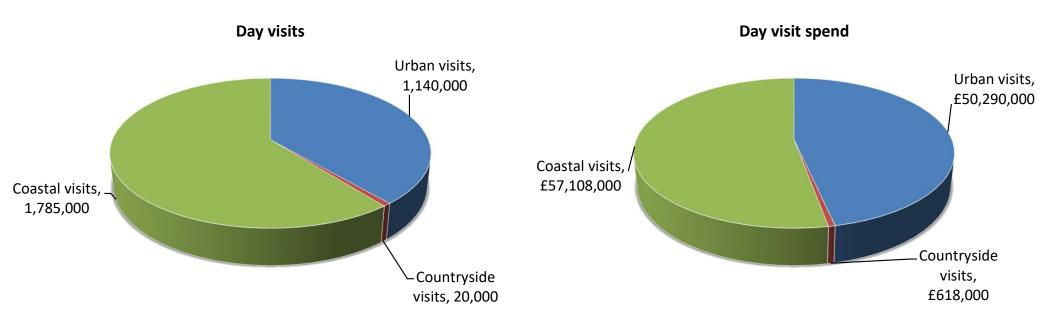
All day visit spend



Area	Day visits	Day visit spend
Bournemouth	4.7	£177.2
Christchurch	1.2	£43.6
East Dorset	1.5	£55.3
North Dorset	1.0	£38.3
Poole	2.9	£108.0
Purbeck	2.7	£89.2
West Dorset	3.7	£129.2
Weymouth	1.7	£72.6

Poole - Day visits by location

Total day visits	Total day visit spend
2,945,000	£108,016,000



Poole – Direct visitor expenditure by category



Accommodation

• UK staying visitors £19,582,000

• Overseas staying visitors £673,000

Totals

£20,255,000 (13%)



Shopping

• UK staying visitors £6,530,000

• Overseas staying visitors £898,000

• Day visitors £29,485,000

£36,913,000 (23%)



Food & drink

• UK staying visitors £11,940,000

• Overseas staying visitors £720,000

• Day visitors £53,484,000

£66,144,000 (41%)



Attractions/entertainment

• UK staying visitors £3,991,000

• Overseas staying visitors £229,000

• Day visitors £8,259,000

£12,479,000 (8%)



Travel

• UK staying visitors £6,591,000

• Overseas staying visitors £261,000

• Day visitors £16,787,000

£23,639,000 (15%)

Poole – Other visitor related expenditure by category



Second Homes £394,000



Boats £2,136,000



Visiting friends and relatives (non-visitor spend) £1,842,000

- Spend on second homes estimates cover rates, maintenance, and replacement of furniture and fittings.
- Spend on boats estimates cover berthing charges, servicing and maintenance and upgrading of equipment.
- Additional spending is incurred by friends and relatives as a result of people coming to stay with them.

Poole – Tourism related employment

Estimated actual employment

Direct 2,398 Indirect 654 Induced 252 Total 3,304

Full time equivalent employment (FTE's)

Direct 1,635 Indirect 574 Induced 221 Total

2,430

Direct employment in businesses in receipt of visitor expenditure (FTE's)	Staying visitor related	Day visitor related	Total
Accommodation	277	14	291
Retailing	54	216	270
Catering	139	589	728
Attractions/entertainment	65	134	199
Transport	24	58	81
Arising from non trip spend	65	0	65
Total Direct	625	1,010	1,635

Poole – Impacts of Covid-19

Staying visitor measures % change compared to 2019	Trips	Nights	Spend
UK staying visitors	-35%	-29%	-22%
Overseas staying visitors	-81%	-69%	-83%
All staying visitors	-38%	-37%	-35%

Day visitor measures % change compared to 2019	Trips	Spend
Urban day visitors	-24%	-19%
Countryside day visitors	-43%	-37%
Coastal day visitors	-22%	-16%
All day visitors	-23%	-18%

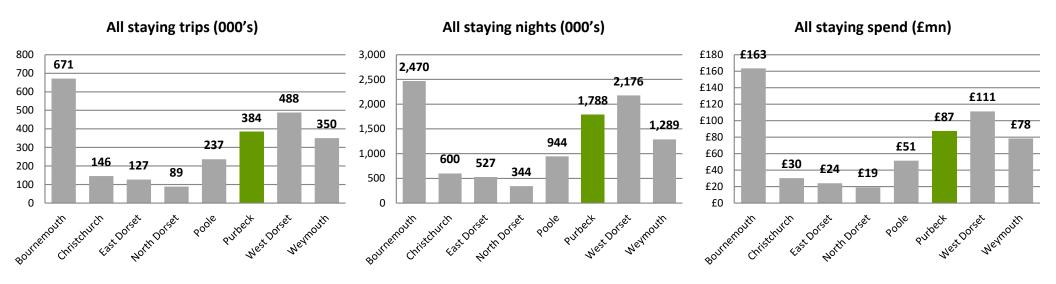
Business turnover change compared to 2019	Staying visitor related	Day visitor related	Total visitor related
Value lost	£41,978,000	£25,128,000	£67,106,000

Value of Tourism 2021

Purbeck

Key Facts					
384,000	Staying visitor trips				
1,788,000	Staying visitor nights				
£87,403,000	Staying visitor spend				
2,695,000	Day visits				
£89,180,000	Day visitor spend				
£176,583,000	Direct visitor spend				
£1,272,597	Other related spend				
£177,855,597	TOTAL VISITOR RELATED SPEND				
3,175	Estimated actual employment				
2,279	FTE employment				
13%	Proportion of all employment				

Purbeck - Staying visits in the county context



Area	Domestic trips (000's)	Overseas trips (000's)	Domestic nights (000's)	Overseas nights (000's)	Domestic spend (millions)	Overseas spend (millions)
Bournemouth	640	31	1,955	515	£143	£21
Christchurch	144	2	559	41	£29	£1
East Dorset	124	3	475	52	£23	£1
North Dorset	87	2	307	37	£18	£1
Poole	231	6	849	95	£49	£3
Purbeck	379	5	1,657	131	£82	£6
West Dorset	481	7	2,071	105	£107	£4
Weymouth	346	4	1,228	61	£76	£2

Purbeck - Staying visits by accommodation type

100

1,000

5,000

Other

Total

Staying with friends and relatives

Dominatio to unista	Tuina	Nielste	Coord
Domestic tourists	Trips	Nights	Spend
Serviced	60,000	158,000	£13,299,000
Self catering	90,000	465,000	£27,915,000
Touring caravans /tents	118,000	554,000	£19,246,000
Static vans/holiday centres	75,000	361,000	£15,336,000
Group/campus	3,000	11,000	£554,000
Paying guest in private homes	0	0	£0
Second homes	9,000	28,000	£1,383,000
Boat moorings	1,000	4,000	£171,000
Other	1,000	2,000	£101,000
Staying with friends and relatives	22,000	73,000	£3,549,000
Total	379,000	1,657,000	£81,554,000
Overseas tourists	Trips	Nights	Spend
Serviced	1,000	5,000	£334,000
Self catering	500	10,000	£530,000
Touring caravans /tents	1,000	14,000	£526,000
Static vans/holiday centres	100	1,000	£42,000
Group/campus	2,000	75,000	£3,808,000
Paying guest in private homes	0	4,000	£80,000
Second homes	100	2,000	£57,000
Boat moorings	0	0	£0

1,000

20,000

131,000

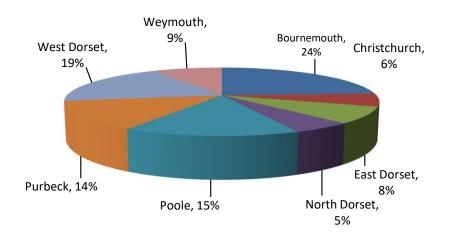
£35,000

£437,000


£5,849,000

Purbeck - Day visits in the county context

All day visits



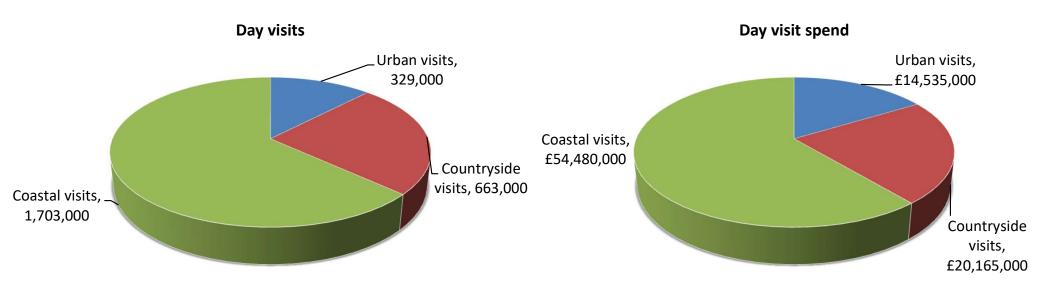
All day visit spend



Area	Day visits	Day visit spend
Bournemouth	4.7	£177.2
Christchurch	1.2	£43.6
East Dorset	1.5	£55.3
North Dorset	1.0	£38.3
Poole	2.9	£108.0
Purbeck	2.7	£89.2
West Dorset	3.7	£129.2
Weymouth	1.7	£72.6

Purbeck - Day visits by location

Total day visits	Total day visit spend
2,695,000	£89,180,000



Purbeck – Direct visitor expenditure by category



Accommodation

• UK staying visitors

£32,837,000

Overseas staying visitors £1,416,000

Totals

£34,253,000 (19%)



Shopping

• UK staying visitors £10,950,000

• Overseas staying visitors £1,889,000

• Day visitors £17,881,000

£30,720,000 (17%)



Food & drink

• UK staying visitors £20,022,000

• Overseas staying visitors £1,514,000

• Day visitors £47,384,000

£68,920,000 (39%)



Attractions/entertainment

• UK staying visitors £6,692,000

• Overseas staying visitors £481,000

Day visitors £8,108,000

£15,281,000 (9%)



Travel

• UK staying visitors £11,052,000

• Overseas staying visitors £548,000

• Day visitors £15,806,000

£27,406,000 (16%)

Purbeck – Other visitor related expenditure by category



Second Homes £466,000



Boats £235,000



Visiting friends and relatives (non-visitor spend) £572,000

- Spend on second homes estimates cover rates, maintenance, and replacement of furniture and fittings.
- Spend on boats estimates cover berthing charges, servicing and maintenance and upgrading of equipment.
- Additional spending is incurred by friends and relatives as a result of people coming to stay with them.

Purbeck – Tourism related employment

Estimated actual employment

Direct 2,548 Indirect 504 Induced 124 Total 3,175

Full time equivalent employment (FTE's)

Direct 1,728 Indirect 442 Induced 109 Total

2,279

Direct employment in businesses in receipt of visitor expenditure (FTE's)	Staying visitor related	Day visitor related	Total
Accommodation	445	12	457
Retailing	89	124	214
Catering	225	496	721
Attractions/entertainment	105	123	228
Transport	38	52	89
Arising from non trip spend	19	0	19
Total Direct	922	806	1,728

Purbeck – Impacts of Covid-19

Staying visitor measures % change compared to 2019	Trips	Nights	Spend
UK staying visitors	-19%	-14%	-18%
Overseas staying visitors	-81%	-50%	-66%
All staying visitors	-22%	-18%	-25%

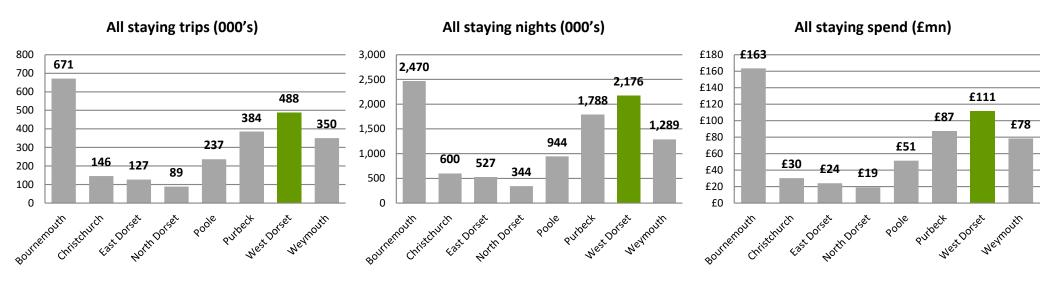
Day visitor measures % change compared to 2019	Trips	Spend
Urban day visitors	-25%	-19%
Countryside day visitors	-41%	-37%
Coastal day visitors	-22%	-16%
All day visitors	-28%	-23%

Business turnover change compared to 2019	Staying visitor related	Day visitor related	Total visitor related
Value lost	£35,570,000	£26,263,000	£61,833,000

Value of Tourism 2021 West Dorset

Key	Facts
488,000	Staying visitor trips
2,175,700	Staying visitor nights
£111,322,000	Staying visitor spend
3,694,000	Day visits
£129,209,000	Day visitor spend
£240,531,000	Direct visitor spend
£1,997,000	Other related spend
£242,528,000	TOTAL VISITOR RELATED SPEND
4,793	Estimated actual employment
3,421	FTE employment
11%	Proportion of all employment

West Dorset - Staying visits in the county context



Area	Domestic trips (000's)	Overseas trips (000's)	Domestic nights (000's)	Overseas nights (000's)	Domestic spend (millions)	Overseas spend (millions)
Bournemouth	640	31	1,955	515	£143	£21
Christchurch	144	2	559	41	£29	£1
East Dorset	124	3	475	52	£23	£1
North Dorset	87	2	307	37	£18	£1
Poole	231	6	849	95	£49	£3
Purbeck	379	5	1,657	131	£82	£6
West Dorset	481	7	2,071	105	£107	£4
Weymouth	346	4	1,228	61	£76	£2

West Dorset - Staying visits by accommodation type

100

2,700

7,000

Staying with friends and relatives

Other

Total

Domestic tourists	Trips	Nights	Spend	
Serviced	84,000	221,000	£18,624,000	
Self catering	148,000	761,000	£45,714,000	
Touring caravans /tents	125,000	585,000	£20,292,000	
Static vans/holiday centres	61,000	292,000	£12,411,000	
Group/campus	0	1,000	£43,000	
Paying guest in private homes	0	0	£0	
Second homes	14,000	45,000	£2,179,000	
Boat moorings	0	0	£0	
Other	1,000	5,000	£223,000	
Staying with friends and relatives	49,000	161,000	£7,843,000	
Total	481,000	2,071,000	£107,328,000	
Overseas tourists	Trips	Nights	Spend	
Serviced	1,800	14,300	£1,033,000	
Self catering	800	15,900	£868,000	
Touring caravans /tents	1,200	14,500	£555,000	
Static vans/holiday centres	100	700	£34,000	
Group/campus	100	5,800	£293,000	
Paying guest in private homes	0	3,600	£80,000	
Second homes	100	3,700	£89,000	
Boat moorings	0	0	£0	

2,100

44,300

104,700

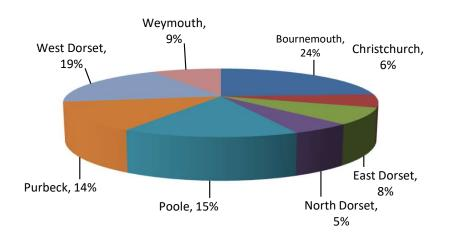
£76,000

£966,000


£3,994,000

West Dorset - Day visits in the county context

All day visits



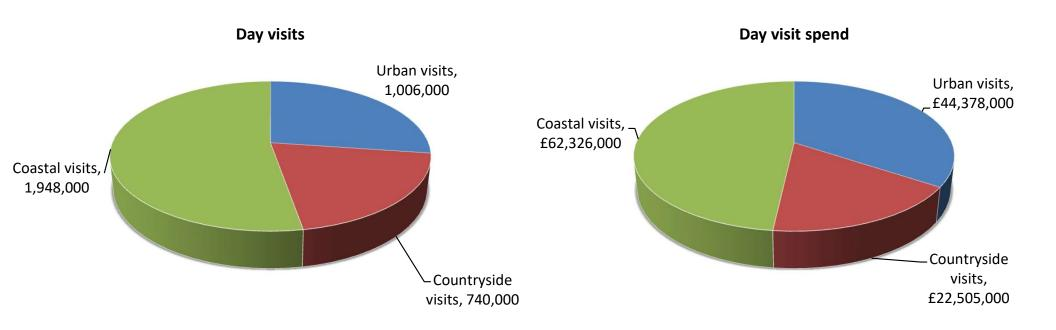
All day visit spend



Area	Day visits	Day visit spend
Bournemouth	4.7	£177.2
Christchurch	1.2	£43.6
East Dorset	1.5	£55.3
North Dorset	1.0	£38.3
Poole	2.9	£108.0
Purbeck	2.7	£89.2
West Dorset	3.7	£129.2
Weymouth	1.7	£72.6

West Dorset - Day visits by location

Total day visits	Total day visit spend
3,694,000	£129,209,000



West Dorset – Direct visitor expenditure by category



Accommodation

• UK staying visitors

£43,215,000

 Overseas staying visitors £967,000 **Totals**

£44,182,000 (18%)



Shopping

 UK staying visitors £14,411,000

 Overseas staying visitors £1,290,000 £32,433,000

Day visitors

£48,134,000 (20%)



Food & drink

 UK staying visitors £26,350,000

 Overseas staying visitors £1,034,000

Day visitors £65,249,000 £92,633,000 (39%)



Attractions/entertainment

 UK staying visitors £8,807,000

 Overseas staying visitors £328,000

 Day visitors £11,203,000 £20,338,000 (8%)



Travel

 UK staying visitors £14,545,000

• Overseas staying visitors £375,000

Day visitors £20,326,000 £35,246,000 (15%)

West Dorset – Other visitor related expenditure by category



Second Homes £734,000



Boats £0



Visiting friends and relatives (non-visitor spend) £1,263,000

- Spend on second homes estimates cover rates, maintenance, and replacement of furniture and fittings.
- Spend on boats estimates cover berthing charges, servicing and maintenance and upgrading of equipment.
- Additional spending is incurred by friends and relatives as a result of people coming to stay with them.

West Dorset – Tourism related employment

Direct Indirect Induced Total 4,793

Full time equivalent employment (FTE's)

Direct	Indirect	Induced	Total
2,668	591	163	3,421

Direct employment in businesses in receipt of visitor expenditure (FTE's)	Staying visitor related	Day visitor related	Total
Accommodation	654	19	673
Retailing	124	257	382
Catering	327	778	1,105
Attractions/entertainment	153	194	347
Transport	55	76	131
Arising from non trip spend	30	0	30
Total Direct	1,343	1,324	2,668

West Dorset – Impacts of Covid-19

Staying visitor measures % change compared to 2019	Trips	Nights	Spend
UK staying visitors	-20%	-15%	-16%
Overseas staying visitors	-85%	-73%	-84%
All staying visitors	-25%	-23%	-27%

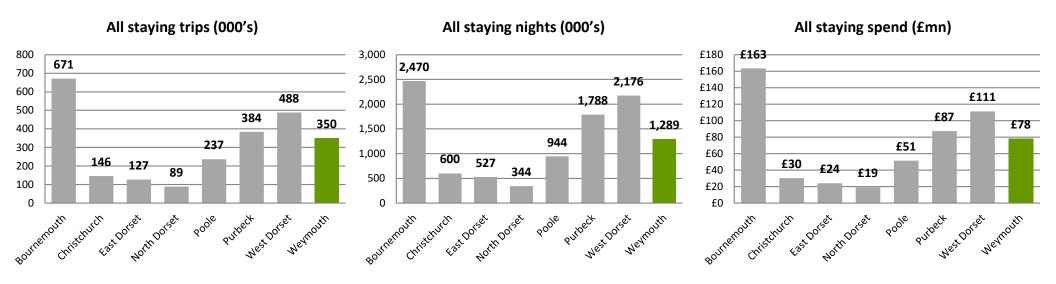
Day visitor measures % change compared to 2019	Trips	Spend
Urban day visitors	-24%	-19%
Countryside day visitors	-41%	-37%
Coastal day visitors	-22%	-16%
All day visitors	-27%	-22%

Business turnover change compared to 2019	Staying visitor related	Day visitor related	Total visitor related
Value lost	£52,555,000	£36,859,000	£89,414,000

Value of Tourism 2021 Weymouth & Portland

Key Facts				
350,000	Staying visitor trips			
1,288,700	Staying visitor nights			
£78,360,000	Staying visitor spend			
1,678,000	Day visits			
£72,606,000	Day visitor spend			
£150,966,000	Direct visitor spend			
£2,276,965	Other related spend			
£153,242,965	TOTAL VISITOR RELATED SPEND			
3,584	Estimated actual employment			
2,622	FTE employment			
13%	Proportion of all employment			

Weymouth & Portland - Staying visits in the county context



Area	Domestic trips (000's)	Overseas trips (000's)	Domestic nights (000's)	Overseas nights (000's)	Domestic spend (millions)	Overseas spend (millions)
Bournemouth	640	31	1,955	515	£143	£21
Christchurch	144	2	559	41	£29	£1
East Dorset	124	3	475	52	£23	£1
North Dorset	87	2	307	37	£18	£1
Poole	231	6	849	95	£49	£3
Purbeck	379	5	1,657	131	£82	£6
West Dorset	481	7	2,071	105	£107	£4
Weymouth	346	4	1,228	61	£76	£2

Weymouth & Portland - Staying visits by accommodation type

100

1,700

4,000

Other

Total

Staying with friends and relatives

Domestic tourists	Trips	Nights	Spend
Serviced	177,000	468,000	£39,442,000
Self catering	41,000	210,000	£12,615,000
Touring caravans /tents	6,000	28,000	£955,000
Static vans/holiday centres	79,000	383,000	£16,269,000
Group/campus	0	0	£23,000
Paying guest in private homes	0	0	£0
Second homes	4,000	14,000	£691,000
Boat moorings	6,000	19,000	£903,000
Other	1,000	3,000	£142,000
Staying with friends and relatives	31,000	103,000	£5,010,000
Total	346,000	1,228,000	£76,051,000
Overseas tourists	Trips	Nights	Spend
Serviced	1,700	13,700	£990,000
Self catering	200	4,400	£239,000
Touring caravans /tents	100	700	£26,000
Static vans/holiday centres	100	900	£44,000
Group/campus	100	3,100	£155,000
Paying guest in private homes	100	7,200	£161,000
Second homes	0	1,200	£28,000
Boat moorings	0	0	£0

1,300

28,300

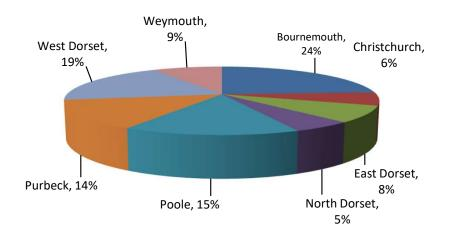
60,700

£49,000

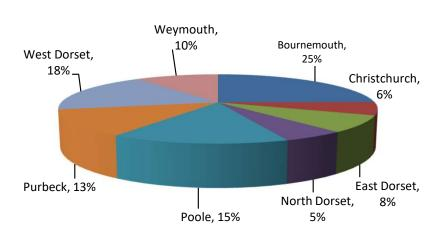
£617,000 £2,309,000

Weymouth & Portland - Day visits in the county context

All day visits



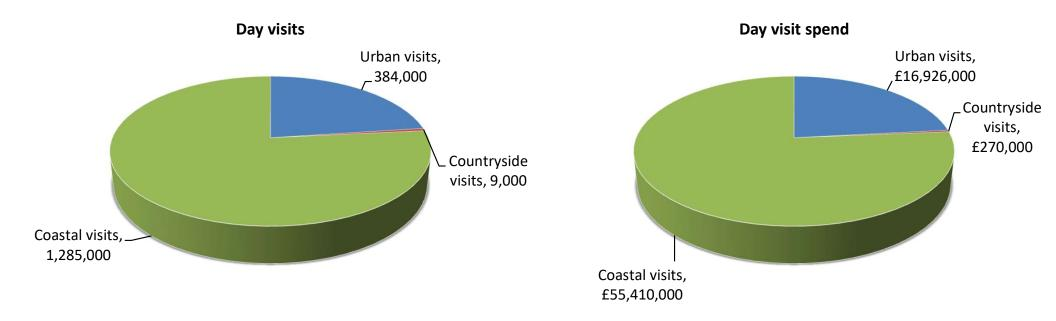
All day visit spend



Area	Day visits	Day visit spend
Bournemouth	4.7	£177.2
Christchurch	1.2	£43.6
East Dorset	1.5	£55.3
North Dorset	1.0	£38.3
Poole	2.9	£108.0
Purbeck	2.7	£89.2
West Dorset	3.7	£129.2
Weymouth	1.7	£72.6

Weymouth & Portland - Day visits by location

Total day visits	Total day visit spend
1,678,000	£72,606,000



Weymouth & Portland – Direct visitor expenditure by category



Accommodation

£30,621,000

Overseas staying visitors

£559,000

Totals

£31,180,000 (21%)



Shopping

 UK staying visitors £10,211,000

 Overseas staying visitors £746,000

 Day visitors £14,638,000 £25,595,000 (17%)



Food & drink

 UK staying visitors £18,671,000

 Overseas staying visitors £598,000

Day visitors £38,715,000 £57,984,000 (38%)



Attractions/entertainment

 UK staying visitors £6,241,000

 Overseas staying visitors £190,000

 Day visitors £5,669,000 £12,100,000 (8%)



Travel

 UK staying visitors £10,306,000

 Overseas staying visitors £217,000

Day visitors £13,584,000 £24,107,000 (16%)

Weymouth & Portland – Other visitor related expenditure by category



Second Homes £233,000



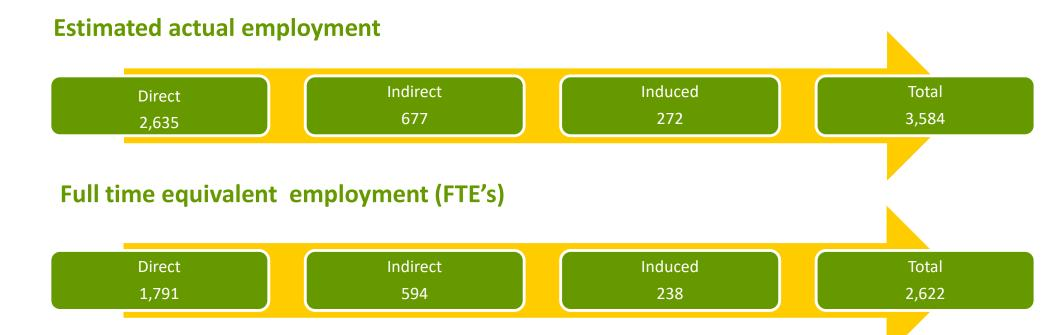
Boats £1,237,000



Visiting friends and relatives (non-visitor spend) £807,000

- Spend on second homes estimates cover rates, maintenance, and replacement of furniture and fittings.
- Spend on boats estimates cover berthing charges, servicing and maintenance and upgrading of equipment.
- Additional spending is incurred by friends and relatives as a result of people coming to stay with them.

Weymouth & Portland – Tourism related employment



Direct employment in businesses in receipt of visitor expenditure (FTE's)	Staying visitor related	Day visitor related	Total
Accommodation	487	12	499
Retailing	92	123	214
Catering	243	488	730
Attractions/entertainment	113	105	218
Transport	41	53	95
Arising from non trip spend	34	0	34
Total Direct	1,011	780	1,791

Weymouth & Portland – Impacts of Covid-19

Staying visitor measures % change compared to 2019	Trips	Nights	Spend
UK staying visitors	-22%	-16%	-24%
Overseas staying visitors	-86%	-73%	-85%
All staying visitors	-25%	-24%	-32%

Day visitor measures % change compared to 2019	Trips	Spend
Urban day visitors	-24%	-19%
Countryside day visitors	-40%	-37%
Coastal day visitors	-22%	-17%
All day visitors	-23%	-18%

Business turnover change compared to 2019	Staying visitor related	Day visitor related	Total visitor related
Value lost	£51,143,000	£16,278,000	£67,421,000