

ADDRESS

715 Locust St Evansville, IN 47708

PHONE

812.435.5770

FAX

812.435.5500

MANAGEMENT TEAM

General Manager

Nick Wallace 812.437.8283

nwallace@oldnationaleventsplaza.com

Ticketing Services Manager

Emily Kemper 812.437.8287

ekemper@oldnationaleventsplaza.com

Director of Sales & Marketing

Ginger Harper 812.437.8302

gharper@oldnationaleventsplaza.com

Director of Food & Beverage

Brittany Shouse 812.893.8288

bshouse@oldnationaleventsplaza.com

Assistant Director of Operations

Cierra Conrad 812.893.8663

cconrad@oldnationaleventsplaza.com

Event Manager

Taylor Money 812.484.5824

tmoney@oldnationaleventsplaza.com

Catering Manager

Mary Pugh 812.437.8391

mpugh@oldnationaleventsplaza.com

Merchandise

Lauren Burch (812) 437-8281

lburch@oldnationaleventsplaza.com

LOADING DOCK


Located on the Walnut St side of the facility

Docks 3 & 4 are dedicated to the Stage

- 2 Dock Bays located Off-Stage Right, with 50ft flat push to Off-SR storage
- 8ft w x 10ft h rollup doors (1) permanent dock plate, (1) moveable dock plate

Freight Elevator to Basement located Off-Stage Right

Docks 1 & 2 are subject to availability and will be discussed during the advance



STAGE INFORMATION

Proscenium width: 57′ - 11″ Proscenium height: 28′

Wall to Wall Stage Width: 98'

Center Line to Fly Floor Edge: 41'- 5" Plaster Line to First US Obstruction: 43' DS Edge to First US Obstruction: 52'

DS Edge of Orchestra Pit to First US Obstruction: 59' - 10"

DS Edge to Plaster Line: 9'

DS Edge of Orchestra Pit at Stage Level to Plaster Line: 16' - 10"

1st Catwalk Throw to DS Center: 62'- 67' 2nd Catwalk Throw to DS Center: 90'- 94' Follow Spot Booth Throw to DS Center: 153'

FOH Mix to DSC: 88'

Lighting & Sound Booth to DSC: 120'

Grand Tier Rail to DSC: 93'- 95' Balcony Rail to DSC: 125'- 127'

LABOR

All stage and truck labor is provided through IATSE Local 102 For current stagehand rates, and to advance labor, please contact house Event Manager





RIGGING

DOUBLE PURCHASE system from Tiffen Rigging - Re-roped with multiline in August 2002

49 Line Sets

Operated from SL Fly floor – 10'- 0" above stage floor

Grid Height: 61′- 0″ Bottom of Loft: 60′- 0″ Maximum Fly Height: 59′- 0″ Battens- See Line Set Schedule

49 - 70'- 0" Double Purchase on 6" centers

4 - 70'- 0" Motorized dedicated Electric battens

2 - Motorized dedicated Orchestra Shell ceiling panels

Arbor Capacity: 2,000lbs (1,000lbs at pipe)

Chain motors can be rigged from the Grid using 4" schedule 80 pipe sections.

Standard safe rigging practices are required.

Dedicated Sound points - located 3'- 0" DS of proscenium

Points DS of Plaster - located 10'- 0" DS of proscenium at every 8'- 0" across

SOFT GOODS

List of available soft goods in Aiken Theatre

ТҮРЕ	QUANTITY	HEIGHT	WIDTH	COLOR	NOTES
Main Curtain	1	28′	70′	Red	Includes Valance
Border	5	15′6″	70′	Black	
Legs	5 (pairs)	22′ 8″	22′	Black	
Travelers	3	22′ 8″	70′	Black	

LINESET SCHEDULE

LINEST	PLASTER	HOUSING HANG	SHOW HANG	PIPE WEIGHT	NOTES
	8"	Valence			Controls from SR
1	1'-5"	Main Drape			
2	2'-6"				
3	2'-11"	ant El			
,	3'-7" 4'-4"	1 st Electric			
<u>4</u> 5	5′				
6	5'-8"				
- 0	6'-5"	1st Orchestra Shell			
7	7'-5"	. Gronostia onen			
8	7'-11"	1 st Border			
9	8'-6"	1 st Legs			
10	9'-1"				
11	9'-9"				
12	10'-4"	act T			
13 14	11'-5" 12'-8"	1 st Traveler			
15	13'	2 nd Border			
16	13'-8"	2 nd Legs			
17	14'-2"	2 2040			
	15'-1"	2 nd Electric			
18	15'-10"				
19	16'-3"				
20	16'-9"				
21	17'-4"				
	18'-1"	2 nd Orchestra Shell			
22	18'-11"				
23 24	19'-4" 19'-10"	3 rd Border			
25	20'-3"	3 rd Legs			
26	20'-7"	0 2040			
27	21'-3"				
28	22'-7"	2 nd Traveler			
29	23'-4"				
	24'-5"	3 rd Electric			
30	25'-6"	/th Downton			
31 32	26'-3" 27'-1"	4 th Border 4 th Legs			
33	28'-8"	4 Leys			
34	29'-3"				
35	29'-10"				
36	30'-8"				
37	31'-1"				
38	31'-9"	5 th legs			
39	33'-2"				
40	34'-2"				
41 42	35' 35'-10"	5 th Border			
42	36'-10"	4 th Electric			
43	37'-8"	3 rd Traveler			
44	38'-8"	3 11440101			
45	39'-5"				
46	40′-1″				
47	41'	4 th Traveler			Empty track
48	41'-8"	Сус			
49	42'-5"				Very close to back wall
Notes		Width of stage is 101' from wall to wall	Plaster line to back wall is 44'	Double purchase system	Proscenium opening is 58'

ORCHESTRA PIT

Hydraulic Orchestra Pit

- Stage Level
- Floor Level Rows AAA, BBB, CCC
- Pit Level

Pit = 40ft at widest point x 12ft at deepest point

SHOW POWER

AMPS	LOCATION
800, 208V	Mid Stage Right
800, 208V	Mid Stage Left

Bare wire tails

Dedicated sound ground available at both locations.

LIGHTING CONTROL & DIMMING

ETC Ion console with tablet running ARFR software House Light Control located:

- Lighting Booth
- FOH Mix
- Stage Manager Panel DSR

#	MODEL	LOCATION
18	Source 4 PAR w/ Iens kits	On stage 1st Electric
6	Source 4	On stage 1st Electric
18	Source 4 PAR w/ lens kits	On stage 2 nd Electric
6	Source 4	On stage 2 nd Electric
18	Source 4 PAR w/ Iens kits	On stage 3 rd Electric
6	Source 4	On stage 3 rd Electric
6	3 color Cyc lights	On stage 4 th Electric
22	Source 4 26 Degree Ellipsoidal	1 st Catwalk (nearest to stage)
18	Source 4 19 Degree Ellipsoidal	2 nd Catwalk (furthest from stage)
5	Source 4 10 Degree Ellipsoidal	2 nd Catwalk (furthest from stage)
12	Source 4 5 Degree Ellipsoidal	Balcony Rail
4	Source 4 10 Degree Ellipsoidal	Balcony Rail
4	2K Strong Xenon Super Trouper	Spot Booth

DIMMER SCHEDULE

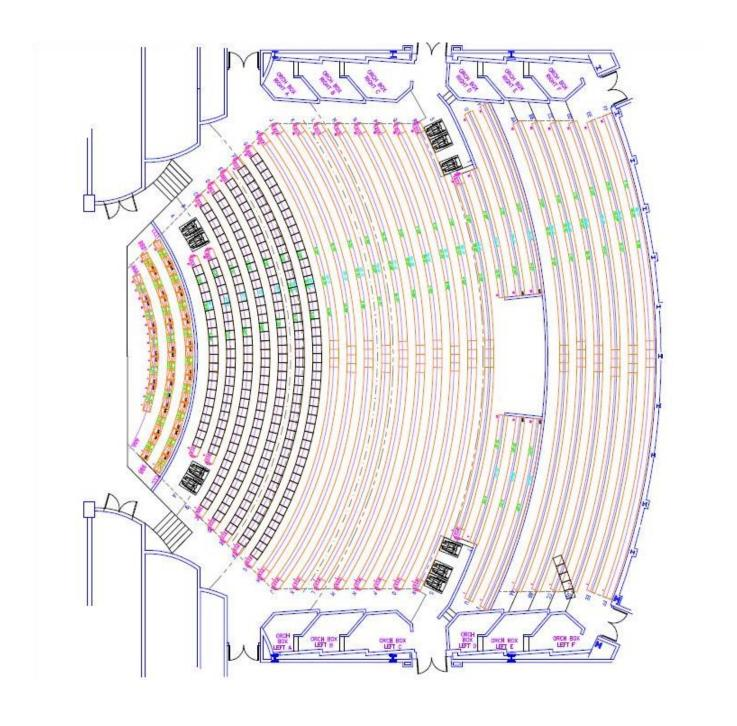
1-4	Followspot Booth	
5-16	1st Balcony Rail	
17-22	2 nd Balcony Box Seat House Left	
23-28	2 nd Balcony Box Seat House Right	
29-40	2 nd Balcony Rail	
41-82	2 nd Catwalk	
83-127	1st Catwalk	
128-145	Proscenium Catwalk	
146-151	House Left Box Boom 1	
152-157	House Right Box Boom 1	
158-163	House Left Box Boom 2	
164-169	House Right Box Boom 2	
170-173	Orchestra Pit Stage Right	
174-177	Orchestra Pit Stage Left	
178-217	1 st Electric	
218-257	2 nd Electric	
258-297	3 rd Electric	
298-337	Cyc Electric	
	Drop Box - Dimmer #'s available	
	Drop Box	
410-417	Down-Stage Right Proscenium Wall	
418-425	Down-Stage Left Proscenium Wall	
426-433	Up-Stage Right Proscenium Wall	
434-441	Up-Stage Left Proscenium Wall	
445-462	1st Orchestra Shell Electrics	Dedicated
463-480	2 nd Orchestra Shell Electrics	Dedicated
494-505	Down-Stage Platform Zipstrips	Dedicated
506-513	Up-Stage Platform Zipstrips	Dedicated
514-517	Proscenium Catwalk	

AUDIO

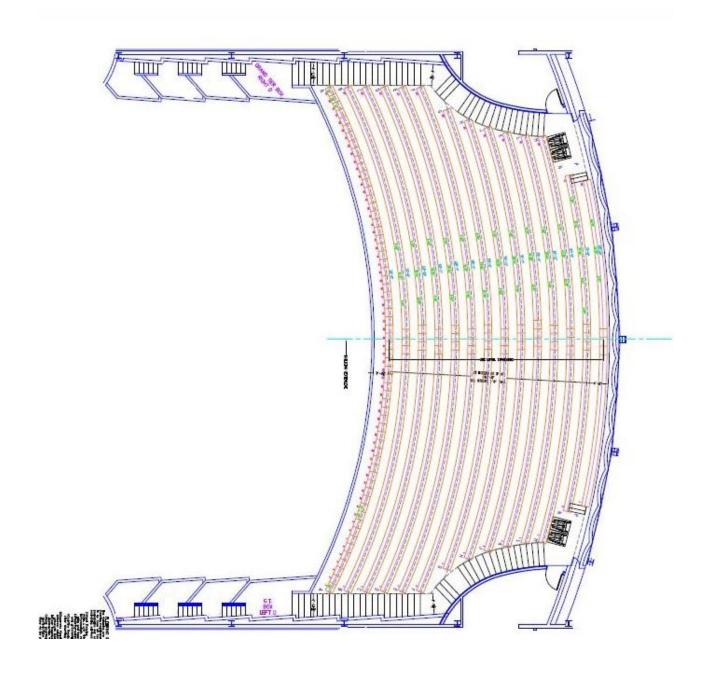
■ DDA CS3/ 40 channel Audio board located in Sound Booth

- Left and right stack has EAW MH660E long throw md/hi, 2 BV525 long throw bass, and MH690IE mid throw mid/hi.
- 93dB Max
- The center cluster has EAW AS690 mid/hi/low, and MH690IE hi/mid/short throw.
- There are MK2194 speakers positioned on the catwalks, and various other smaller speakers on the pit lip and under balconies.
- Crown Com-tech 410, 810, and 1610 Amps
- EV EQ-131 Equalizers
- EAW MX8750 processors
- Rane AD22B digital delays
- Rane PE17 parametric equalizers
- Compressors
- 360 Systems Instant Replay machine
- PA rooms are located DSL and DSR in which to situate amps and stacks.
- FOH Mix located at Orchestra rear. House tie-in can be accomplished here, or backstage.
- (3) 12" conduits run from FOH to the orchestra pit. Road snakes must use these, as there are no center aisles in the auditorium.

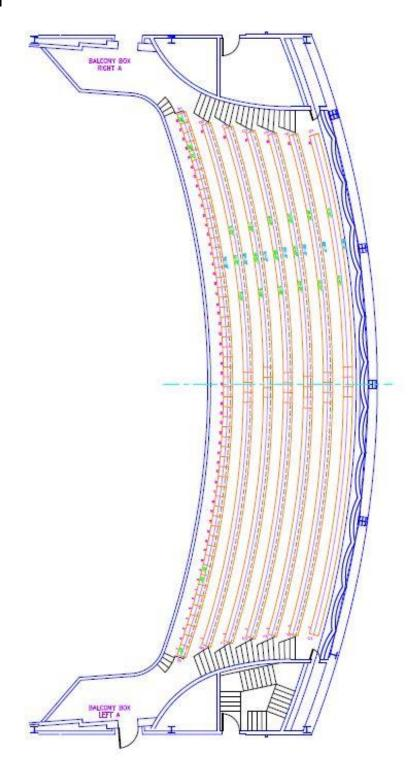
ORCHESTRA LEVEL

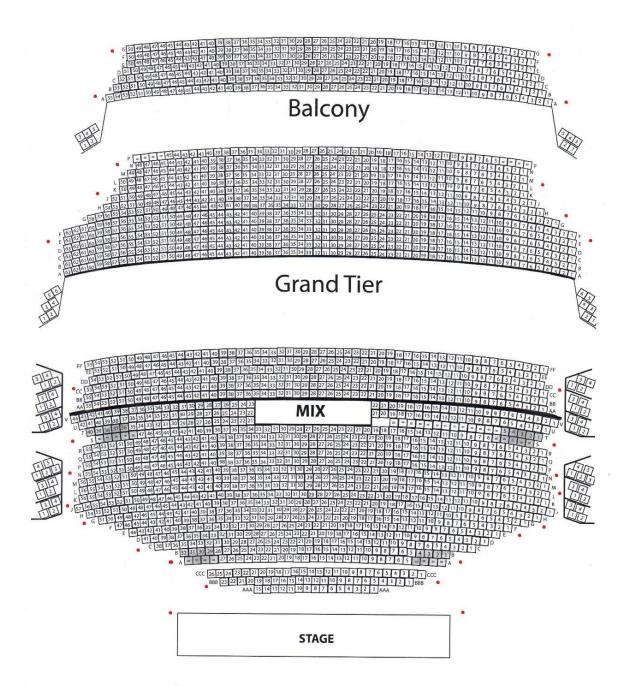


GRAND TIER

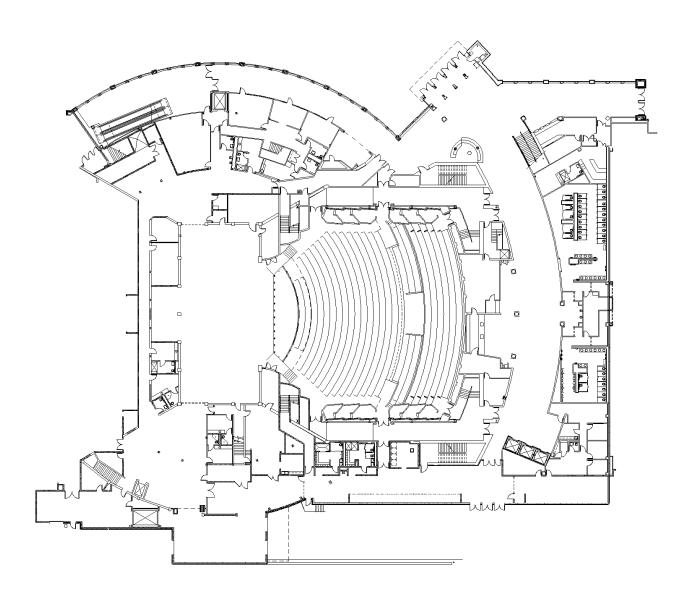


BALCONY

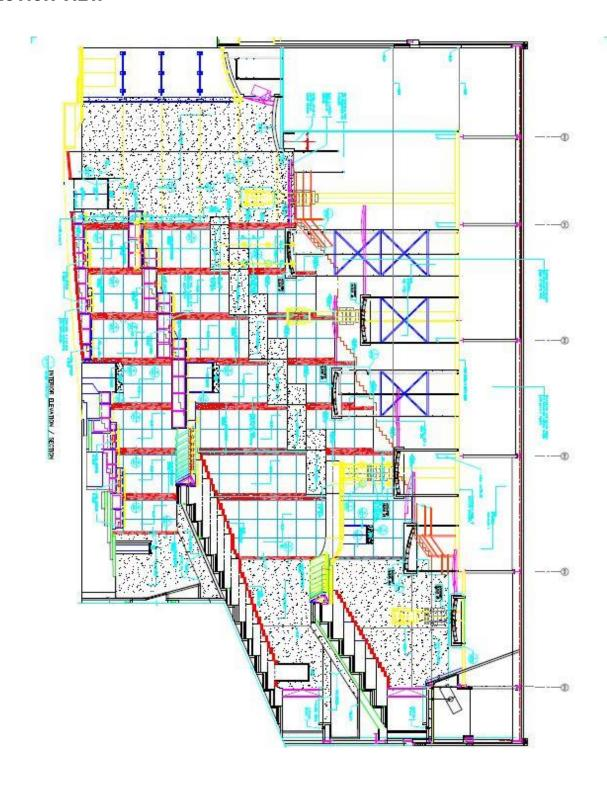




GROUND PLAN



SECTION VIEW



DRESSING ROOMS

ROOM#	LOCATION	SINK	TOILET	SHOWER
101	Off Right	1	1	1
102	Off Right	1	1	1
103	US Crossover	1	1	1
104	US Crossover	1	1	1
105	Off Left	1	1	1
LL1	Basement	1	1	1
LL2- chorus	Basement	3	3	3
LL3	Basement	1	1	1
LL4- chorus	Basement	3	3	3
LL5	Basement	1	1	1
LL6	Basement	1	1	1
LL7	Basement	1	1	1

PRODUCTION ROOMS

ROOM	LOCATION	NOTES
Wardrobe	Off Right	2 washers, 2 dryers
Production office	US Crossover	Hardline internet available
Tech office	US Crossover	
Orchestra room	Basement	

ADDITIONAL INFORMATION

BOX OFFICE

Tickets sold through our box office or Ticket Master (www.ticketmaster.com)

Box Office Phone: 812.435.8200 Hours: Monday - Friday, 10am - 5pm

FOOD & BEVERAGE SAVOR... Exclusive Catering

All food and beverage serviced in house. Menus must be prearranged and can accommodate almost any request.

HOTELS

Name	Address	Phone #	Distance
DoubleTree by Hilton	601 Walnut St	812.423.5002	.1 mi
	Evansville, IN 47708		
Hyatt Place Downtown	202 SE 2nd St	812.777.3203	.4 mi
	Evansville, IN 47713		
Holiday Inn Express &	20 Walnut St	812.773.6655	.5 mi
Suites	Evansville, IN 47708		
Bally's Evansville	421 NW Riverside Dr	812.433.4000	1.0 mi
-	Evansville, IN 47708		
Le Merigot	615 NW Riverside Dr	812.433.4700	1.0 mile
-	Evansville, IN 47708		
Hampton Inn Evansville	5701 US-41 Evansville, IN	812.464.1010	6.1 mi
Airport	47711		
Holiday Inn Evansville	7101 US-41 North Evansville, IN	812-867-7999	6.5 mi
Airport	47725		