





*-PRESENTS-*

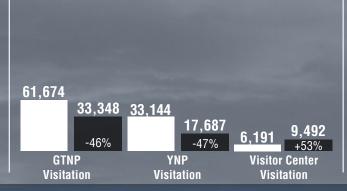
# 

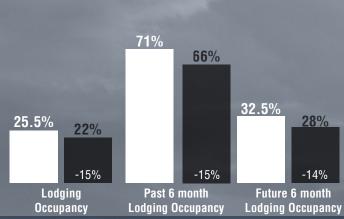
NOVEMBER 1 – NOVEMBER 30, 2022 **BUSINESS INSIGHTS** 

#### WELCOME NEW CHAMBER MEMBERS:

Off Grid Experiences • Trinity Real Estate Group

#### VISITOR DATA NOVEMBER 2021 2022





## JOIN US FOR JANUARY'S BUSINESS OVER BREAKFAST: **JANUARY 5, 2023 • 8:00-9:00AM**

Managing Air Service for Jackson Hole: With Senator Mike Gierau. Join the Chamber and Senator Mike Gierau as they speak to the history of air service in Jackson Hole. What the current situation and challenges are, and the future and evolution of air service in the region.



#### SEPTEMBER LODGING TAX COLLECTION Two month lag time in reporting, fiscal year begins in July 22/23




## NOVEMBER LICENSES AND PERMITS



**Business Licenses Issued Construction** (issued permits) \*Permits include both commercial and residential

Unreliable past data to provide \$8,184,796 comparison at this time



80000

70000

60000

50000 40000

20000

10000

## OCTOBER SALES & USE TAX

22/23

21/22

The Sales and Use tax amount reflects monthly tax collections dispersed back to Teton County (55% to County and 45% to Town). It includes 4% state + 1% county option, it does not include 1% SPET, Lodging and Resort District Tax collections. The State of Wyoming retains about 69% of the 4% state tax collections as per statute. \* Two months lag time in reporting: Fiscal year begins in July.



\*Year to Date Sales and Use Tax Distribution From WY.

- 2021 — 2022 YTD 377,484

JH AIRPORT STATS (ENPLANEMENTS)

#### YEAR OVER YEAR DATA **VISITATION NUMBERS** 1200000 GTNP October 2022 1000000 GTNP 2022 YTD 2,325,681 visitation numbers unavailable 800000 600000 YNP 2022 YTD 2,727,613 400000 200000 FEB MAR APRIL MAY JUNE JULY AUG SEPT OCT NOV DEC 2022/2023 YTD \$4,824,384.18

## **LODGING TAX** 2000000 1500000 1000000 500000 JULY AUG SEPT OCT NOV DEC JAN FEB MAR APR MAY

12000000 - 2021/2022 10000000 \*Two month lag time in reporting. Fiscal Year 8000000 Begins in July. 6000000 4000000 2000000 JULY AUG SEPT OCT

JAN FEB MAR APRIL MAY JUNE JULY AUG SEPT OCT NOV DEC **SALES AND USE TAX** Unreliable past data to provide 2021/2022 comparison at this time

Sources: Wyoming Dept. of Revenue, Teton County Building Dept MLS and JHRE Associates internal database, Town of Jackson, Jackson Hole Chamber, Jackson Hole Airport, National Park Service

For more information, send inquiries to kent@jacksonholechamber.com Data collected from the Jackson Hole Chamber of Commerce • www.jacksonholechamber.com