





-PRESENTS-

DECEMBER 1 - DECEMBER 31, 2022 | BUSINESS INSIGHTS

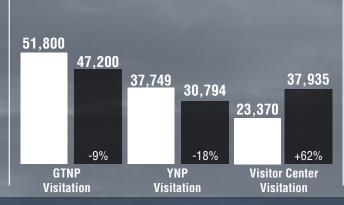
WELCOME NEW CHAMBER MEMBERS:

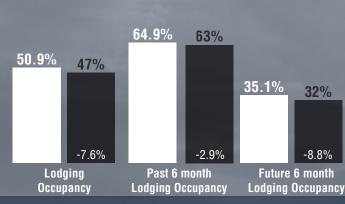
Teton Paint & Sip • Nida Risto LLC • B'spok LLC/Antelope Trails Ranch • Goosewing Ranch Home Yoga Studio • Nora's Fish Creek Inn • Judge Roy Bean's Old Time Photo Studio

VISITOR DATA

DECEMBER

2021 2022





JOIN US FOR FEBRUARY'S BUSINESS OVER BREAKFAST: February 3, 2023 • 8:00-9:00AM **DEI Discussion with Kris Shean**



Moving Forward. A business development program introducing DEI (Diversity, Equity, Inclusion) into the workplace and boardroom. A brief outline over Diversity, Equity, and Inclusion. How, as an employer, do you engage your employees?

OCTOBER LODGING TAX COLLECTION

Two month lag time in reporting, fiscal year begins in July



DECEMBER LICENSES AND PERMITS



Construction (issued permits) **Business Licenses Issued** *Permits include both commercial and residential

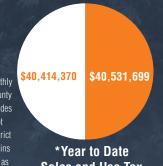
\$5,707,102 \$5,673,572 Monthly Sales and Use Tax

Distribution From WY.

22/23 21/22 The Sales and Use tax amount reflects monthly tax collections dispersed back to Teton County

NOVEMBER SALES & USE TAX

(55% to County and 45% to Town). It includes 4% state + 1% county option, it does not include 1% SPET, Lodging and Resort District Tax collections. The State of Wyoming retains about 69% of the 4% state tax collections as per statute. * Two months lag time in reporting: Fiscal year begins in July.



Sales and Use Tax Distribution From WY.

VISITATION NUMBERS

GTNP 2022 YTD 2,406,229 YNP 2022 YTD 2,758,407

'EAR OVER YEAR DATA JH AIRPORT STATS (ENPLANEMENTS) - 2021 — 2022 YTD 377,484 80000 70000 60000 50000 40000 20000 10000 JAN FEB MAR APRIL MAY JUNE JULY AUG SEPT OCT NOV DEC

LODGING TAX 2000000 1500000

1000000

500000

1200000

1000000

800000

600000

400000

200000



FEB MAR APRIL MAY JUNE JULY AUG SEPT OCT NOV DEC

reporting. Fiscal Year Begins in July.

- 2021/2022

2022/2023 YTD \$5,306,203

SALES AND USE TAX 12000000 Unreliable past \$40,531,699 data to provide 10000000 comparison at 2021/2022 this time 8000000 6000000 4000000 2000000 JULY AUG SEPT OCT

Sources: Wyoming Dept. of Revenue, Teton County Building Dept MLS and JHRE Associates internal database, Town of Jackson, Jackson Hole Chamber, Jackson Hole Airport, National Park Service

JULY AUG SEPT OCT NOV DEC JAN FEB MAR APR MAY For more information, send inquiries to kent@jacksonholechamber.com Data collected from the Jackson Hole Chamber of Commerce • www.jacksonholechamber.com