2023 FACTS & FIGURES





Year in Review 2023



2.2 Million

Overnight Trips to Kelowna



60.03%

Average Hotel Occupancy



Average Daily Rate (ADR)

\$112.56

Revenue Per Available Room (RevPAR)



2.03 Million

Passengers through YLW



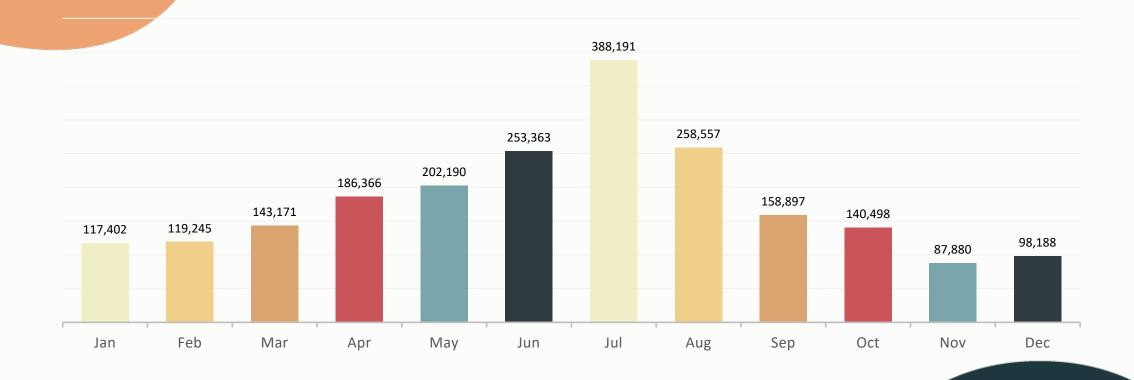
\$171 Million

Room Revenue



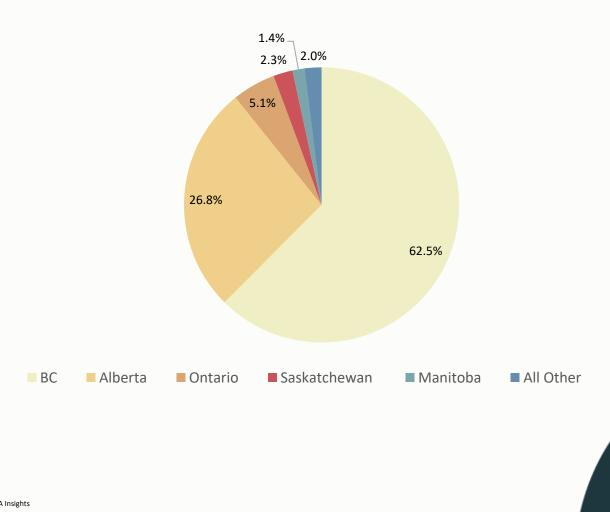


Overnight Trips by Month 2023



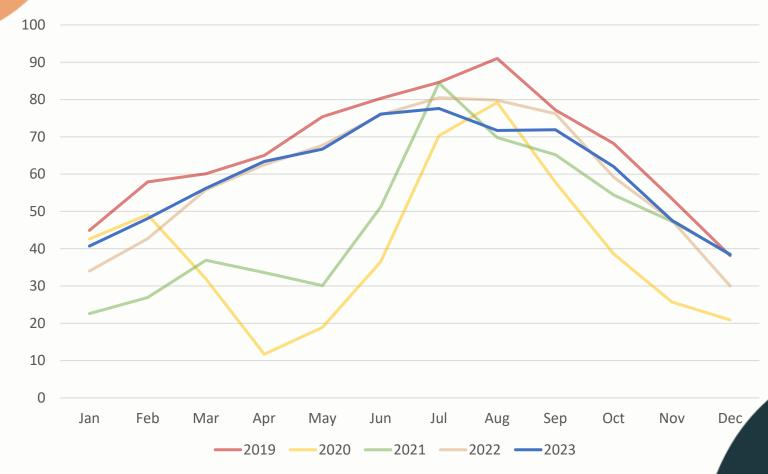


Visitor Origin 2023 – Domestic





Hotel Occupancy (2019-2023)





Source: Hotel data provided by STR, LLC / STR Global, Ltd. Trading as "STR"

Year in Review 2023



4,500+

Approximate Hotel Rooms in the Central Okanagan



2,500+

Tourism related businesses in Kelowna



40+ Wineries

20+ Craft Breweries

9th busiest airport

19 Golf Courses



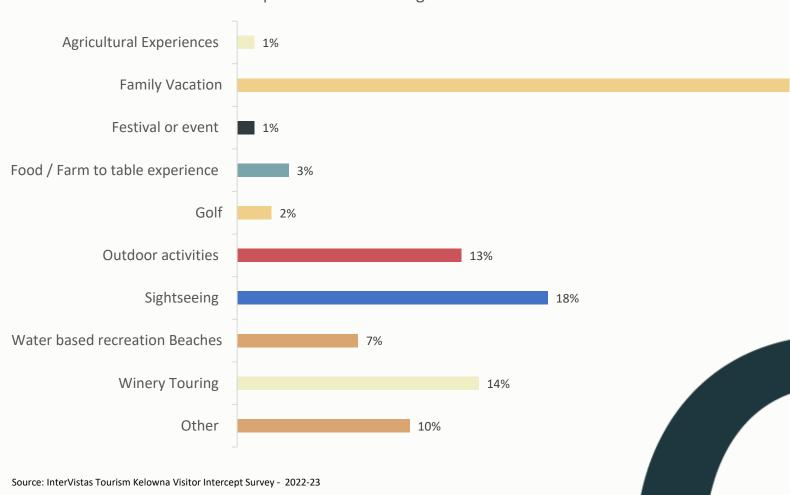
Visitor Profile Information





Visitor Information





32%



Visitor Information

Average Spending by Category per Visitor





Source: InterVistas Tourism Kelowna Visitor Intercept Survey - 2022-2

Economic Impact





2022-23 Economic Impact Summary

Kelowna & Central Okanagan

\$2.4 Billion

Total economic output



\$1.2 Billion

Total GDP











Wine Industry in Kelowna

+40 Wineries

In Kelowna & Area



222 Wineries

In the Okanagan Valley



The Okanagan accounts for **86%** of BC's vineyard acreage



Average growing degree days in the Kelowna area: **1,323**



Acres of planted vines in the Okanagan:





BC Wine Industry: Economic Impact

\$3.75 Billion

Total economic output



\$648 Million

Tax Revenue & Markups











Golf Industry in Kelowna



19 Golf Courses



18-Hole17 Golf Courses



9 Championship Courses



9-Hole
2 Golf Courses



324 Golf Holes



+100,000
Yards of golf courses



Source: Tourism Kelowna

BC Golf Industry: Economic Impact

\$2.3 Billion

In household income

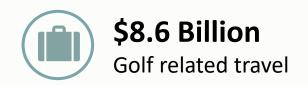


\$3.7 Billion

Towards BC's GDP











Thank you!



