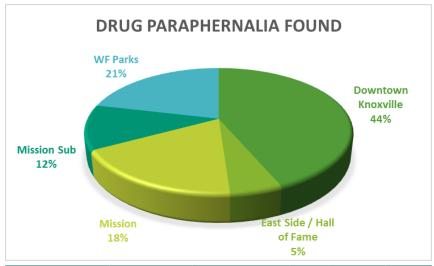


# Q3 FYE24 Website Report January 1, 2024 through March 31, 2024





## Safety Highlights



Safety	Downtown Knoxville	East Side / Hall of Fame	Mission	Mission Sub	WF Parks
Drug Paraphernalia Found	98	12	41	26	48
Ordinance Violation	50	0	0	1	0
Scooter Relocation	534	9	23	71	95



#### Pie Graph

The pie graph to the left illustrates the distribution of drug paraphernalia findings across different zones.

Downtown Knoxville accounted for the highest percentage at 44%, followed by Worlds Fair Park at 21%. Mission and Mission Sub zones had 18% and 12% respectively, while the East Side Hall of Fame zone had the lowest percentage at 5%.

#### **Safety Chart**

The chart offers a detailed insight into the safety landscape, showcasing a snapshot of each safety category including drug paraphernalia found, ordinance violations, and scooter relocations in various zones. It captures the total number of entries recorded for each category, emphasizing the importance of maintaining a safe environment.

#### **Scooter Relocation**

On night shift, Ambassador Kaden safely moves a scooter which blocking the sidewalk out of the pedestrian walk path.



## Hospitality Highlights



Hospitality Task	Downtown Knoxville	East Side / Hall of Fame	Mission	Mission Sub	WF Parks	Totals
Business Contact	524	18	29	69	41	681
Calls For Service	52	0	1	3	3	59
Directions Provided	911	15	23	36	98	1083
Hospitality Assistance	2654	20	127	244	236	3281
Hospitality Escort	50	2	1	5	8	66
Maps/Handouts Provided	29	0	0	0	1	30
Photo Assist	98	0	0	2	9	109
Totals	4318	55	181	359	396	5309



#### **Line Graph**

The line graph to the left depicts the time-of-day Ambassadors performed Hospitality Assistance through out the quarter. The quarter started with a snowstorm and ended with the kickoff of spring events.

#### **Helping Hand**

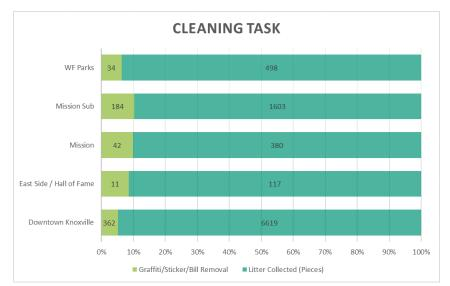
Helping others comes easy to Tasha, one of our best Ambassadors. Here she is helping a local resident with the Women's Suffrage Statue.

#### **Safety Chart**


The chart offers a detailed insight into the safety landscape, showcasing a snapshot of each safety category including drug paraphernalia found, ordinance violations, and scooter relocations in various zones. It captures the total number of entries recorded for each category, emphasizing the importance of maintaining a safe environment.



## Cleaning







### **Accomplishments**

Graffiti and Trash Collection:
Ambassadors have proactively
addressed graffiti, stickers, and bills,
ensuring a clean and presentable
environment for residents and visitors
alike. The stacked bar chart illustrates
the significant progress made in litter
collection compared to graffiti and
sticker removal in each zone of the
district.

Ambassadors' contribution have demonstrated a strong commitment to environmental cleanliness by actively participating in graffiti and trash collection initiatives. They focused efforts on graffiti and litter removal reflect their dedication to help preserve the beauty of the district.

