

Business Plan 2018-19 & 2017-18 Annual Report

MONTEREY Monterey County Convention & Visitors Bureau

SeeMonterey.com

Big Sur | Carmel-by-the-Sea | Carmel Valley | Del Rey Oaks | Marina | Monterey | Moss Landing Pacific Grove | Pebble Beach | Salinas | Salinas Valley | Sand City | Seaside



Contents

2018-19 Business Plan

| | 2018-19 Board of Directors. | | | | | | | | | | | | . 2 |
|----|------------------------------|----|----|--|--|--|--|--|--|--|--|--|-----|
| | Committees | | | | | | | | | | | | . 4 |
| | Strategic Plan | | | | | | | | | | | | . 5 |
| | Budget Snapshot | | | | | | | | | | | | . 6 |
| | Key Areas of Focus | | | | | | | | | | | | . 8 |
| | Group Sales & Services | | | | | | | | | | | | 10 |
| | Tour & Travel | | | | | | | | | | | | .12 |
| | Strategic Client Services | | | | | | | | | | | | .12 |
| | Marketing Communications | | | | | | | | | | | | .13 |
| | Stakeholder Engagement . | | | | | | | | | | | | .17 |
| | Visitor Services | | | | | | | | | | | | .18 |
| | Market Intelligence & Resear | ch | ١. | | | | | | | | | | 19 |
| 20 | 17-18 Annual Report | | | | | | | | | | | | 23 |
| | Executive Summary | | | | | | | | | | | | 25 |
| | 2017-18 Financials | | | | | | | | | | | | 27 |
| | Marketing Communications | | | | | | | | | | | | 28 |
| | Group Sales & Services | | | | | | | | | | | | 29 |
| | Tour & Travel | | | | | | | | | | | | 30 |
| | Visitor Services | | | | | | | | | | | | .31 |
| | 2017-18 Board of Directors | | | | | | | | | | | | 32 |

2

More Online Get updates, learn more and explore at SeeMonterey.com/2018

2018-19 Board of Directors

Board Officers:

John Lloyd, Chair Pine Inn and Tally Ho Inn

Rick Aldinger, Past-Chair Big Sur River Inn

Mimi Hahn, Secretary Monterey Bay Aquarium

John Turner, Chair-Elect InterContinental The Clement Monterey

Jeroen Gerrese, Treasurer The Sanctuary Beach Resort

Board Directors:

Mary Adams County of Monterey

Rene Boskoff Monterey Marriott Hotel

Janine Chicourrat Portola Hotel & Spa

Kimbley Craig City of Salinas

Sean Damery Bernardus Lodge & Spa

Tim Kessler Monterey Plaza Hotel & Spa

Diane Mandeville Cannery Row Company

Teri Owens Embassy Suites Monterey Bay -Seaside

Amrish Patel Centrella Inn and Green Lantern Inn

Bina Patel Peninsula Hospitality Group DBA Comfort Inn Monterey by the Sea

Brad Shupe NCGA / Poppy Hills Golf Course & Poppy Ridge Golf Course

Ed Smith City of Monterey

Tony Tollner Downtown Dining

Julie Weaver The Lodge at Pebble Beach & Casa Palmero

Board Advisors:

Jacquie Atchison Arts Council for Monterey County

Gill Campbell WeatherTech Raceway Laguna Seca

Carol Chorbajian Monterey County Hospitality Association

Jennifer Fahselt Monterey Regional Airport

Norm Groot Monterey County Farm Bureau

Marilyn Lidyoff City of Marina

Paula Joy MacNab Monterey County Film Commission

Doug Phillips Monterey Conference Center

Kim Stemler Monterey County Vintners & Growers Association

Hans Uslar City of Monterey

2018-19 BUSINESS PLAN | VISIT SEEMONTEREY.COM/2018

Strate 2

Committees

The MCCVB operates under the guidance of several committees, each focused on a specific area of strategic importance for the direction of the organization.

Visit **SeeMonterey.com/Members/Board** to learn more about our Board of Directors and Committees, including meeting dates, agendas and minutes. The public is welcome to attend all committee and board meetings.

COMPENSATION COMMITTEE

compensation studies and benefit

programs of the MCCVB.

EXECUTIVE COMMITTEE

The Executive Committee supports and evaluates the President & CEO, vets confidential issues and acts on behalf of the full Board of Directors in case of an emergency.

NOMINATING COMMITTEE

The Nominating Committee solicits and reviews board position applications and makes candidate recommendations to fill vacancies.

BOARD OF DIRECTORS

19 directors and 10 advisors oversee all programs, progress and budget of the organization.

MCTID OVERSIGHT COMMITTEE

The MCTID Oversight Committee is comprised of hotel representatives from within the Monterey County Tourism Improvement District (MCTID) boundaries and has complete oversight of TID budget, program development and monitoring.

FINANCE COMMITTEE

The Finance Committee advises and assists the board in financial matters.

SALES COMMITTEE

The Sales Committee actively participates in the development, planning and evaluation of group sales and services programs.

MARKETING COMMITTEE

The Marketing Committee provides strategic input, advice and collaboration on marketing communications plans and activities.

Strategic Plan

VISION Inspire the world to experience our

MISSION

Drive business growth through compelling marketing and targeted sales initiatives that maximize the benefits of tourism to our guests, members and community.

STRATEGIC OBJECTIVES

- Expand and amplify the consistent and dynamic marketing message.
- Invest in market opportunities.
- Grow consumer and group market share.
- Strengthen relationships with the community through inclusion, open communication, collaboration and accountability.
- Maintain and evolve the high-performance culture that attracts and maintains strong leadership.

Goals

| Group Sales | | | | |
|---|--------|--|--|--|
| Definite Group Booked Room Nights | 70,000 | | | |
| New Business Room Nights Booked | 52,000 | | | |
| Peak Room Nights 300+ Booked | 40,000 | | | |
| Marketing Communications | | | | |
| Intent to Visit | 44% | | | |
| Social Engagements (Owned) | 851K | | | |
| Earned Impressions (Domestic) | 2.966B | | | |
| Unique Web Visits | 1.717M | | | |
| Visitor Services | | | | |
| % of Visitors Influenced to Stay or Extend Stay | 60% | | | |

VALUES

ACCOUNTABILITY

We will be responsible for our results. actions and words.

INTEGRITY

We will at all times be trustworthy and honest and do what we say we're going to do.

LEADERSHIP

We will define our vision and advocate for it, allowing our guests and members to benefit from our destination marketing and sales efforts.

PASSIONATE

We will create success using passion about our profession and achieving results.

STRATEGIC

Our plans will be an efficient and clearly defined road map to achieve the targeted goals of the organization.

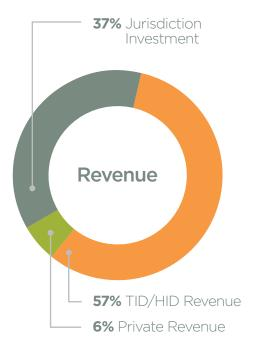
VISIONARY

We will develop, share and inspire others to realize our ideal future

Budget Snapshot

| Revenue | Total |
|----------------------------------|--------------|
| Jurisdiction Investment* | |
| Monterey County | \$ 1,270,612 |
| City of Monterey | \$ 899,667 |
| City of Carmel-by-the-Sea | \$ 182,993 |
| City of Pacific Grove | \$ 113,251 |
| City of Salinas | \$ 86,418 |
| City of Seaside | \$ 80,935 |
| City of Marina | \$ 67,160 |
| Sand City | \$ 2,000 |
| City of Del Rey Oaks | \$ 1,000 |
| Subtotal Jurisdiction Investment | \$ 2,704,036 |

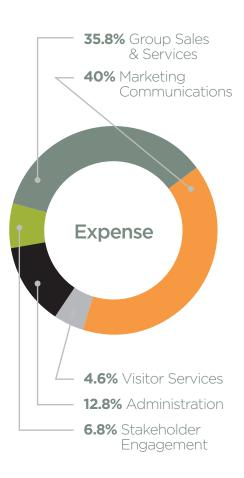
| Tourism / Hospitality Improvement District | |
|---|--------------|
| Monterey County | \$ 850,011 |
| City of Monterey | \$ 2,065,809 |
| City of Carmel-by-the-Sea | \$ 300,696 |
| City of Pacific Grove | \$ 246,764 |
| City of Seaside | \$ 216,263 |
| City of Salinas | \$ 282,065 |
| City of Marina | \$ 182,427 |
| Subtotal TID/HID | \$ 4,144,035 |
| | |
| Private Revenue | \$ 418,008 |
| | |
| Total Revenue | \$ 7,266,079 |



*Jurisdiction investments are based upon a formula of previous years' actual TOT collections.

Net retained earnings from 2017-18 were intentionally carried over. This causes expenditures to exceed revenues but does not cause an operational reserve deficit in 2018-19.

| Expense | Total |
|--|--------------|
| Group Sales & Services | |
| Trade Shows & Sales Missions | \$ 209,000 |
| FAMS, Site Visits & Sponsorships | \$ 259,000 |
| Tour & Travel | \$ 157,650 |
| Client Engagement Events | \$ 77,500 |
| Group Marketing | \$ 605,469 |
| Strategic Client Services & Support | \$ 78,700 |
| Programs & Talent | \$ 1,315,895 |
| Total Group Sales & Services | \$ 2,703,214 |
| | |
| Marketing Communications | |
| Advertising Programs | \$ 1,270,400 |
| Luxury Market | \$ 367,653 |
| Media Relations | \$ 157,000 |
| Research | \$ 89,000 |
| Website | \$ 144,000 |
| Programs & Talent | \$ 1,003,072 |
| Total Marketing Communications | \$ 3,031,125 |
| | |
| Stakeholder Engagement | \$ 515,096 |
| Visitor Services | \$ 345,309 |
| Administration | \$ 967,228 |
| | |
| Total Expense | \$ 7,561,973 |



018-19 BUSINESS PLAN | VISIT SEEMONTEREY.COM/2

line

4000

Key Areas of Focus

The MCCVB drives growth in the tourism economy in Monterey County using a wide range of strategies and tactics. The following three areas of focus are especially critical in 2018-19.

Sustainable Moments

Sustainable Moments is a multifaceted initiative that encourages travelers to **Enjoy Monterey County**, **Responsibly**. The program brings together like-minded Monterey County organizations and residents to consider the impact of tourism openly and execute related initiatives. Sustainable Moments is all about creating balance.



The Sustainable Moments initiative first launched in 2015 with the goal of creating a balance between the **wants** of travelers and the **needs** of residents by educating travelers on ways to respect and care for our destination. Creating balance is one of the most important factors in a long-term successful tourism program. Sustainable Moments addresses the need to respect and preserve the beauty of our destination while balancing resident quality of life for generations to come.

The Sustainable Moments initiative reaches visitors via online resources, hotel room welcome cards, print advertising, table tents in restaurants, vinyl cling stickers at local merchants and at numerous other points.



Monterey Conference Center

The newly renovated Monterey Conference Center (MCC) is a cornerstone for Monterey County's ability to compete for essential business from groups and conferences. The unique meeting space reinforces Monterey County as a premier meetings destination that drives inspiration and innovation, as well as personal and professional development.

The renovation of the Monterey Conference Center is an opportunity that must be capitalized on during this fiscal year to continue to build momentum and create compression. This will ensure that the center's potential as an economic driver is reached.



Recovery of Big Sur

The last couple of years have been difficult for Big Sur. The Soberanes wildfire burned 132,127 acres, and the massive amount of 2016 winter rainfall triggered landslides that took down the Pfeiffer Canyon Bridge and wiped portions of Highway 1 into the ocean. Those incidents resulted in business closures and long-term layoffs affecting the livelihood of hundreds of people in the community and causing major setbacks for the business community of Big Sur.

As of July 2018, Highway 1 is fully restored; yet, business are still reporting revenues well below average. Over the next year, we will focus on a continuation of the **recovery and balance** plan to reset tourism in Big Sur—**recovery**, because there is still a perception that Big Sur is broken, and **balance**, because by working with the County Supervisor's office, California State Parks and other stakeholders there is an opportunity to reset how travelers experience Big Sur.



Group Sales & Services

STRATEGIES

- Drive new compression by bringing larger groups to the area that will then push business throughout the county.
- Target sales efforts in key territories and market segments.
- Provide exemplary client services to drive high client satisfaction and increase the destination's value proposition.

Overview

The objective of Group Sales is to develop new business leads for meetings and events that convert to incremental room nights in need periods. Our primary Group Sales focus is on compression-causing new business and filling gaps in future-year pace. The renovation of the Monterey Conference Center is a unique, destinationleading opportunity that must be capitalized on during this fiscal year to continue to build momentum. This will ensure that the center's potential as an economic driver is reached and that hotel properties see increases in occupancy, rates and revenue per available room (RevPAR).

Key Situational Factors

The opportunity presented by the renovation and reopening of the Monterey Conference Center.

The opportunity presented by renovation of multiple properties and facilities throughout Monterey County.

A need for a personalized approach in sales, facilitated through research, appropriate resource allocation, direct marketing and technology.

Fierce competition for business.

Primary Focus

Business development strategy: engagement, action, transaction, participation.

Compression-causing business from further out markets.

- Higher-rated corporate and association targets that will lift group occupancy for the destination.
- Non-peak time groups: September-March, Sunday-Wednesday and Monday-Thursday patterns.



Target Client Profiles

| Territory | Northern Cal Northwest | Northeast | Central | Southern Cal Southwest | Southeast |
|-------------|--|---|--|--|--|
| Geo Targets | Sacramento SF-Bay Area Seattle Portland Boise | Wash. DC Maryland Virginia Philadelphia Boston New York New Jersey Connecticut | Chicago Minneapolis Milwaukee Ohio Missouri Indiana | Los Angeles Orange County Phoenix Denver Nevada | Dallas Houston San Antonio Austin Atlanta Charlotte Raleigh/ Research Triangle |
| Segments | State Associations Corporate National Associations | National Associations Corporate | National Associations Corporate SMERF | Corporate State Associations Regional Associations National Associations | Corporate SMERF |
| Market | Tech Ag Lifestyle Retail Trade Associations | Financial Tech Pharma Ag Association Management Companies Lifestyle | Medical Association Management Companies Retail Trade Associations Automotive | Tech Ag Lifestyle Automotive 3rd Party | 3rd Party Tech Oil/Gas Financial Pharma Research |

Tour & Travel

The MCCVB's Tour & Travel team works closely with wholesalers, domestic receptive operators and international outbound tour operators to fill shoulder seasons and need periods for the destination. Primary activities include participating in B2B travel tradeshows, conducting international sales missions and hosting FAMs (familiarization trips) for agents and tour operators to experience Monterey County firsthand, prioritizing the North American markets of USA, Mexico and Canada and long-haul markets of China, UK, Germany and Australia.

The international group plan revolves around China's MICE (Meetings, Incentive, Corporate and Exhibition) opportunities as well as both incentive and corporate group business from Mexico and Canada. Tour & Travel market development concentrates on building product in these target markets while supporting Visit California's 18 offices in 14 global markets, as they will bring important FAMs for tour operators and airlines around the globe.



Strategic Client Services



Strategic Client Services works with our community to create the magic for Monterey County meeting professionals and attendees. Focused on enhancing the destination's value proposition, we offer several services to meeting planners. These services are designed to make our customers' jobs planning memorable and profitable meetings—and, therefore, their destination choice—easier. These services include:

- Site Visit Microsites
- Event Microsites
- Online Mapping Tools
- Corporate Social Responsibility (CSR) Programs
- Flash Your Badge Program
- Pre- and Post-Conference Activities
- Client Event Planning
- Client Site Inspections

Marketing Communications

Overview

The ultimate objective of Marketing Communications is to generate overnight room stays in Monterey County by driving intent to visit. We achieve this task by implementing a wide variety of engaging activities that generally fall into three content areas:

- Paid Media (advertising)
- Owned (social & digital)
- Earned Media (public relations)

POE is how MCCVB implements content marketing. It is essentially the art of packaging every incredible activity and inspirational experience found throughout Monterey County into an appropriate channel to touch and engage consumers around the world.

The 2018-19 Marketing Communications plan includes an increased focus on creating incremental travel from farther out markets. While the MCCVB will always maintain a marketing presence in drive markets, reaching into new markets across the country and in international regions is critical to generating new visitors and increasing economic impact.

Target Markets

- Drive Markets: Northern CA, Central Valley, Central Coast and Northern LA region.
- Short-Haul: Southern CA, WA, AZ, CO, NV and OR.
- Establish Long-Haul Presence: Focus on Northeast US coast (NY, MA, PA and MD).

Content Marketing Strategy

- Maintain awareness levels in drive markets.
- Focus on short- & long-haul markets.
- Build on short-haul initiatives.
- Establish long-haul presence.
- Build upon the content-first approach & personalization.

STRATEGIES

- Optimize content marketing targeting three key market segments: leisure, group/meetings and international.
- Focus on incremental, high-value travelers from short- and longhaul markets, especially in the fall/winter shoulder season.
- Maintain focus on key feeder markets in the Bay Area and Central Valley.

Customer Segmentation

Our research tells us what the largest and highest-value visitor segments are for Monterey County. Using this information, the MCCVB is able to identify top markets aligned to our destination and derive insights to facilitate key customer marketing strategies. The following are the top five customer segments for Monterey County.



Silver Sophisticates

Mature, upscale couples and singles in suburban homes.

- Retiring in comfort
- Experienced travelers
- Art connoisseurs
- Philanthropic
- Have grown children
- Ecological lifestyles



Aging of Aquarius

With their parenting years behind them, these couples relish the opportunity to take cruises and frequent gourmet restaurants.

- Affluent
- Highly educated
- Upscale housing
- Philanthropic
- Savvy investors



Progressive Potpourri

Middle-aged, ethnically mixed suburban families and couples earning upscale incomes.

- Comfortable lifestyles
- Ethnically diverse
- Politically diverse
- Family-centric activities
- Financial investors



Rooted Flower Power

They spend their free time around the house reading and pursuing traditional hobbies like bird-watching and shopping antique stores.

- Deeply rooted
- Single adults
- Liberal
- Bargain huntersEnjoy clubs and
- volunteering



Cosmopolitan Achievers

Affluent, middle-aged, established couples and families enjoying dynamic lifestyles in metro areas.

- Bilingual
- Luxury living
- Family abroad
- Status spenders
- Economically literate
- Progressive liberals



Get updates, learn more and explore at SeeMonterey.com/CustomerSegmentation

We Match the Right Experience with the Right Traveler

Travelers to Monterey County are as varied and diverse as the types of experiences found within the destination. The basis of the Marketing Communications Plan is to connect the right experiences to the right travelers through paid, owned and earned content marketing. Marketing Communications uses third-party data to regularly update our customer segments and target top travelers with content linking their interests and desires to our content pillars.



| Epic | Active | Escape | Cultural/Personal |
|--|--|---|---|
| Scenery | Getaway | Factor | Enrichment |
| National Parks & Monuments Highway 1 17-Mile Drive Beaches Salinas Valley Vineyards | Biking Hiking Paragliding Kayaking Boating & Sailing Racing | Golf Spa Hiking & Camping Offline Relaxation Food & Wine Wellness Retreats | Music History Aquarium Museums Art Galleries Festivals |

2018-19 BUSINESS PLAN VISIT SEEMONTEREY.COM/2018

| Market | Key Initiatives and Areas of Focus |
|---------------------------------------|--|
| Leisure | Fall Campaign Winter/Shoulder season promotions Spring content programs Sustainable Moments in-destination and drive-market messaging Always-on content marketing Luxury traveler program Amplify signature events (e.g., Hwy 1 reopening, Big Little Lies Season 2, US Open, etc.) |
| Meetings & Events/ Group Marketing | In the Moment campaign Monterey Conference Center Business development outreach Always-on destination familiarity brand promotions Sustainable Meetings messaging |
| International | Primary markets China, Canada, Mexico and opportunistic markets UK, Germany and Australia Co-op marketing and earned coverage/media FAMs with Visit California, Brand USA and Central Coast Tourism Council (CCTC) Channel marketing with high-performing receptive tour operators (RTOs) Sustainable Moments training for travel agents and tour operators |



Visit **SeeMonterey.com/Calendar** to view our full content calendar and take a look at the engaging topics we're amplifying in 2018-19.

| | ey.com | | | | IN | TEGRATED C | ONTENT CALE | NDAR FY 201 | 8-2019 | | | |
|-------------------------------|--------------------------|---------------------|----------------------------|---------------------------|-----------------------------|----------------------|----------------------|-----------------------|--------------------------|------------------------|-------------------------|-----------------------------|
| CONTENT FLIGHTING | 1014 | AUGUST | SEPTEMBER | OCTOBER | NOVEMBER | DECEMBER | LANUARY | FEBRUARY | MARCH | APRIL | MAY | JUNE |
| THEMES | | | | | | | | | | | | |
| Attractions | Highway 1 Opening | | Locals Secrets | | Only in Monterey | | Golf | Romantic Restaurants | Scenic Drives | Free Things | Secret Spots | National Marine Sanctuary |
| tivities | 101 Road Trip | Oog Friendly | | Exhilarating Activities | Sunsets | Rainy Day Activities | Mindfulness | Movie Buffs | Fitness | Picnics | Bucket List Activities | Affordable Golf |
| rts, Culture & History | Carmel Courtyards | | | Art/Artists | | | | Steinbeck | | Best Backdrops | Adobes | |
| vents & Holidays | selective 20 Section and | Car Week | Jazz Fest/Fall Events | | Unique Holidays | NY Resolutions | Whalefest | AT&T/ Spring Events | GourmetFest | PBFW | Artichoke Fest | US Open 2019 |
| amily | Family Adventure | | | | | Holidays | | | Spring Break | | | Family Itinerary |
| ood & Wine | Happy Hours | | Farmers Markets | | Thanksgiving & Wine | | | Breweries | | Wine Tasting | | Taste Monterey County |
| utdoors & Wildlife | Linkle | Indian Summer | Sea Otters | Monarchs | Winter Wildlife | Tidepooling | Whale Watching | Pinnacles | Wildflowers/ Purple Carp | Top Hikes | Ocean Activities | |
| ustainable Moments | Sustainable Road Trip | | Sustainable Big Sur | | Travel Fail 2.0 | | Sustainable Showcase | | | Earth Day | | World Oceans Day |
| ampaigns/Sweeps | | | Fall Campaign/Sw | | | Winter Campaign/Swee | epstakes | | | | | |
| opical | Highway 1 Opening | | | Ghost Stories/ Harvest/ | Denver Flight | | Proposals | Romance | | Big Little Lies | | Pebble Beach Centennial/ Ut |
| ontent Activation | Hwy 1 Roadtrip | Hiking/Outdoors | | Harvest/ Wine Crush | | | | | Luxury Travel | | | |
| roup/Meetings roup Content | Happy Hours | New Venues & Renova | tio Unique Activities & Te | an Getting to Monterey: A | irli Business Dinners/ Clie | ent Unique Venues | Workcation | MCC Walkable Restaurs | in Green Meetings | New Venues & Renovatio | Inspirational Itinerary | Ease of Access |
| Activiations | | In the Moment | | | | | | | | Big Little Meetings | | |
| Corporate | Highway 1 Opening | Annual Luncheon | | | | | | | | | Dean Runvan | |

Stakeholder Engagement

Overview

The collaboration between our team, the Board of Directors, industry partners, local government leaders, businesses and residents is imperative to achieving a healthy balance for our community while growing the tourism economy. We seek to foster the responsible growth of Monterey County's tourism industry, thereby benefiting the residents of our community.

Stakeholder Engagement will effectively foster information exchange and enhance our ability to provide more involvement and opportunities for our stakeholders to benefit from MCCVB initiatives.

Primary Focus

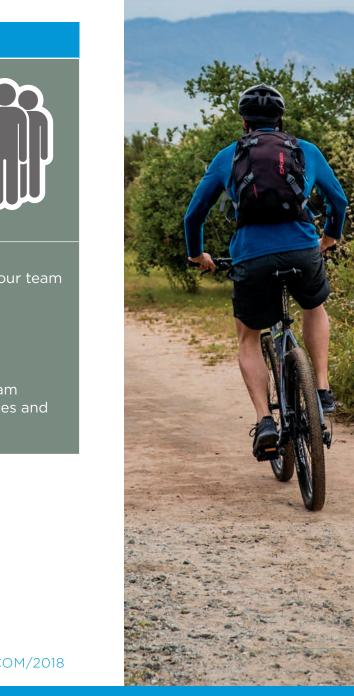
Development and enhancements of Sustainable Moments initiatives.



Collaboration with economic development groups and stakeholders on the development of tourism-planning initiatives.

Cultivating opportunities for members and community representatives to engage with our team on a regular basis, including:

- Annual luncheon
- Quarterly forums
- Quarterly member orientations
- Biweekly Meet-a-Member events
- Familiarization activities that give our team firsthand knowledge of the places, services and experiences that our destination offers



Visitor Services

Overview

The Visitor Services Team is excited to assist visitors in creating amazing memories from the Moments they grab in Monterey County. We generate overnight business for Monterey County accommodations by engaging visitors with inspirational information that increases their propensity to stay overnight or extend their stay. We offer free Wi-Fi, direct dial phone service to accommodations and restaurants, and local experts who provide professional and friendly customer service.



Key Situational Factors

More than 50% of walk-in visitors have a high propensity for incremental overnight influence.

Satellite Visitor Services engagements (i.e., events) do not have as great of an overnight influence opportunity.

Walk-in traffic to the Visitor Center continues to decline; FY17-18 saw a 28% decrease from the previous year. This is consistent with national visitor center trends.

Primary Focus

Create and maintain a dynamic and relational visitor information center environment.

Utilize available technology including Live Chat to promote the destination's accommodations and activities.

Create and update destination information in multiple languages in service of our international visitors.

"Please stop here when you get to Monterey, the people who staff this place are very personable and helpful, and I can tell you they will only enhance your trip..."

- fyremaven

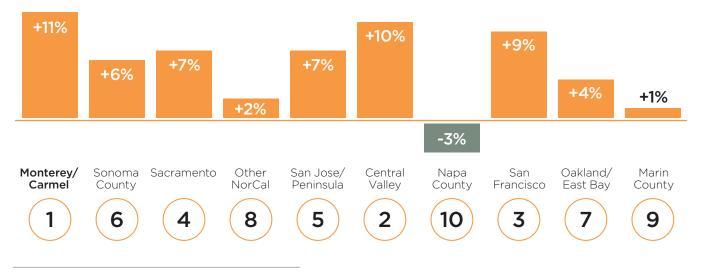
Robust Growth In the Tourism Economy

The United States Travel Association estimates that international and domestic traveler spending increased 4.5% to \$1,034.7 billion in 2017. This supports 8.8 million direct jobs in the travel industry and 6.8 million indirect jobs that extend from travel. Together, these comprise one of the largest sectors in the economy.

In 2017, California tourism outperformed the nation. Travel expenditures increased 4.8% to \$132 billion, directly supporting over 1.1 million jobs. Monterey County experienced a particularly successful year in 2017, outpacing the regional competition with growth in visitor spending. Tourism is Monterey County's second largest industry and it is the largest industry for most of our jurisdictions. Visitor spending experienced strong growth of 3.5% to \$2.85 billion. This \$2.85 billion in visitor spending supported 24,990 jobs, contributed \$255 million in total taxes and generated \$127 million local tax dollars that directly benefited the community.

Competition: By the Numbers

Monterey County is kicking off 2018-19 in a competitive position. According to Smith Travel Research, a hotel benchmarking company, Monterey County ranks in the top three positions in this competitive set for occupancy growth, average daily rate (ADR) growth and revenue per available room (RevPAR) growth year-over-year for both leisure and group travel. Coldwell Banker Richard Ellis (CBRE), a commercial real estate services and investment firm, published a report titled *Trends in the Hotel Industry Northern California* that confirms Smith Travel Research by ranking Monterey in the top three positions for occupancy and ADR growth and in the number one position for RevPAR growth year over year.



May 2018 Year-Over-Year Competitive Set RevPAR Growth Rates & Rankings

Source: Trends, Northern California by CBRE, June 2018



Optimistic Outlook

| Metric | Comment | According to |
|--------------------------------|--|-------------------------------------|
| GDP | Increased nearly 4% in 2017 and is projected to increase over the next two years. | Bureau of Labor Statistics |
| Unemployment | Decreased to nearly 4%, signaling a performant and healthy economy. | Bureau of Labor Statistics |
| Real Tourism Spending | Decelerated from 3.2% growth in 2016 to 1.7% in 2017, indicating growth in tourism spending. | Bureau of Economic Analysis |
| Consumer Confidence | 2018 has been performant and up year over year even with a brief slowdown in the summer. | Nielsen |
| Travel Price Index | Increased 2.3% and expected to increase at the same rate into 2019. | United States Travel Association |
| Total Domestic Person-Trips | Expected to increase by 2% into 2019. | United States Travel Association |



Visit **SeeMonterey.com/Members/Tools/Reports** to view and download our library of research and reports.

Competition: By the Dollars

Monterey County is performing competitively and gaining market share with faster growth than our competitors, however, most of our competition has the advantage of greater funding. Among our competitive set, Monterey County ranks 6th for total funding, and in California we are outspent by 12 competing destinations. This represents a challenge and opportunity for the MCCVB to continue to find ways to use our marketing dollars to compete more effectively.

Competitor Funding



Things to Keep An Eye On

Reputation: The United States reputation has suffered in the past two years with protectionist and nationalist rhetoric.

Wage Stagnation: Wage stagnation for the majority of travelers is a threat that directly impacts disposable income and propensity to travel.

Gas/Fuel Prices: Increasing the cost of domestic travel will impact disposable income and decrease travel demand.

Business Cycles: It has been ten years since the 2008 recession and business cycles are a natural part of the economy's ebb and flow.

Currency Exchange: Trade disputes and other factors can affect currency values, impacting our target markets' ability to travel.

Natural Disasters: Hurricanes, fires, and other acts of God are a present and constant threat.

Digital Privacy: The ability to continue effective operations as a content marketing organization will be impacted by laws on digital privacy.

Weaponization of Travel: Using travel to specific areas as a weapon to demand change.

Research Programs

The MCCVB is a data-driven marketing organization that uses research to inform strategic direction, decision-making and tactical implementation.

Advertising & Communication Effectiveness Research

Tests advertising content, channels and topics to understand perception and effectiveness. Informs the upcoming marketing strategy for creatives, channels and the overall direction and focus of Public Relations.

Visitor Profile Survey

An intercept survey conducted quarterly, every other year. The intercepts are across Monterey County and guest surveys are present at 27 participating hotels. This study seeks to quantify and qualify the Monterey County traveler's behavior, characteristics, origins and motivations.

Monterey County Travel Impacts

An economic impact report generated annually by Dean Runyan Associates. This report quantifies visitor spending, earnings, employment and taxes of the Monterey County tourism industry by jurisdiction.

Smith Travel Research

A monthly report describing hotelier demand, supply, trends and metrics for Monterey County, the Monterey Peninsula and the City of Monterey.

VisaVue Travel

A quarterly report aggregating visitor spending by origin location for domestic and international visitors using Visa for payments.

2018-19 MCCVB Marketing Co-Op Programs



Space is limited. Reserve your spot today! SeeMonterey.com/MemberAds

Big Sur | Carmel-by-the-Sea | Carmel Valley | Del Rey Oaks Marina | Monterey | Moss Landing | Pacific Grove | Pebble Beac Salinas | Salinas Valley | Sand City | Seaside MONTEREY Inspired moments in meetings:

MONTEREY Grab life by the moments.



Monterey County Visitor Profile Study 2017



Domestic vs. International Visitors

86.2% Domestic



Executive Summary

The economic engine of tourism continued to make great strides in fiscal year 2017-18, reaching a record high of \$2.85 billion in visitor spending and more than 25,000 jobs in the hospitality sector. The \$127 million generated in local taxes went directly into jurisdiction general funds, supporting the employment of teachers, police officers and firefighters. This income generated by tourism for the community provided for many of the vital needs and services of our residents.

Monterey Conference Center

The MCCVB collaborated with the Monterey Conference Center (MCC) in developing shared sales goals with a focus on larger compression-causing groups. 42 groups using 30,134 room nights with a projected economic impact of \$33.3 million were booked for the MCC in fiscal year 2017-18, representing 60% of total MCC room nights booked.

Recovery of Big Sur

Focus on the recovery of Big Sur remained a top priority for the MCCVB. During the closure of the Pfeiffer Canyon Bridge, MCCVB collaborated on the Pfeiffer Canyon Trail and Shuttle and worked with media and social influencers to ensure timely and accurate messaging was amplified to important audiences. The recovery effort resulted in \$3.4 million in earned media, over 70 million impressions and features in publications including *Forbes, New York Times, Conde Nast Traveler* and *National Geographic Traveler.*



680,000+ Impressions

Sustainable Moments

The Sustainable Moments initiative's mission is to establish balance between growing the regional tourism economy and preserving resident quality of life. This program was expanded in 2017-18 through the establishment of the Sustainable Moments Collective and by integrating training content into Visit California's California Star global travel trade training program. The training program is being utilized in 14 countries, and 240 agents have been trained on Monterey County's features, assets and offerings.

See page 8 for examples of our Sustainable Moments initiative.

International

The tour and travel component of the MCCVB's sales and marketing strategies allowed us to strengthen Monterey County's foothold in the key international markets of China, Mexico, Canada and Europe. Our partnership with China-based marketing agency East-West resulted in being the only US destination awarded "**Luxury Travel Destination of the Year.**"



Increase in Growth for Wholesale Business



Increase in Travel Buyer and Media Contact Engagement



New Hotel Contracts



Total Hotel Room Nights Booked



Marketing Communications

Managing and promoting the brand and creating awareness and excitement for our region are core components in growing the region's tourism economy. The primary strategy used to support this mission was content marketing, the integrated amplification of engaging and inspiring content across paid, owned and earned channels, driven by research and market intelligence.



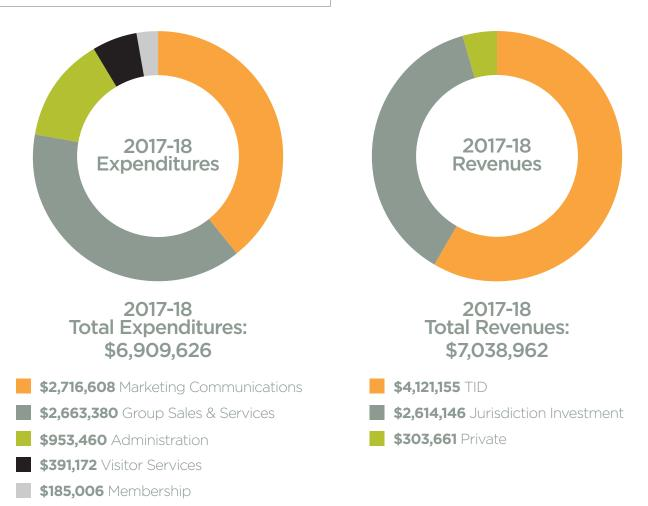
Visitor Services

The rate of Visitor Center influence remained steady; however, walk-in traffic declined significantly in 2017-18, causing a re-examination of the operation's business model. New services were introduced including online live chat and experiential displays in the center.



Visitor Engagements: **69,557**(-30%) Economic Impact of Influenced Room Nights: \$20,195,363 (-35%)

2017-18 Financials (unaudited)



MONTEREY COUNTY TOURISM BY THE NUMBERS





In Tourism







Marketing Communications

As the destination marketing organization for Monterey County, managing and promoting the brand as well as creating awareness and excitement for our region are core components in MCCVB's mission to grow the tourism economy. The primary strategy used to support this mission was content marketing—the integrated amplification of engaging and inspiring content across paid, owned and earned channels. The MCCVB leveraged its social channels and website content with support from paid advertising and earned media to maximize coverage, inspire visitation and position our region as the premier meetings and leisure region on the West Coast.

2017-18 Content Marketing Highlights

- A new brand anthem video launched in April 2018 resulted in over **281,000** Facebook and YouTube views and over **7,500** Facebook engagements.
- The SeeMonterey.com member listing redesign resulted in **420,000+ offsite referrals, a 20% increase year over year**.
- In June, a drive-market summer awareness campaign reminding visitors to visit responsibly received
 480,000+ impressions and
 48% overall engagement rate.

\$81M+ In Earned Media Exposure:

The MCCVB secured Monterey County placement in **1,995 articles in targeted publication categories**, including:

- 755 Top States Driving Domestic Visitation
- 700 National Lifestyle
- 296 California
- 111 International
- 68 Group/Industry
- 65 Monterey County



Brand Campaign: Grab Life By The Moments



Intend to Visit



25,145 Followers



\$211,125,460 Economic Impact

SeeMonterey.com performance

1,816,910

Unique Visits YTD **56,973** Contacts in Database **420,202** Referrals to Members **4,516,804** Page Views **1,582** Room Nights Booked on Web

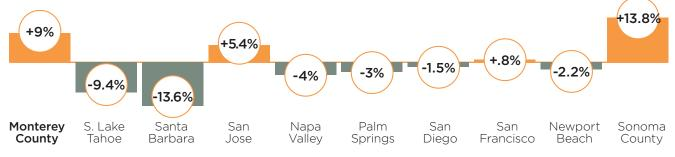
Group Sales & Services

The greatest opportunity to grow overall market share and balance year-round business lies within group sales. Meetings and conferences provide healthy hotel room rates and revenues, and they fill need or slow periods when leisure customers occupy weekend and high-season rooms. The nature of this business combined with the extraordinary opportunity that arises with the Monterey Conference Center (MCC) renovation supports the MCCVB's focus on this important market segment.

| Group Sales & Se | rvices | | | | |
|-------------------------------------|-----------------|----------------|---------------------------|--------------------------|---------------------------------|
| Room Nights Booked | New Business | | | Peak 300+ Room Nights | 74% |
| 71,338 | 49,052 3 | | 36,477 | 29,052 | |
| 110% of Goal | 101% of Goa | 101% of Goal 7 | | 79% of Goal | YTD Hotel Lead Response Rate |
| Region | Bookings | % | of Total | | , |
| Northern California | 130 | 5 | 5.56 | 122 | |
| Southern California | 24 | 10 |).26 | | Groups |
| Midwest | 22 | 22 9.40 | | | Booked |
| Central California | 14 5.98 | | .98 | | |
| Northeast | 13 5.56 | | .56 | 40 | |
| Mid-Atlantic | 9 | 3.85 | | 20 | |
| Southeast | 8 | 3 3.42 | | Peak Room Night | ts |
| Southwest | 7 | 2. | .99 | Ū. | 101-150 201-300 |
| Northwest | 4 | 1. | 71 | | 151-200 300+ |
| Mountain | 3 | 1.2 | 28 | | |
| Pace Report | | | | New Bookings | Pace |
| June 2017 Pace: 58,912 room nights | | | | 2017 - 3,828 | 2018 - 27,294 |
| June 2018 Pace: 127,489 room nights | | | | 2019 - 29,173 | 2020 - 5,953 |
| Growth of 68,577 room | nights | | 2021 - 2,320 2022 - 1,348 | | |
| | | 2023 - 1,348 | | | |

Group RevPAR

Revenue Per Available Room Night, June 2017-July 2018



Source: Smith Travel Research, June 2018

Tour & Travel

The economic engine of tourism continued to make great strides in fiscal year 2017-18, reaching a record high of \$2.85 billion in visitor spending and more than 25,000 jobs in the hospitality sector. The \$127 million generated in local taxes went directly into jurisdiction general funds, supporting the employment of teachers, police officers and firefighters. This income generated by tourism for the community provided for many of the vital needs and services of our residents.

The MCCVB hosted 21 FAMs in Monterey County with 85 tour operators, agents and product managers. MCCVB also participated in nine sales missions in the UK, Mexico and Canada and eight tradeshows where 296 travel buyers and the media were consulted through prescheduled appointments. A total of 1,638 engagements were made with the following results: **5% increase in growth for wholesale business, 15 new hotel contracts and 27,100 total room nights booked.**

Strategic Client Services

| | Elevating and personalizing site inspections and familiarization trips to destination experiences. |
|-------------------------|---|
| | Creating event microsites. |
| | Coordinating offsite dining, team-building experiences and corporate social responsibility (CSR) programs. |
| SALE | Developing and promoting discount programs with our members for planners and attendees such as Be Our Guest and Flash Your Badge. |
| | Assisting with housing for attendees and staffing for conferences. |
| $ \longleftrightarrow $ | Executing service requests from planners to our members. |

Visitor Services

The mission of Visitor Services is to lengthen stays, expand visitor distribution throughout the region and increase visitor spending. The authentic experiences that destination specialists provide through face-to-face interactions and unparalleled customer service directly result in positive economic impact.

This year, 69,557 visitors were assisted by our specialists. Our destination specialist influenced 60% of visitors to extend their stay as a result of their encounters. That equates to 59,387 room nights influenced with an economic impact of \$20,195,363. Visitors share their gratitude and feedback on a regular basis.

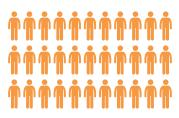




\$20.2M Economic Impact "Good place to get your bearings on all there is to do in the area... you can find info for just about any interest for adults, children and teens. Very nice helpful staff."

- Rosemary C.

Membership



33 New Members Joined the MCCVB



Retention



- Meet a Member
- Member Orientation
- Member FAMs

2017-18 Board of Directors

Officers:

John Lloyd, Chair and Treasurer Pine Inn and Tally Ho Inn

Rick Aldinger, Past-Chair Big Sur River Inn

Mimi Hahn, Secretary Monterey Bay Aquarium

Board Members:

Mary Adams County of Monterey

Janine Chicourrat Portola Hotel & Spa

Steve Dallas Monterey County Mayor's Association

Tim Kessler Monterey Plaza Hotel

Diane Mandeville Cannery Row Company

Amrish Patel Centrella Inn and Green Lantern Inn

Brad Shupe NCGA Poppy Hills Golf Course & Poppy Ridge Golf Course

Ed Smith City of Monterey

Tony Tollner Downtown Dining

John Turner Intercontinental The Clement

Julie Weaver The Lodge at Pebble Beach & Casa Palmero

Advisors:

Jacquie Atchison Arts Council for Monterey

Gill Campbell WeatherTech Raceway Laguna Seca

Carol Chorbajian Monterey County Hospitality Association

Kimbley Craig City of Salinas

Jennifer Fahselt Monterey Regional Airport

Norm Groot Monterey County Farm Bureau

Troy Kingshaven Monterey County Film Commission

Marilyn Lidyoff City of Marina

Sean Panchal Presidents Inn Hotels

Doug Phillips Monterey Conference Center

Ralph Rubio City of Seaside

David Spaur County of Monterey

Kim Stemler Monterey County Vintners and Growers Association

Hans Uslar City of Monterey





787 Munras Avenue, Suite 110 Monterey, CA 93940



Big Sur | Carmel-by-the-Sea | Carmel Valley | Del Rey Oaks | Marina | Monterey | Moss Landing Pacific Grove | Pebble Beach | Salinas | Salinas Valley | Sand City | Seaside

