## **Appendix A: New Mexico Regions**



Northwest Counties McKinley, San Juan, Valencia

Northcentral Counties Los Alamos, Rio Arriba, Santa Fe, Taos

Northeast Counties\* Colfax, Guadalupe, Harding, Mora, Quay, San Miguel, Union

**Central Counties** Bernalillo, Cibola, Sandoval, Torrance

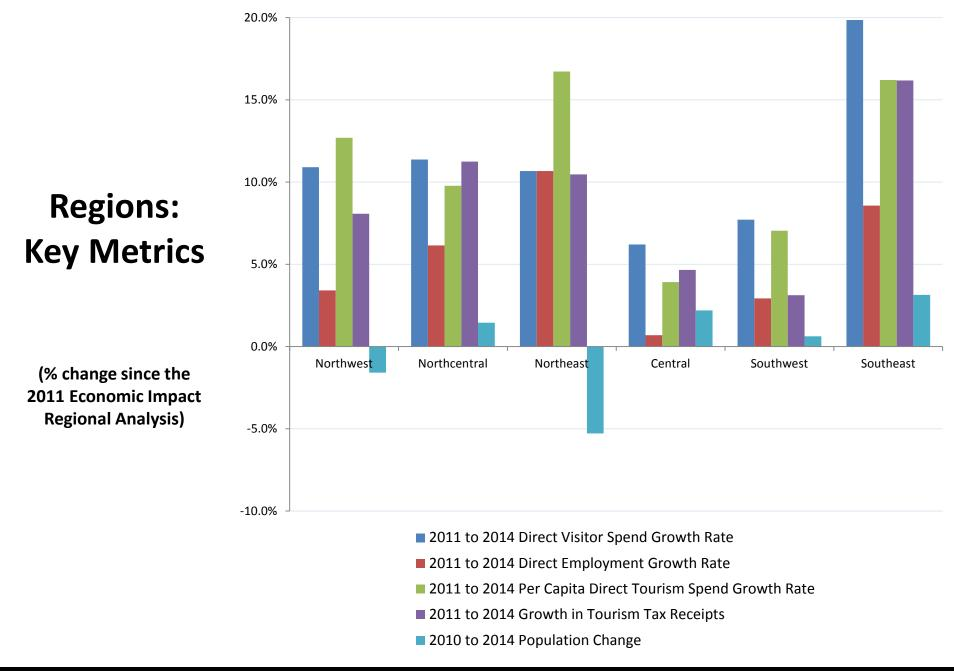
Southwest Counties Catron, Dona Ana, Grant, Hidalgo, Luna, Sierra, Socorro

Southeast Counties Chaves, Curry, DeBaca, Eddy, Lea, Lincoln, Otero, Roosevelt

\*This analysis utilizes county level data, so Angel Fire is included in the Northeast region

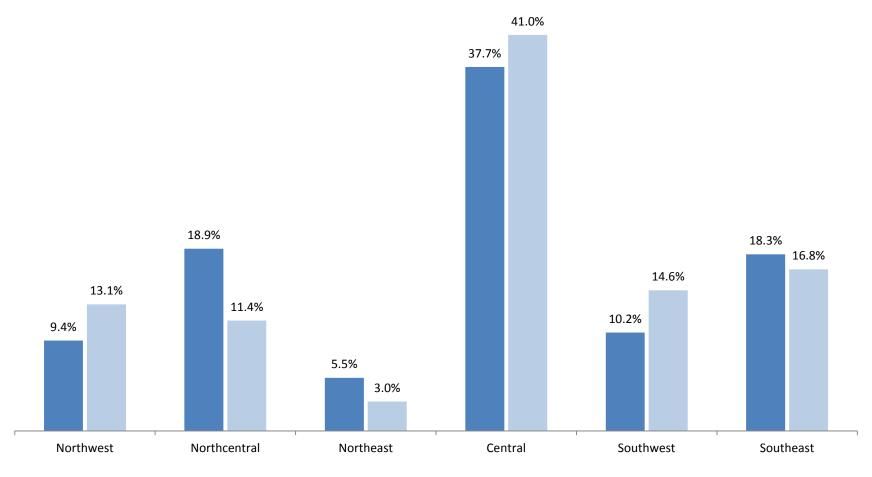
Note: The charts and tables in Appendix A were compiled by the New Mexico Tourism Department from two sources: 2011 & 2014 Tourism Economics county level data and county population estimates from the U.S. Census Bureau







## 2014 Share of Tourism Direct Spend and % of New Mexico's Population by Region

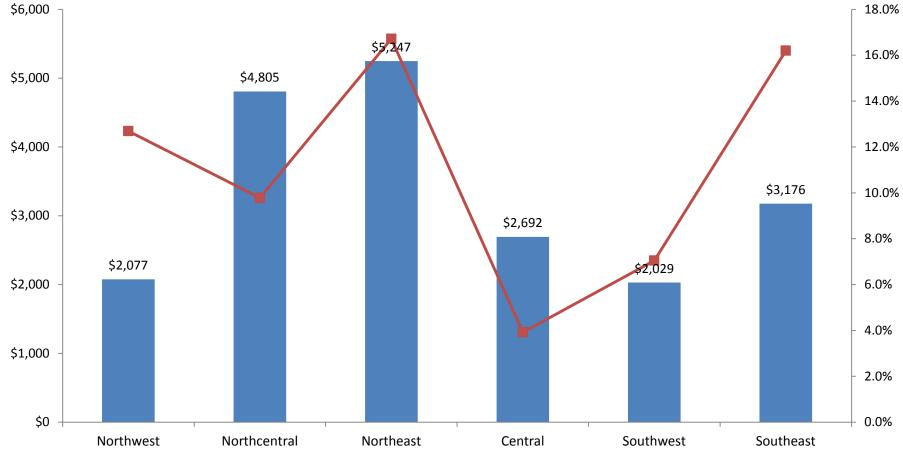


2014 Share of Direct Visitor Spend

2014 % of State Population



## 2014 Per Capita Direct Tourism Spend by Region & Percent Growth 2011-14



2014 Per Capita Direct Tourism Spend

------ 2011 to 2014 Per Capita Direct Tourism Spend Growth Rate

State Average = \$2,915 Up 8.9% from 2011

NEW MEXICOTrae