

MAR-A-LAGO TFR PROCEDURES

Presented to: Stakeholders

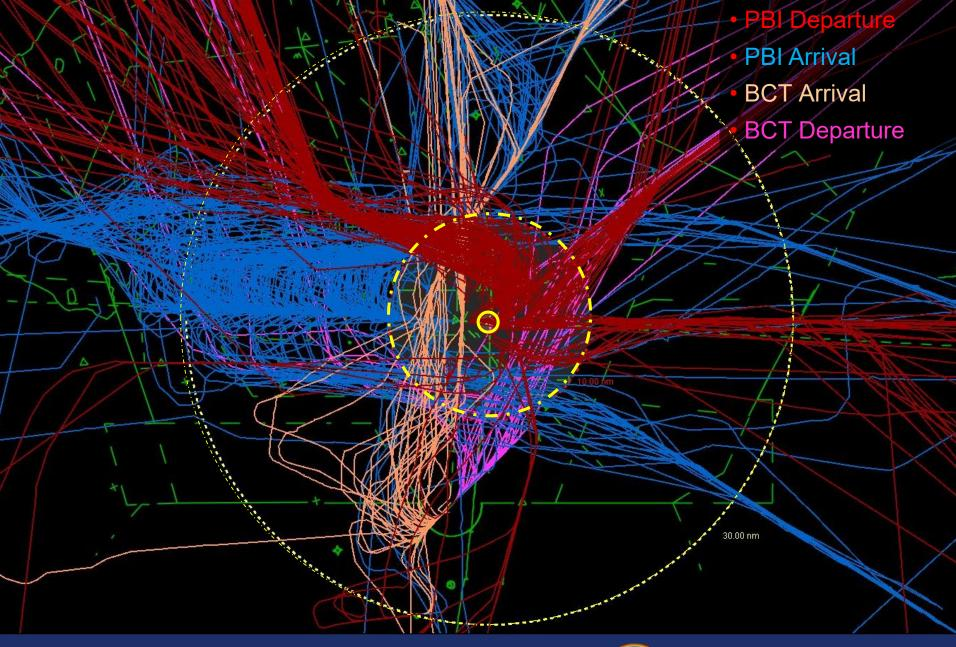
By: PBI ATC

Date: January 2025



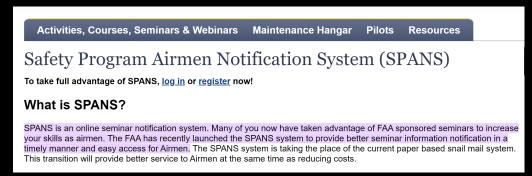






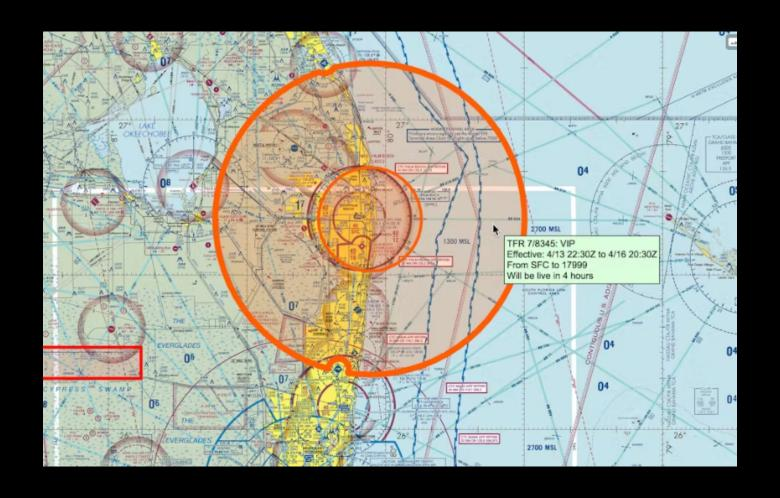
POTUS VISIT TFR NOTIFICATION

- ➤ Notification FAA Security or USSS
 - Unofficial preliminary work behind scenes
 - ❖ Official Start contacts/coordination (3-5 days)
 - ❖ PBI ATC Network Email blast
 - SPANS
 - ❖ PBI Outreach Phone call to airports inside or near TFR
 - ❖ FAA Safety Team FAST email Blast
 - NOTAM no Sooner than 72 Hours (Official Notification)

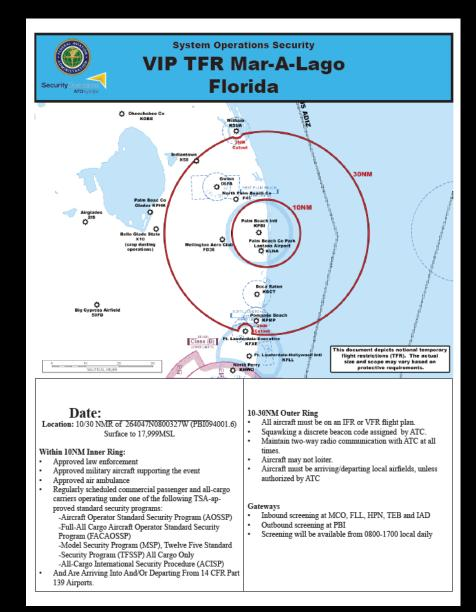




Example Graphic of TFR centered over Mar-A-Lago



PBI TFR Email Blast

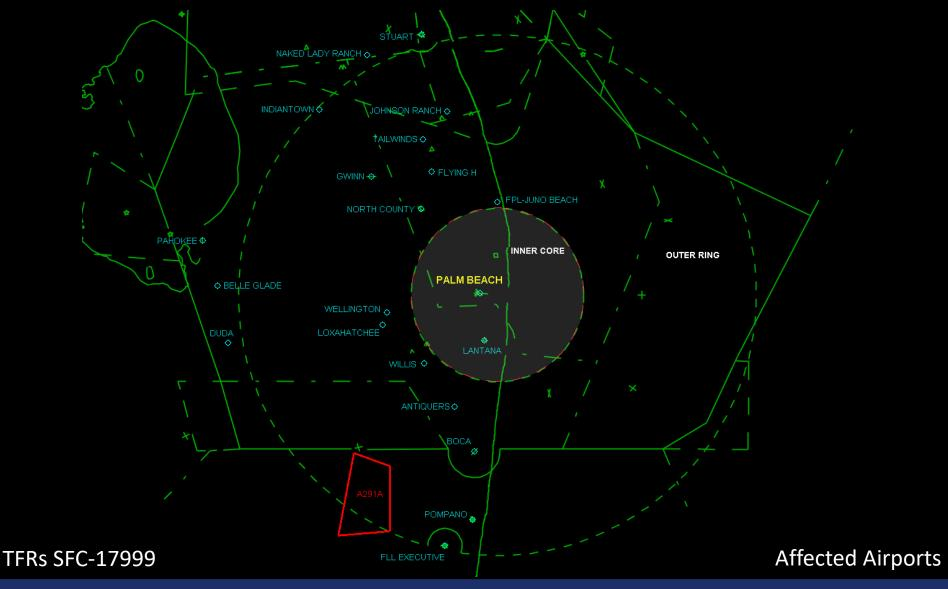


TFR KNOWNS

- > TFR only in effect when President is in town.
- Known TFR Center Point (repeatable)
- Defined TFR
 - 10 NM Inner Core
 - 10 30 NM Outer Core
 - SFC -17,999 MSL
- Primary TFR is consistent



MAR-A-LAGO TFR



TFR Inner Core

10 NM Radius SFC to 17,999

ALL AIRCRAFT OPERATIONS ARE **PROHIBITED** EXCEPT FOR:

- ❖ MILITARY AIRCRAFT DIRECTLY SUPPORTING USSS AND THE OFFICE OF THE PRESIDENT OF THE UNITED STATES.
- ❖ COORDINATED and APPROVED LAW ENFORCEMENT, AIR AMBULANCE AND FIREFIGHTING OPERATIONS MUST RECEIVE APPROVAL PRIOR TO ENTERING THIS AIRSPACE
- REGULARLY SCHEDULED COMMERCIAL PASSENGER AND ALL-CARGO CARRIERS OPERATING UNDER TSA-APPROVED STANDARD SECURITY PROGRAMS AND ARE ARRIVING INTO AND/OR DEPARTING FROM 14 CFR PART 139 AIRPORTS.

TFR Outer Ring

- > 10 30 NM Radius SFC to 17,999
- All aircraft operating within the outer ring(s) are limited to aircraft arriving or departing local airfields
- Workload permitting, ATC may authorize transit operations.
- Aircraft may not loiter.
- All aircraft must be on an active IFR or a FILED VFR flight plan with a discrete code assigned by an ATC facility. Aircraft must be squawking the discrete code prior to departure and at all times while in the TFR and must remain in two-way radio communications with ATC.

TFR PROHIBITIONS

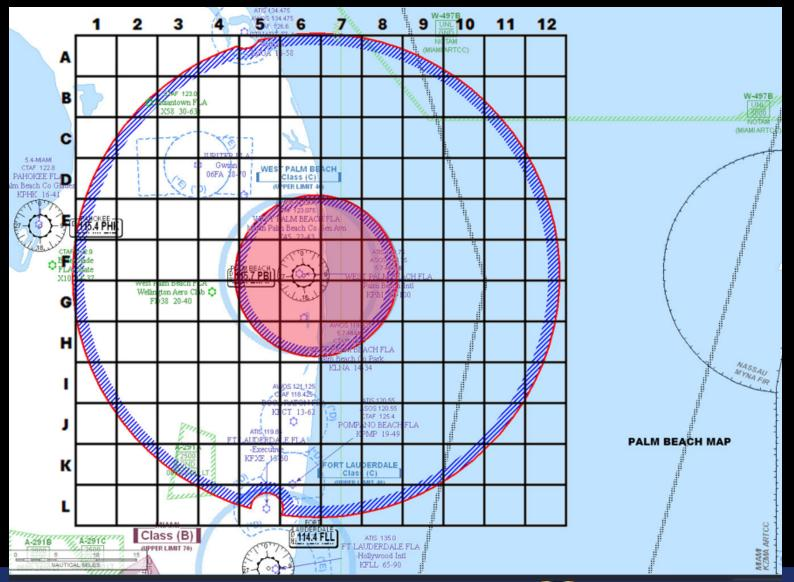
THE FOLLOWING OPERATIONS ARE **NOT AUTHORIZED** WITHIN THIS TFR:

- ❖ FLIGHT TRAINING; PRACTICE INSTRUMENT APPROACHES
- ❖ AEROBATIC FLIGHT; GLIDER OPERATIONS
- ❖ PARACHUTE OPERATIONS; ULTRALIGHT; HANG GLIDING
- **❖** BALLOON OPERATIONS
- **❖** SIGHTSEEING OPERATIONS
- **❖** MAINTENANCE TEST FLIGHTS
- ❖ RADIO CONTROLLED MODEL AIRCRAFT OPERATIONS or MODEL ROCKETRY
- **❖** UNMANNED AIRCRAFT SYSTEMS (UAS)
- * *BANNER TOWING OPERATIONS
- **AGRICULTURE/CROP DUSTING; ANIMAL POPULATION CONTROL FLIGHT
- **❖** *UTILITY AND PIPELINE SURVEY OPERATIONS
 - *Case by Case Basis
 - *TFR Local Flight Request
 - *Operational Transponder Required



PBI TFR LOCAL FLIGH	IT REQUE	ST
Date		
Time of Flight		
Company Name & Purpose of Flight		
Pilot Name		
Pilot Phone Number (to immediately terminate flight if rec	Juired by USSS)	
Call Sign		
Departure Airport or Location		
Route of Flight / Destination		
Flight Plan filed with FSS	Yes	No
Radio	Yes	No
Transponder Equipped (Including Agriculture Aircraft)	Yes	No
Grid Map with Route Provided in this Request	Yes	No
Person Making Request- Contact Information	Phone:	
	Email:	
SUBMIT REQUESTS 24 HOUR	S IN ADVANC	<u>E</u>
♦ Monday - Friday from 7:00 – 3:00 in advance via email 9-AJO-PBI-ATCT-STAFF@faa.gov	l to all of the fo	llowing email addre
ASD-palm_beach_tfr@secretservice.gov		
Other requests should be made by:	F	(564)
Fax this worksheet & Grid Map, then call the TRACON Watch Supervisor	Fax 275-1498	(561) Phone
·	(561) 275-14	
COORDINATION:	(561) 275-14	
	(561) 275-14	Date
COORDINATION:	(561) 275-14	

PBI GRID MAP



How Do I Fly in the outer ring?

- Constantly Check NOTAMS for any Updates
- > File VFR or IFR flight Plan
- Obtain a Mode Three code and Frequency from ATC
 - Contact PBI TRACON 561-684-9047 or 561-275-1430 (backup)
 - > F45 may use the remote frequency 120.825
- Squawk code prior to departure
- Establish Communication with ATC ASAP
- Do not head toward the 10 mile inner core
- > Straight, Level, and Predictable

How Do I Fly Into The TFR

- Remain outside the 30 NM TFR ring until established on assign code, communication with ATC, and radar contact (flight following)
- ➤ When radar service is terminated, do not squawk VFR in the TFR. Should hear "Remain on present code (squawk), radar service terminated, frequency change approved.
- Remember even on the ground, do not squawk VFR

PBI FREQUENCIES: North--128.3 / South--125.2

TFR Gateway Procedures

- ❖ Inbound gateway screening HPN, TEB, IAD, MCO, and FLL
- Outbound; 4 gateway locations at West Palm Beach, FL (PBI) for aircraft departures (Atlantic, Jet, Net Jets, Signature).
- ❖ TSA screening will be available between *0800-1700* local.
- Aircraft operators must register with TSA for gateway screening no less than 24 hours prior to their scheduled departure time. Reservations for screening may be made by calling TSA at 561-227-5020, 407-561-6681 or 407-563-6684

 On departure from a gateway airport to PBI aircraft must maintain radio contact with ATC and continuously squawk an ATC assigned discrete code. Intermediate stops while enroute are not authorized unless an emergency exists.
- Once processed by TSA; TSA will broadcast aircraft identification, and intentions over DEN to advise ATC that you are authorized to taxi for departure.

TFR PBI Airport Restrictions

- **Expect Ramp Freeze 7 minutes prior to VIP arrival.**
- Runway sweep will be completed prior to VIP arrival. After the sweep is complete, no aircraft can utilize that (or any intersecting runway).
- Once the VIP leaves the airport property, the ramp freeze will terminate and the airport will resume normal operations (a cordon area will be around AF1) and will remain sterile.

 Note: If a pre-TSA screened aircraft is holding and reaches minimum fuel or divert fuel, notify ATC. We may be able to let you land on a case-by-case basis, subject to USSS approval.
- A ramp freeze will commence a few minutes prior to the VIP entering the airport property.
- Runway sweep will be completed prior to VIP departure. After the sweep is complete, no aircraft can utilize that (or any intersecting runway).
- Once VIP departures, PBI airport returns to normal operations.

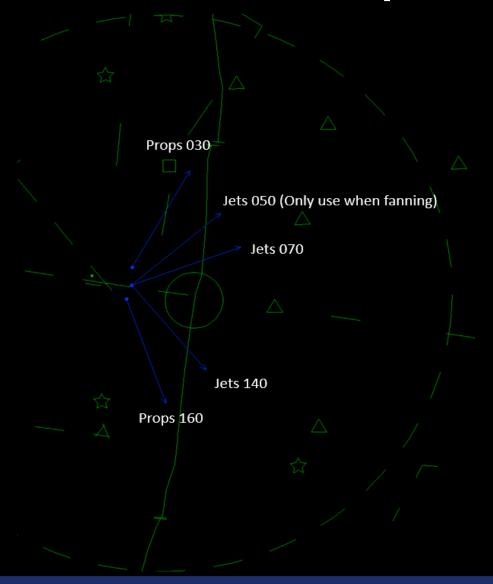
INTERCEPTED

What do I do?



- Remain Calm
- Establish contact on 121.5, Fighter/Helicopter/ATC
- Follow Instructions

TFR Departure / Arrivals



West Arrivals - Expect Rwy 32 (when VIP is at residence).

East Departures - Expect to depart on a heading NE or SE bound and expect to resume your assigned SID.

















QUESTIONS?

