Monthly & YTD AirBNB Data

March 2019

Entire Place	A.D.R.				OCCUPANCY				RevPAR			
	Current	% Chg	YTD	% Chg	Current	% Chg	YTD	% Chg	Current	% Chg	YTD	% Chg
JANUARY	148.03	3.7%	148.03	3.7%	48.5%	-24.2%	48.5%	-24.2%	71.81	-21.4%	71.81	-21.4%
FEBRUARY	145.41	-2.0%	146.75	1.0%	53.9%	-4.9%	51.0%	-15.5%	78.39	-6.8%	74.85	-14.7%
MAR	202.06	33.8%	170.55	15.4%	66.0%	-1.9%	56.5%	-10.5%	133.44	31.3%	96.43	3.3%
APRIL												
MAY												
JUNE												
JULY												
AUGUST												
SEPTEMBER												
OCTOBER												
NOVEMBER												
DECEMBER												

Hotel	A.D.R.				OCCUPANCY				RevPAR			
Comparable	Current	% Chg	YTD	% Chg	Current	% Chg	YTD	% Chg	Current	% Chg	YTD	% Chg
JANUARY	83.69	-6.1%	83.69	-6.1%	60.7%	-4.8%	60.7%	-4.8%	50.81	-10.6%	50.81	-10.6%
FEBRUARY	82.08	-6.9%	82.79	-6.6%	70.8%	26.5%	66.0%	10.0%	58.14	17.8%	54.62	2.7%
MAR	89.48	11.0%	85.22	0.0%	71.7%	3.4%	67.9%	6.7%	64.13	14.9%	57.90	6.8%
APRIL												
MAY												
JUNE												
JULY												
AUGUST												
SEPTEMBER												
OCTOBER												
NOVEMBER												
DECEMBER												

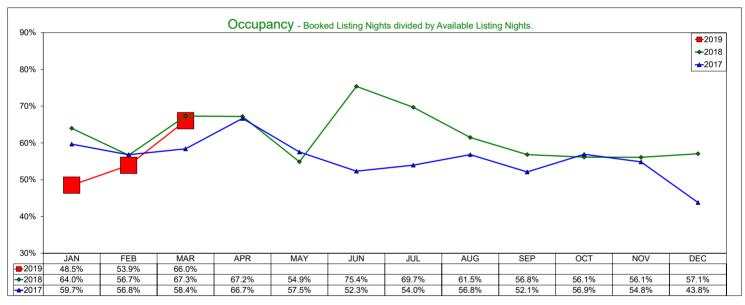
Note: The "Change %" column refers to the change from the prior year's figure.

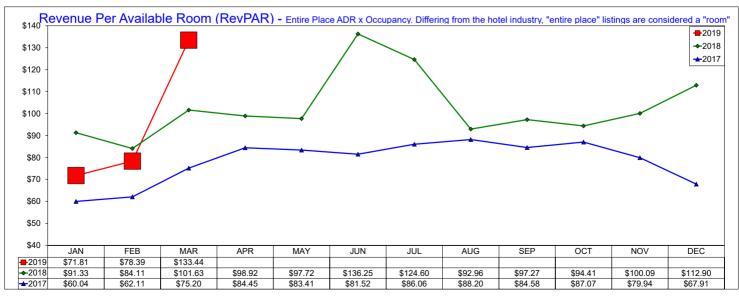
AirBNB - Entire Place

March 2019

Entire Place (one or more bedroom) Rentals - Excludes Shared Rooms & Private Rooms



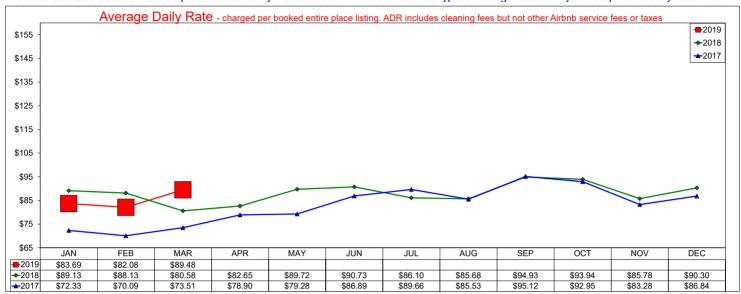


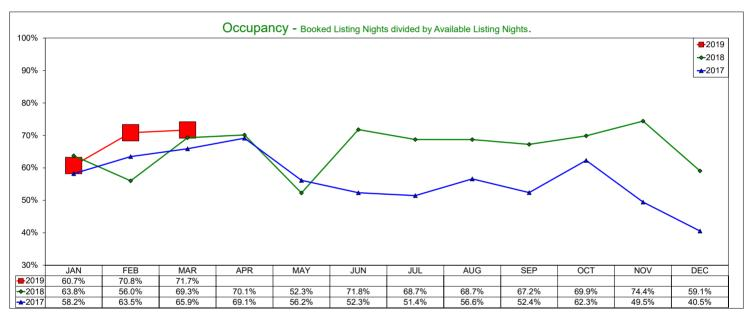


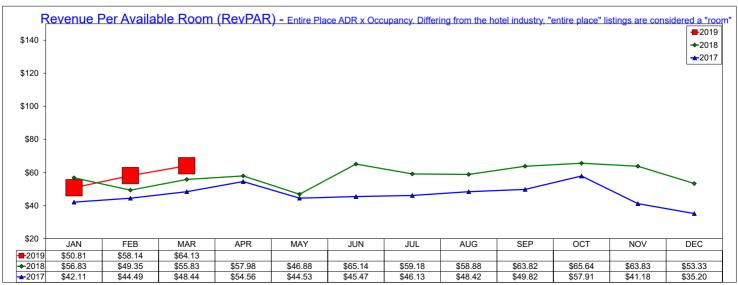
AirBNB - Hotel Comparable Subset

March 2019

Studio and one bedroom entire place rentals only. AirDNA believes these are the type of listings most likely to compete directly with hotels





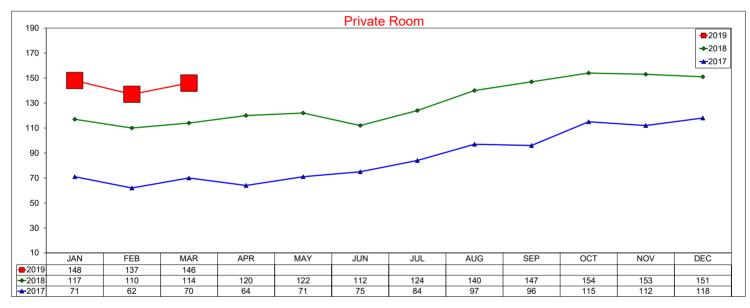


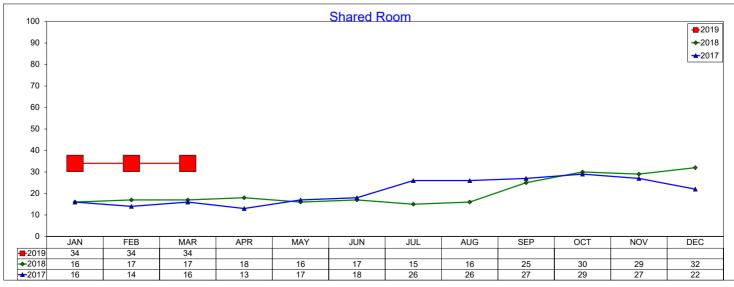
AirBNB - Total Available Listings

March 2019

The count of Airbnb listings that were advertised for rent during the month or had a booked day in the month





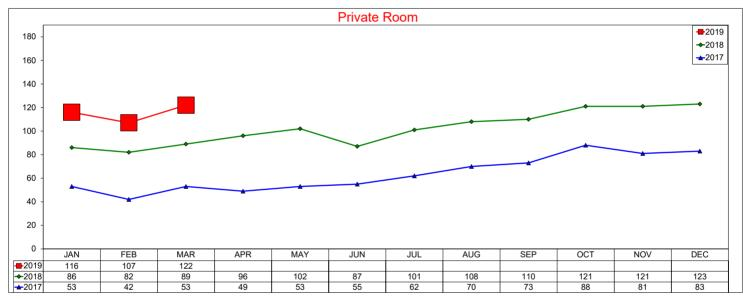


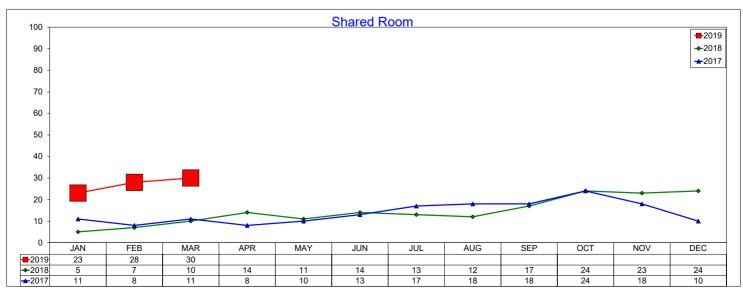
AirBNB - Booked Listings

March 2019

The count of Airbnb listings that had at least one booked day in the month



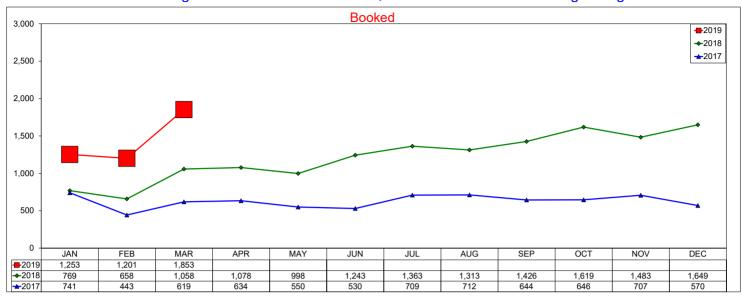




AirBNB - Listing Nights

March 2019

The sum of all listings that were available for rent, and had at least one booking during the month







AirBNB - Room Nights - Entire Place

March 2019

Listing Nights multiplied by the number of bedrooms in each listing







AirBNB - Room Nights - Hotel Comparable Subset

March 2019

Same as Listing Nights, due to the 1:1 relationship for hotel comparable rooms being 1-bedroom or studio

