Monthly & YTD AirBNB Data

February 2021

Entire Place	A.D.R.				OCCUPANCY				RevPAR			
	Current	% Chg	YTD	% Chg	Current	% Chg	YTD	% Chg	Current	% Chg	YTD	% Chg
JANUARY	152.13	-10.6%	152.13	-10.6%	46.4%	-21.8%	46.4%	-21.8%	70.64	-30.1%	70.64	-30.1%
FEBRUARY	178.14	-1.5%	163.01	-7.4%	52.8%	-26.4%	48.9%	-25.3%	94.11	-27.5%	79.73	-30.8%
MAR												
APRIL												
MAY												
JUNE												
JULY												
AUGUST												
SEPTEMBER												
OCTOBER												
NOVEMBER												
DECEMBER												

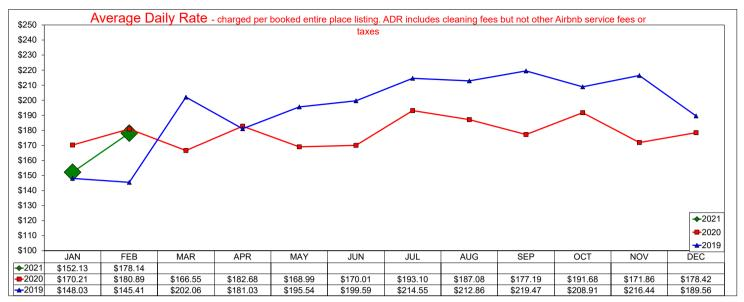
Hotel	A.D.R.				OCCUPANCY				RevPAR			
Comparable	Current	% Chg	YTD	% Chg	Current	% Chg	YTD	% Chg	Current	% Chg	YTD	% Chg
JANUARY	81.51	-17.1%	81.51	-17.1%	46.2%	-22.8%	46.2%	-22.8%	37.63	-36.0%	37.63	-36.0%
FEBRUARY	97.10	-9.3%	88.25	-14.4%	54.9%	-25.9%	49.6%	-25.9%	53.26	-32.8%	43.73	-36.5%
MAR												
APRIL												
MAY												
JUNE												
JULY												
AUGUST												
SEPTEMBER												
OCTOBER												
NOVEMBER												
DECEMBER												

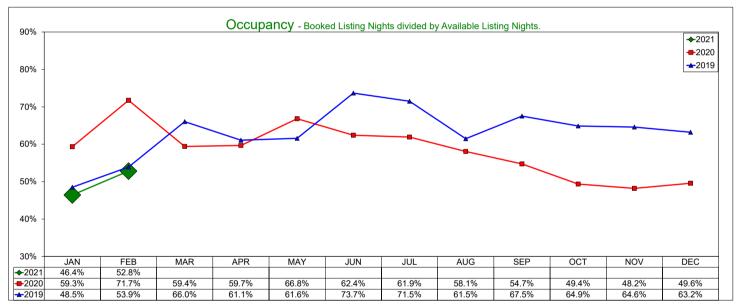
Note: The "Change %" column refers to the change from the prior year's figure.

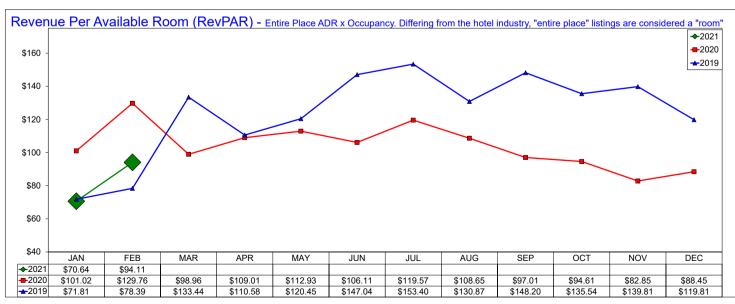
AirBNB - Entire Place

February 2021

Entire Place (one or more bedroom) Rentals - Excludes Shared Rooms & Private Rooms



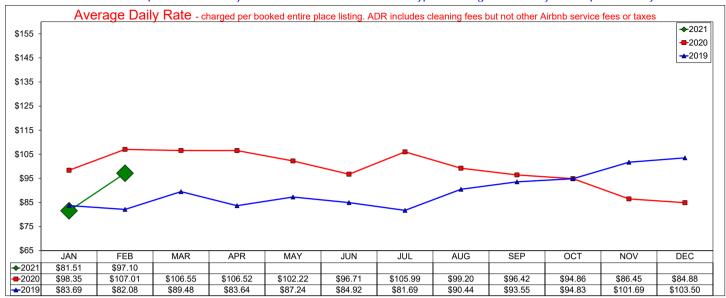


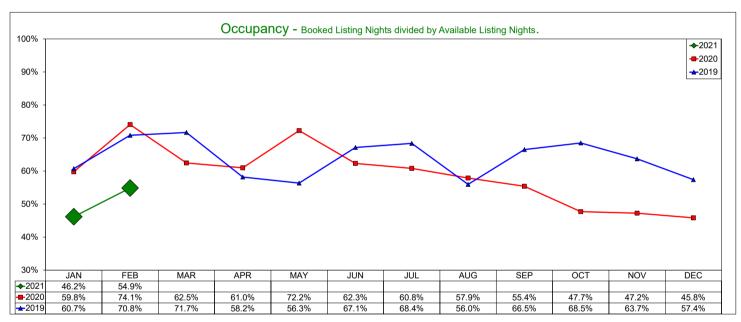


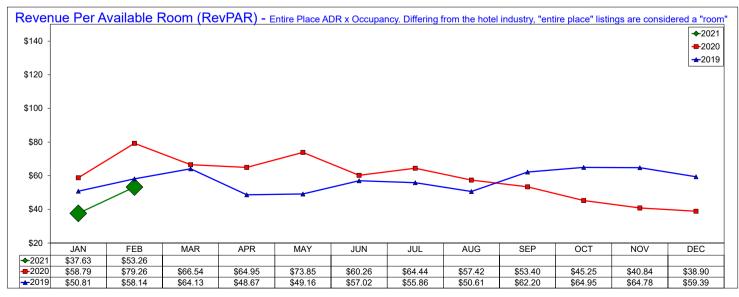
AirBNB - Hotel Comparable Subset

February 2021

Studio and one bedroom entire place rentals only. AirDNA believes these are the type of listings most likely to compete directly with hotels



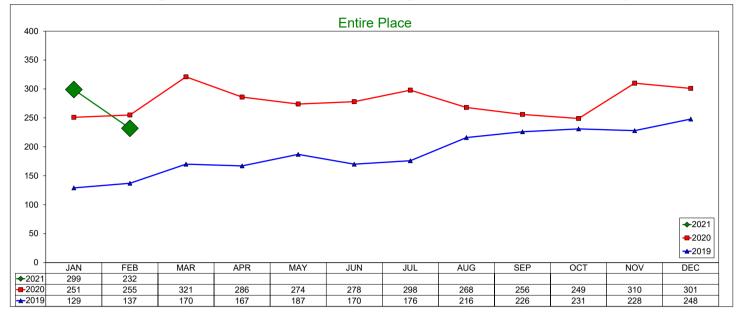


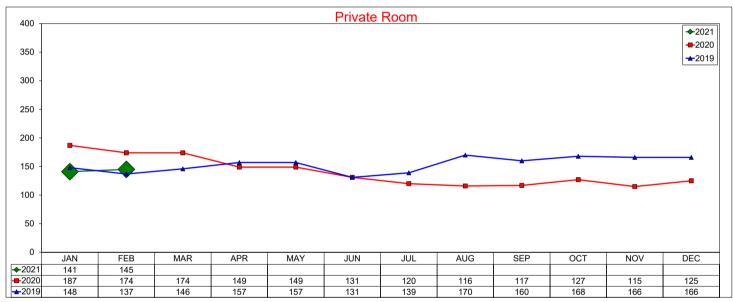


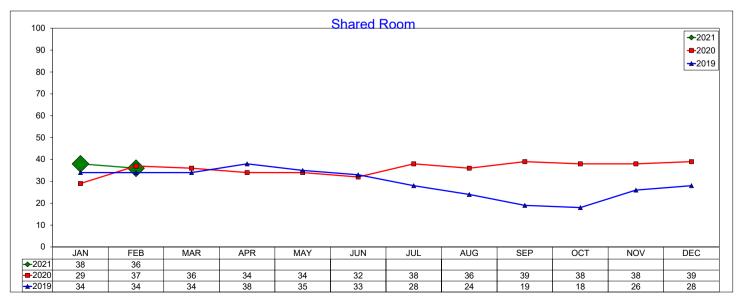
AirBNB - Total Available Listings

February 2021

The count of Airbnb listings that were advertised for rent during the month or had a booked day in the month





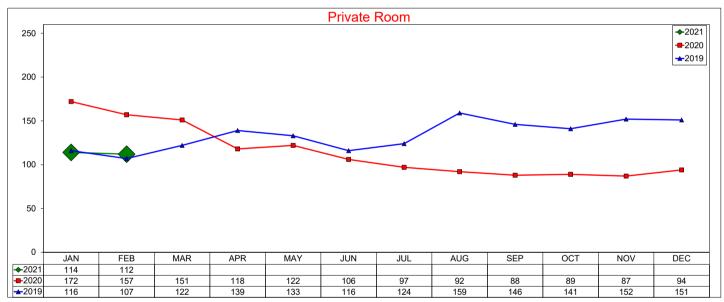


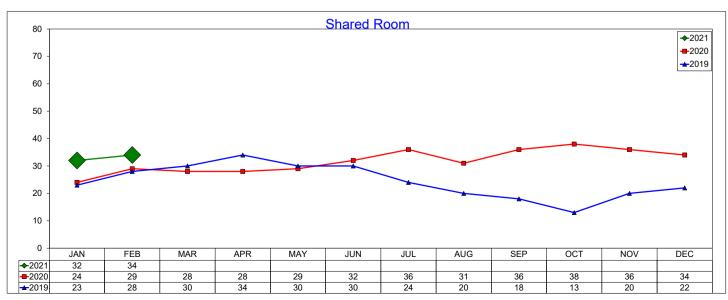
AirBNB - Booked Listings

February 2021

The count of Airbnb listings that had at least one booked day in the month



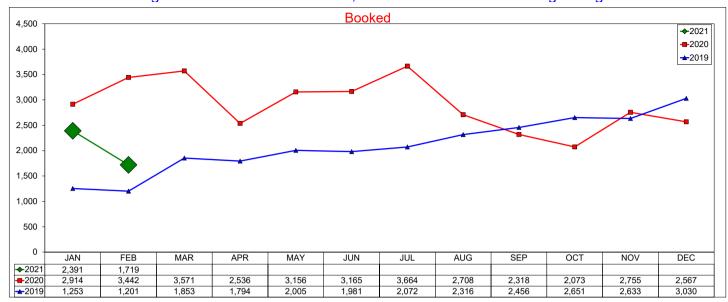


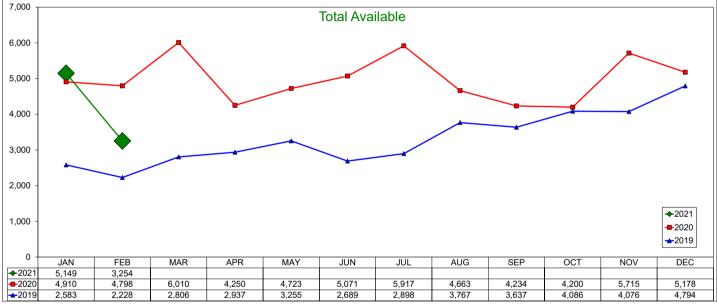


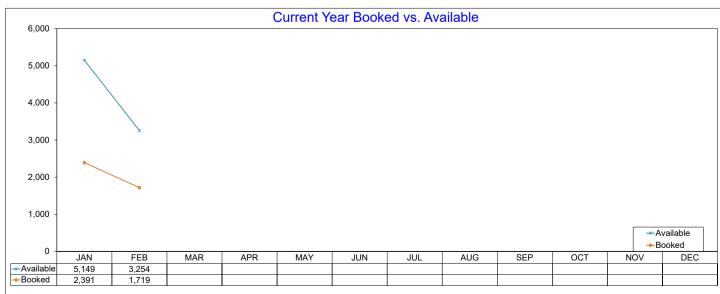
AirBNB - Listing Nights

February 2021

The sum of all listings that were available for rent, and had at least one booking during the month



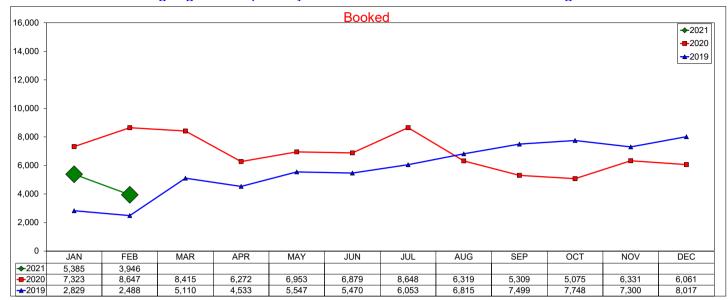


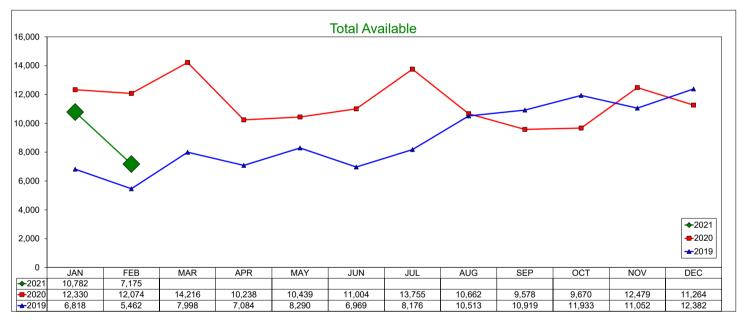


AirBNB - Room Nights - Entire Place

February 2021

Listing Nights multiplied by the number of bedrooms in each listing







AirBNB - Room Nights - Hotel Comparable Subset February 2021

Same as Listing Nights, due to the 1:1 relationship for hotel comparable rooms being 1-bedroom or studio

